

SAGE OAK

CHARTER SCHOOLS

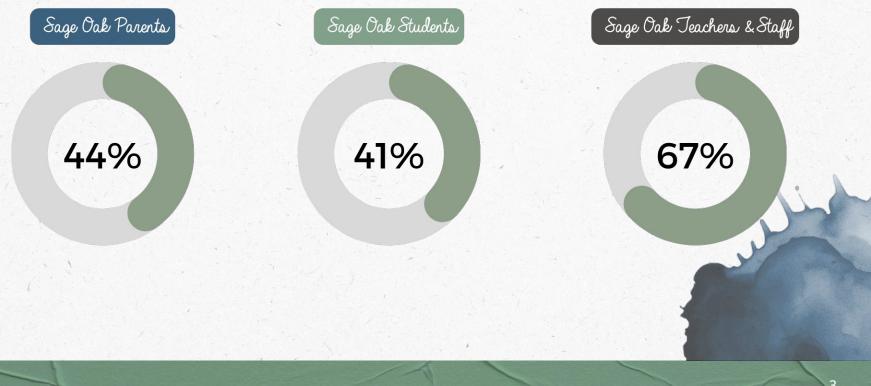


Local Control Accountability Plan MID-YEAR REPORT 2024-2025

What is the Local Control Accountability Plan?

- Goal Setting
- Action Planning
- 3-Year Cycle
- Annual Updates
- Educational Partner Feedback

LCAP Survey Participation Rates





Improving Academic Performance and College and Career Readiness



Integration of Career, Community, and Life Skills



Refinement of Multi-Tiered System of Support



Enhancement of Math Proficiency for Students with Disabilities



Development of Unified Articulation Process

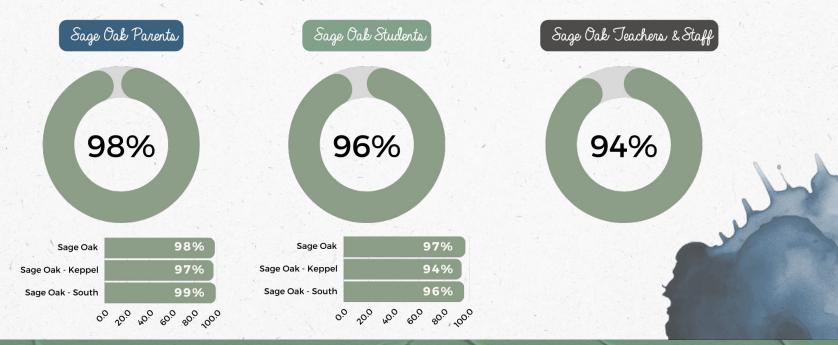


Enhancing English Learner Proficiency and Reclassification

Goal 1: Action 2: Refinement of Multi-Tiered system of Support



Survey Question: Do you believe the curriculum and resources provide a robust, challenging, and well-rounded educational experience across core subjects for your student?



Goal 1 - Student outcomes: Academic Achievement and College and Career readiness

Completed Actions

V	Integration	of college/career field trips
	U	0

- ✓ Computer Science CTE Pathways
- Full AVID 9 elective implementation and addition of AVID certification
- Hire additional Math and English Language Arts intervention teachers
- Expansion of our Middle School program
- Add coordinator to support our advanced and gifted students
- Increase synchronous classes that align with CTE Pathways 79 ->145

Ongoing Actions

Professional development: focusing on writing instruction, math intervention practices, and English Learner support

Focus on key academic standards

Data-driven mindset among students and staff

Evaluating math curriculum choices, ensuring rigor

Developing a comprehensive plan supporting students transitioning through each grade band

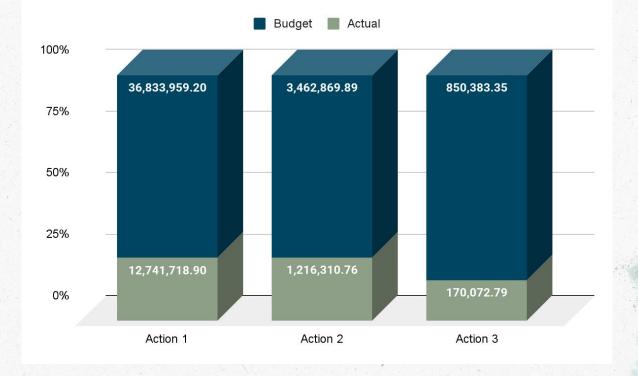
Focus on special programs and supporting all student groups including LTELs (*new)

Goal 1: Action 5 Update

Added Metrics:


- Progress Toward English Proficiency: Increase in the percentage of LTELs making progress toward English proficiency, as measured by the English Language Proficiency Assessments for California (ELPAC) ELPI levels.
- Increased number of professional development opportunities supporting ELD and LTEL instruction.

Goal 1 Fiscal Sage Oak



TOTALS \$14,128,102.40 \$41,147,212.40

What's next for this goal?





Goal 2

Establish an

environment that

fosters connectedness

with students,

parents, and staff.



Enhancing Community Connection Opportunities

Development of Professional Growth Pathways



Enhancement of Professional Development for Live Instruction



Development of Social and Emotional Support Systems

Goal 2: Action 1: Enhancing Community Connection Opportunities

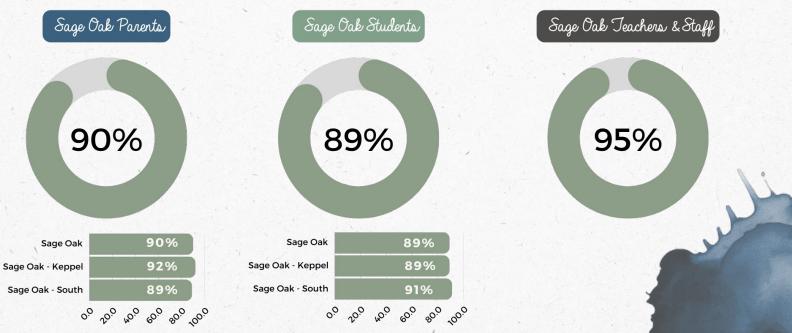
Survey Question: To what extent do you feel Sage Oak effectively provides opportunities for involvement and input? Can you share a situation where you felt your voice or opinion was considered?





Goal 2: Action 1: Enhancing Community Connection Opportunities

Survey Question: Do you feel connected to the school's mission of empowering students to lead purposeful and productive lives to embrace their unique potential?





Goal 2: Action 1: Enhancing Community Connection Opportunities

Survey Question: How well do you feel that this school prioritizes safety, value, and respect? Can you provide an example of feeling safe, valued, or respected at Sage Oak?



Goal 2: Action 4: Development of Social and Emotional Support Systems



Survey Question: Are you informed about the social/emotional and mental health support resources the school offers for students, and do you believe there is adequate availability of staff for students to speak with when they need support?



Goal 2 - Engagement: Fostering a supportive and engaging learning environment

Completed Actions

- Increased number of synchronous groups and classes with counselors
- Maintaining 100% of credentialed teachers
- Develop work anniversary program

Ongoing Actions

Professional development opportunities for live instruction

Maintaining excellence school attendance rates

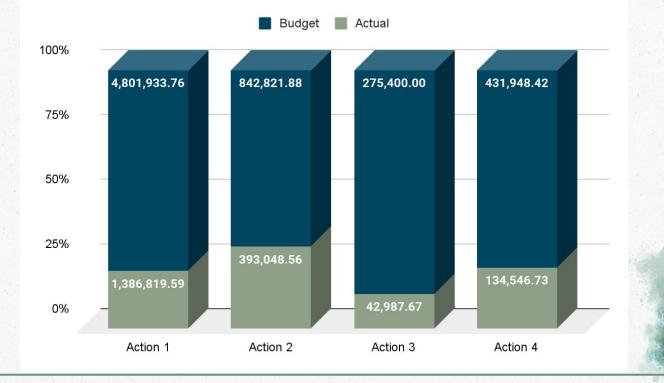
Leadership Pathway Academy and retention rates of participating staff

Maintaining low suspension rates, expulsion rates

Increase student retention rate

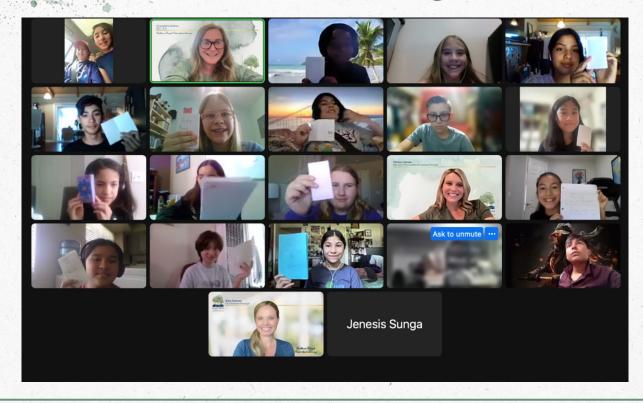
Continue to prioritize authorizer relationships

Goal 2 Fiscal - Sage Oak



TOTALS \$1,957,402.55 \$6,352,104.06

What's next for this goal?



Goal 3 Leveraging Technology and AI for Educational Enhancement



Technology Optimization for Enhanced Operations



Al-Driven Personalized Learning Implementation

Goal 3 - Leveraging Technology and AI for Educational Enhancement

Completed Actions

V

Total staff to student ratio

Design of various data integration tools

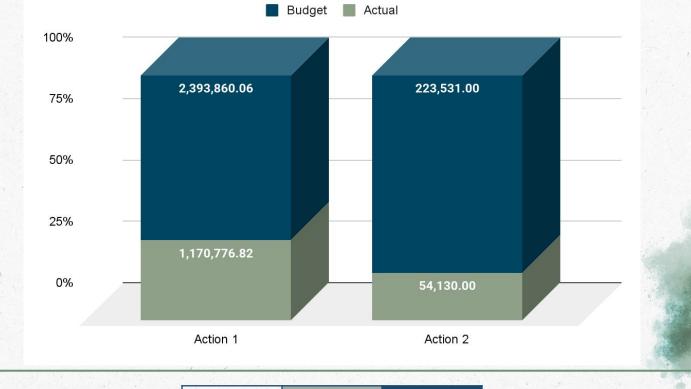
 Expand the capabilities of the SageOak AI portal and custom chatbots

Ongoing Actions

Developing confidence in using AI tools to improve learning outcomes

Developing technological solutions to work efficiency

Goal 3 Fiscal - Sage Oak



TOTALS \$1,224,906.82 \$2,617,391.06

What's next for this goal?



