

Attendance Strategy

2023 - 2024 School Year



Academv

Vision

Strengthen family partnerships in support of all of our students attending school on a consistent basis. Provide a comprehensive blueprint to include a community call to action as we tackle this pressing need for increased attendance across the network.

We all own our students' success.



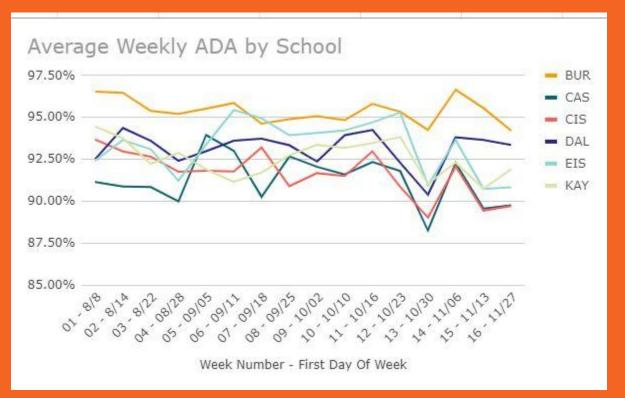
We Made Our Goal Visible 94% Monthly ADA at Every CNCA School Site



ADA By Week August 8 - November 27

Week # - Week of	BUR	CAS	CIS	DAL	EIS	KAY	Grand Total
01 - 8/8	96.54%	91.15%	93.68%	92.51%	92.43%	94.46%	93.46%
02 - 8/14	96.47%	90.88%	92.97%	94.38%	93.65%	93.77%	93.68%
03 - 8/22	95.38%	90.85%	92.66%	93.61%	93.10%	92.24%	92.97%
04 - 08/28	95.21%	90.00%	91.76%	92.41%	91.23%	92.88%	92.25%
05 - 09/05	95.52%	93.94%	91.82%	92.99%	93.38%	91.90%	93.26%
06 - 09/11	95.86%	93.00%	91.77%	93.61%	95.45%	91.15%	93.47%
07 - 09/18	94.63%	90.26%	93.22%	93.73%	94.95%	91.71%	93.08%
08 - 09/25	94.89%	92.68%	90.90%	93.34%	93.94%	92.74%	93.08%
09 - 10/02	95.08%	92.05%	91.68%	92.37%	94.08%	93.36%	93.10%
10 - 10/10	94.84%	91.60%	91.50%	93.94%	94.22%	93.17%	93.21%
11 - 10/16	95.81%	92.34%	92.98%	94.25%	94.71%	93.47%	93.93%
12 - 10/23	95.34%	91.80%	90.86%	92.29%	95.29%	93.83%	93.24%
13 - 10/30	94.25%	88.26%	89.02%	90.39%	90.94%	91.03%	90.65%
14 - 11/06	96.65%	92.27%	92.08%	93.81%	93.66%	92.31%	93.46%
15 - 11/13	95.56%	89.56%	89.44%	93.66%	90.72%	90.74%	91.62%
16 - 11/27	94.21%	89.76%	89.72%	93.36%	90.83%	91.91%	91.63%
Grand Total	95.36%	91.21%	91.61%	93.19%	93.20%	92.47%	92.84%

ADA By Week August 8 - November 27



Camino Nuevo Charter Academy



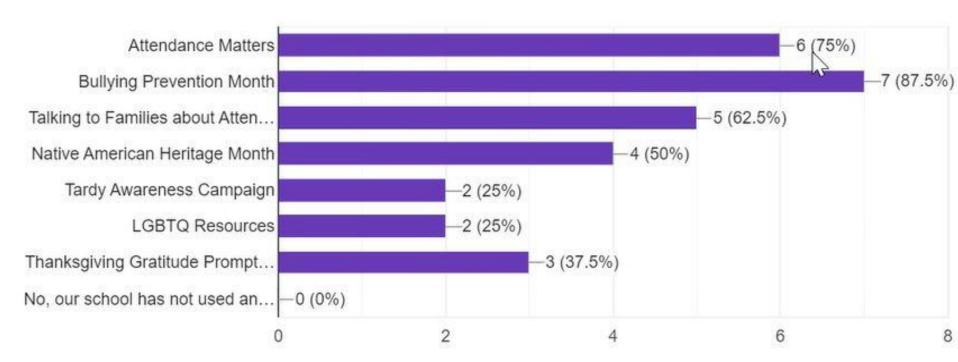
ADA By Month August - December (12/5)

Num. Month	BUR	CAS	CIS	DAL	EIS	KAY	Grand Total
01-Aug	95.98%	90.86%	93.11%	93.25%	92.81%	93.42%	93.24%
02-Sep	95.17%	92.16%	91.65%	93.43%	94.20%	91.87%	93.08%
03-Oct	95.13%	91.56%	91.58%	92.81%	93.91%	93.01%	93.00%
04-Nov	95.39%	90.08%	90.16%	93.37%	91.86%	91.72%	92.10%
05-Dec	92.55%	89.50%	89.18%	91.24%	88.45%	90.58%	90.25%
Grand Total	95.36%	91.21%	91.61%	93.19%	93.20%	92.47%	92.84%



Has your school used any resources from the following campaigns? (mark all that apply)

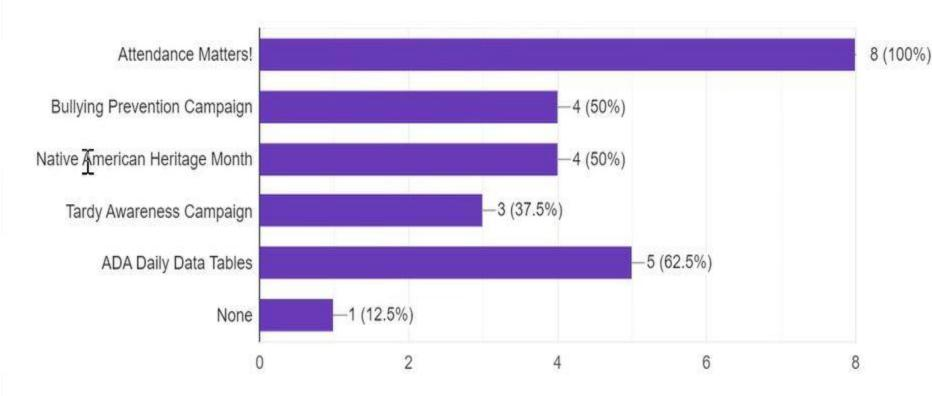
8 responses



2. Which slide decks have you shared with your *families* during Cafecitos or workshops? (mark all the apply)

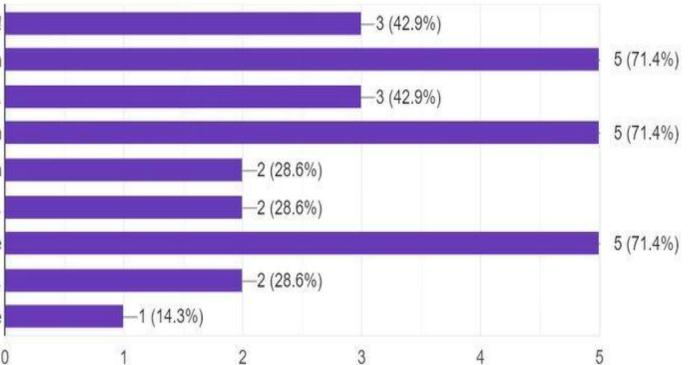
8 responses





Which slide decks or other resources have you shared with your *teachers*?
7 responses

Attendance Matters! Bullying Prevention Month It's Survey Time! Student surve... Native American Heritage Month Tardy Awareness Campaign Other resources available in th... ADA Daily Data Table Thanksgiving Gratitude Prompt... None







Questions or Comments