Oakland Military Institute College Preparatory Academy Meeting of the Governing Board 2023-24 Unaudited Actuals August 08, 2024

Presented by Jacque Eischens schoolAbility CFO Support Services





Unaudited Actuals Summary

BUDGET	2023-24
Enrollment	518
Average Daily Attendance	466
Beginning Fund Balance	12,077,861
Revenue	10,700,419
Expenditure	10,559,953
Ending Fund Balance	12,218,327
Excess (Deficiency) of revenues over	
expenses	140,466

Components of Ending Fund Balance	
Other Assignments	8,418,300
Reserve Balance	3,800,026

CASH	2023-24
Beginning Cash	4,768,840
Revenue	9,272,149
Expense	10,764,509
Ending Cash	3,276,480
Excess (Deficiency) of revenues over expenses	(1,492,360)

Equity Statement 06/30/2024

Fund balance = Equity

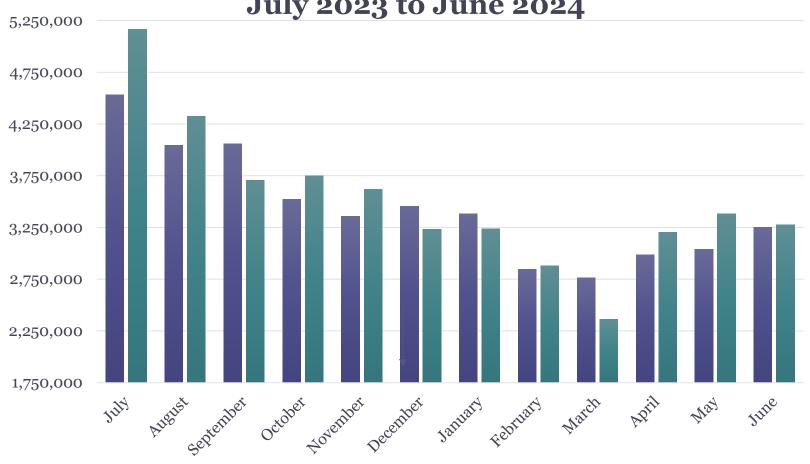
Equity = value if all assets are sold and all debts paid off

ASSETS	14,710,632
Cash	3,171,041
Accounts Receivable	1,831,103
Prepaid Expenses	136,036
Capital Assets	9,572,452

LIABILITIES	2,497,250
Accounts Payable	214,362
Due to Grantors	571,391
Unearned Revenue	557,346
Loan Payable	1,154,151

EQUITY	12,213,382
--------	------------

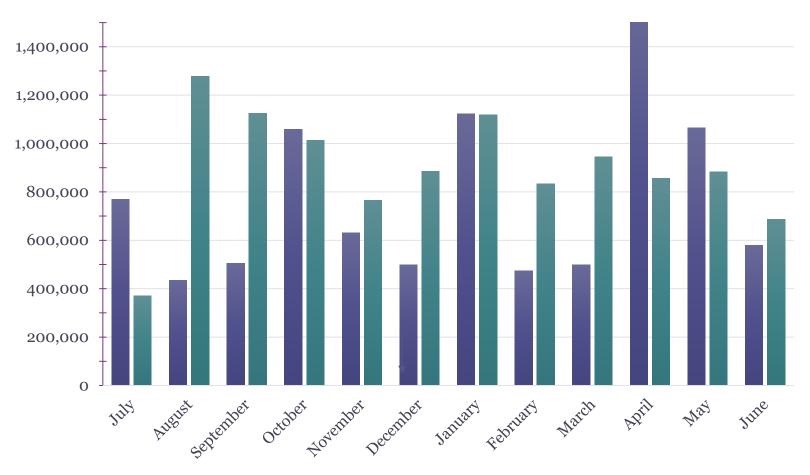




■ Projected ■ Actual



FY 2023-24 Revenue vs Expense



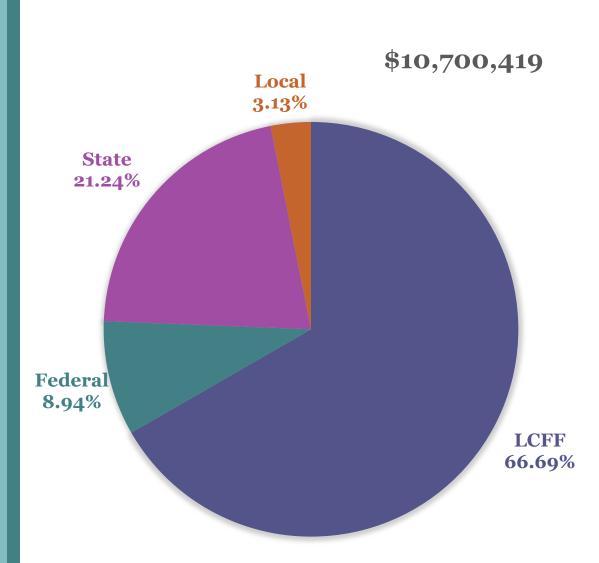


2023-24 Revenues, by Major Source

The Local Control Funding Formula (LCFF) comprised 66.69% of 2023-24 revenue. The LCFF is OMI's primary source of unrestricted revenue.

State and Federal revenue sources include \$1,673,450 (15.6%) in one-time restricted funds. All one-time federal funds are spent in 2023-24.

\$652,716 in state and local restricted funds are deferred to 2024-25.



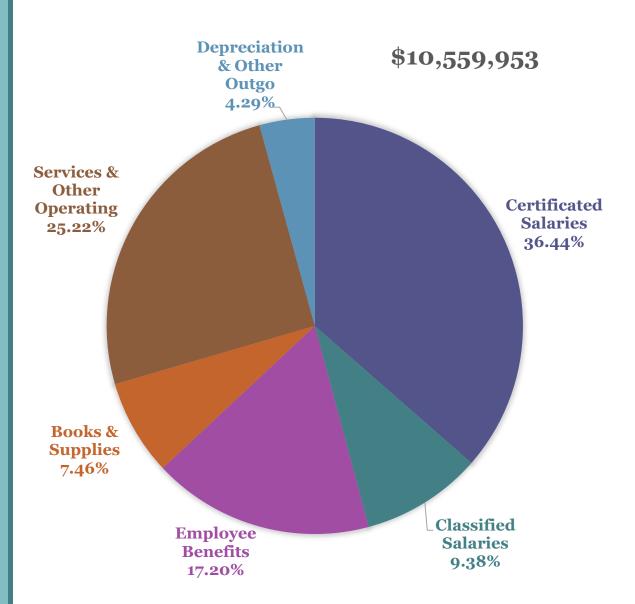
Revenue

	Unaudited Actuals
State and Federal Revenue	
LCFF Sources	7,135,694
Federal Sources	956,781
Other State Revenues	2,273,103
Total State and Federal	10,365,578
Other Local Revenue Sources	
Superintendent/Commandant Fund	31,032
Prior Year Property Tax Refunds	51,959
Measure G1 Part 1	31,320
Measure G1 Part 2	99,628
National Guard Deferred Revenue	30,997
Other Local – clean up of prior years duplicate payments; various other	89,905
Total Other Local Revenue Sources	334,841

Total Revenue 10,700,419

2023-24 Expenditures, by Major Category

Staffing costs remain the greatest expenditure in the school's budget. Salary and benefit expenditures for certificated and classified staff totaled \$6.66 million, or 63%, of total expenditures in 2023-24.



Expense Highlights

\$89,410 Student and Staff Technology Refresh

\$380,153 - Temporary Academic Support Staff

\$71,047 – Curriculum

\$102,457 – Educational Software

\$75,214 – Athletics and Student Activities/Field Trips

\$225,000 – After School Program

Expense Highlights

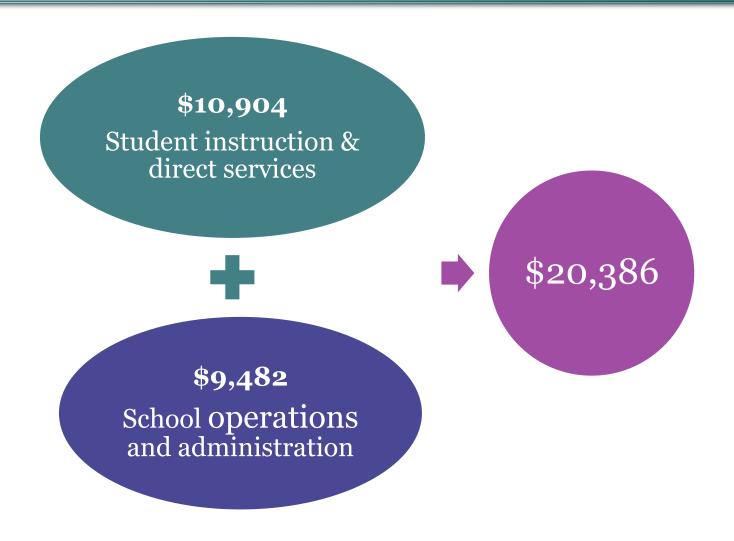
\$110,843 - Technology Infrastructure Upgrade

\$168,144 - Professional Development

~\$275,000 - 5% Salary Increase

\$90,558 - Security System Upgrade

Expenditure per Student (based on 518 CBEDS enrollment)



Summary

Oakland Military Institute, College Preparatory Academy ends the fiscal year with a small excess of revenue over expenditures. This increases the fund balance \$140,466.

OMI was awarded over \$1.17 million in additional one-time funds to be spent beginning with the 2024-25 fiscal year. These funds assist the school in retaining current services and providing new services to benefit students. The 2024-25 adopted budget does not reflect these changes to the budget. EdTec will incorporate the changes into a revised budget to be brought to the Board.