Youth Policy Institute Charter Schools (YPICS)

Board Meeting

Date and Time

Monday September 26, 2016 at 6:00 PM PDT

Location

Bert Corona Charter School - 9400 Remick Avenue, Pacoima CA 91331; Board Memb er calling in from 4000 S. Main Street, Los Angeles, CA 90037; Conference Call: (605) 562-3000, Access# 1004153

Meeting being held at Bert Corona Charter School - 9400 Remick Avenue, Pacoima CA 91331; Board Member calling in from 4000 S. Main Street, Los Angeles, CA 90037; Conference Call: (605) 562-3000, Access# 1004153

Agenda

	Purpose	Presenter	Time
I. Opening Items			6:00 PM
Opening Items			
A. Record Attendance and Guests		Yesenia Zubia	1 m
B. Call the Meeting to Order		Gene Straub	1 m
C. Flag Salute		Gene Straub	1 m
D. Additions/Corrections to Agenda		Gene Straub	2 m
E. Minutes of Previous Regular Meeting	Approve Minutes	Gene Straub	2 m

Minutes of August 22, 2016 Regular Meeting of the Board of Directors will be presented for Approval.

It is recommended that the Board approve the minutes from the previous meetings.

Approve minutes for Board Meeting on August 22, 2016

	Purpose	Presenter	Time
F. Minutes of Previous Special Meeting	Vote		
II. COMMUNICATIONS			6:07 PM
Academic Excellence			
A. Presentations from the Public	FYI	Gene Straub	5 m

Any persons present desiring to address the Board of Directors on any proper matter.

The YPI Charter Public Schools ("Charter Schools") welcome your participation at the Charter Schools' Board meetings. The purpose of a public meeting of the Board of Directors ("Board") is to conduct the affairs of the Charter Schools in public. Your participation assures us of continuing community interest in our Charter Schools. To assist you in the case of speaking/participating in our meetings, the following guidelines are provided:

Agenda Items: No individual presentation shall be more than five (5) minutes and total time for this purpose shall not exceed thirty (30) minutes per agenda item. *Non-Agenda Items:* No individual presentation shall be for more than three (3) minutes and total time shall not exceed fifteen (15) minutes.

When addressing the Board, speakers are requested to state their name and address from the podium and adhere to the time limits set forth.

Ordinarily, Board Members will not respond to presentations and no action can be taken. However, the board may give direction to staff following a presentation.

Any public records relating to an agenda item for an open session of the Board which are distributed to all of the Board members shall be available for public inspection at 1157 S. Berendo Street, Los Angeles, California 90006, 12513 Gain Street, Pacoima, CA 91331, 9400 Remick Avenue, Pacoima, California 91331 and 10660 White Oak Avenue, Granada Hills, CA 91344.

Americans with Disabilities

YPI Charter Schools, Inc. adheres to the Americans with Disabilities Act. Should you require special accommodations, or more information about accessibility, please contact us at least 48 hours in advance at 818-834-5805/213-413-9600, or info@coronacharter.org / info@romerocharter.org. All efforts will be made for reasonable accommodations.

B. Tresurer/ CFOs Report	FYI	Irina	5 m
		Castillo	
Irina Castillo, VP Finance, ExED - YPICS Treasu	irer and Chief	Financial Officer	

C. Director's Reports FYI 5 m

	Purpose	Presenter	Time
D. Executive Director's Report	FYI	Yvette King- Berg	5 m
III. ITEMS SCHEDULED FOR INFORMATION			6:27 PM
A. LAUSD Charter School Division Oversight Process	FYI	Yvette King- Berg	5 m
B. YPI CTEIG MOU	FYI	Ruben Duenas	5 m
C. YPICS Board Approved Meeting Calendar 2016 -2017	FYI	Yvette King- Berg	2 m
IV. CONSENT AGENDA ITEMS Audit			6:39 PM
A. Background All matters listed under the consent agenda are con and will be approved/ enacted by the Board in one in Unless specifically requested by a Board Member for from the agenda, there will be no discussion of thes them. The Executive Director recommends approval	motion in the or further disc e items prior	form listed be cussion or ren to the Board'	elow. noved s vote on
B. Recommendation to Approve 2016-2017 Homeless Education Policies for BCCS and MORCS	Vote	Yvette King- Berg	1 m
C. Recommendation to Approve 2016-2017 Final Staff Rosters for BCCS, BCCHS, and MORCS	Vote	Yvette King- Berg	1 m
It is recommended that the Board approve the Cons	sent Agenda.		
V. ITEMS SCHEDULED FOR ACTION			6:41 PM
A. Recommendation to Approve Slate of YPICS Board Officers for the 2016 - 2017 School Year	Vote	Yvette King- Berg	5 m
It is recommended that the Board approve all items	scheduled fo	or action.	
B. Recommendation to Receive June 30, 2016			
Unaudited Actual Reports for BCCS, BCCHS, and MORCS	Vote	Irina Castillo	5 m

It is recommended that the Board approve all items scheduled for action.

	Purpose	Presenter	Time
C. Recommendation to Approve Education Protection Act Spending Plan for 2016-2017 School Year	Vote	Irina Castillo	5 m
It is recommended that the Board approve all items	scheduled fo	or action.	
 D. Recommenations to Approve to Receive the \$513,000 CTEIG Award from the CDE 	FYI	Yvette King- Berg	5 m
It is recommended that the Board approve all items	scheduled fo	or action.	
VI. ANNOUNCEMENTS			7:01 PM
A. Rally in the Valley	FYI	Yvette King- Berg	1 m
B. Monsenor Oscar Romero Petition Renewal	FYI	Yvette King- Berg	5 m
LAUSD Final Board Vote scheduled for 09/20/16 at 6	6:00pm.		
VII. Closing Items			7:07 PM
A. Adjourn Meeting	Vote		

Coversheet

Minutes of Previous Regular Meeting

Section:I. Opening ItemsItem:E. Minutes of Previous Regular MeetingPurpose:Approve MinutesSubmitted by:Minutes for Board Meeting on August 22, 2016

Youth Policy Institute Charter Schools (YPICS)

Minutes

Board Meeting

Date and Time Monday August 22, 2016 at 2:00 PM

Location

Conference Call# (605) 562-3000, Access # 1004153 Locations: 1625 W. Olympic Blvd., Los Angeles, CA 90015 17112 Minnehaha St., Granada Hills, CA 91344 25024 Highspring Ave., Newhall, CA 91321 9400 Remick Ave., Pacoima, CA 91331 757 Westwood Place, Los Angeles, CA 90095 634 S. Spring St., Los Angeles, CA 90012 815 N. El Centro Ave., Los Angeles, CA 90038 501 S. Bixel St., Los Angeles, CA 90017

Instructions for Presentations to the Board by Parents and Citizens

The YPI Charter Public Schools ("Charter Schools") welcome your participation at the Charter Schools' Board meetings. The purpose of a public meeting of the Board of Directors ("Board") is to conduct the affairs of the Charter Schools in public. Your participation assures us of continuing community interest in our Charter Schools. To assist you in the case of speaking/participating in our meetings, the following guidelines are provided:

1. Agendas are available to all audience members at the door to the meeting.

2. "Request to Speak" forms are available to all audience members who wish to speak on any agenda items or under the general category of "Presentations from the Public". "Presentations from the Public" is set-aside for members of the audience to raise issues that are not specifically on the agenda. However, due to public meeting laws, the Board can only listen to your issue, not respond or take action. These presentations are limited to three (3) minutes and total time allotted to non-agenda items will not exceed fifteen (15) minutes. The Board may give direction to staff to respond to your concern or you may be offered the option of returning with a citizen-requested item.

3. You may also complete a "Request of Speak" form to address the Board on Agenda items. With regard to such agenda items, you may specify that agenda item on your "Request to Speak" form and you will be given an opportunity to speak for up to five (5) minutes when the Board discusses that item.

4. When addressing the Board, speakers are requested to state their name and address from the podium and adhere to the time limits set forth.

5. Any public records relating to an agenda item for an open session of the Board which are distributed to all, or a majority of all, of the Board members shall be available for public inspection at 1157 S. Berendo Street, Los Angeles, California 90006 or 9400 Remick Avenue, Pacoima, California 91331.

Americans with Disabilities

YPI Charter Schools, Inc. adheres to the Americans with Disabilities Act. Should you require special accommodations, or more information about accessibility, please contact us at least 48 hours in

advance at 818-834-5805/ 213-413-9600, or infor@coronacharter.org / info@romerocharter.org. All efforts will be made for reasonable accommodations

Trustees Present

C. Vaquerano (remote), G. Straub (remote), J. Lucente (remote), J. Williams (remote), M. Keipp (remote), S. Mendoza (remote)

Trustees Absent

A. Reza

Trustees who arrived after the meeting opened

J. Williams, S. Mendoza

Guests Present

I. Castillo (remote), R. Duenas (remote), Y. King-Berg (remote), Y. Zubia (remote)

I. Opening Items

A. Record Attendance and Guests

B. Call the Meeting to Order

G. Straub called a meeting of the board of trustees of Youth Policy Institute Charter Schools (YPICS) to order on Monday Aug 22, 2016 at 2:12 PM.

C. Approve Minutes from June 29, 2016

M. Keipp made a motion to approve minutes from the Board Meeting on 06-29-16 Board Meeting on 06-29-16.C. Vaguerano seconded the motion.

The board **VOTED** unanimously to approve the motion.

Roll Call

J. Lucente	Aye
S. Mendoza	Absent
M. Keipp	Aye
G. Straub	Aye
J. Williams	Absent
A. Reza	Absent
C. Vaquerano	Aye

II. Consent Agenda

A. Consent Agenda Items

S. Mendoza arrived.

III. Board Governance

A. 2016-2017 Board Calendar Proposed Dates

J. Lucente made a motion to approve the board calendar proposed dates. M. Keipp seconded the motion.

The board **VOTED** unanimously to approve the motion.

Roll Call

C. Vaquerano Aye M. Keipp Aye G. Straub Aye A. Reza Absent S. Mendoza Aye J. Lucente Aye

B. LAUSD Oversight Reports

We received last school years oversight reports. The only areas they felt are a concern is finance. The high school was automatically given a "2" in that category of finance as all new schools are given "2"'s.

J. Williams arrived.

IV. Finance

A. 15-16 YPICS Spring Con App

M. Keipp made a motion to approve the FY15-16 YPICS ConApps. J. Lucente seconded the motion.

The board **VOTED** unanimously to approve the motion.

Roll Call

- M. Keipp Aye A. Reza Absent C. Vaquerano Aye S. Mendoza Aye J. Lucente Aye J. Williams Aye
- G. Straub Aye

V. Facility

A. Facilities Update

- 1. CA After a year and five (5) months, the city has approved the new central YPICS office and we have the Certificate of Occupancy The keys will be available today for pick up.
- 2. BC The school is getting new AC units installed as part of the Energy Grant. The new door censors for the AC units are having some issues and we are communicating with our representative to ensure the issue is handled/
- 3. OR- There are no facilities updates. Tomorrow is the LAUSD meeting at which MORCS may be put on the consent calendar for the September meeting when the approval will take place.

VI. Executive Director

A. School Opening and Monsenor Oscar Romero Renewal Updates

The new school year is off to a great start. Monsenor Oscar Romero has it's LAUSD Oversight visit on Thursday, September 1, 2016.

VII. Closing Items

A. Adjourn Meeting

There being no further business to be transacted, and upon motion duly made, seconded and approved, the meeting was adjourned at 2:27 PM.

Respectfully Submitted, Y. Zubia

Coversheet

Tresurer/ CFOs Report

Section: Item: Purpose: Submitted by: Related Material: II. COMMUNICATIONS B. Tresurer/ CFOs Report FYI

YPI CS Grants Update.pdf

YPICS Financial Summary Gear Up (Year 2) As of September 26, 2016

	Budget	Actual	Variance
Personnel	55,322	57,369	(2,047)
Fringe Benefits	16,597	16,671	(74)
Travel	9,246	89,426	(80,180)
Equipment	-	-	-
Supplies	843,687	281,197	562,490
Consultants	2,471,861	2,362,512	109,349
Other Cost	486,500	78,749	407,751
Indirect Cost	-	-	-
Total	3,883,213	2,885,924	997,288
Rollover to Yr 3	997,288.46		

YPICS Financial Summary School Climate (YEAR 2) as of 092216

	Budget	Actual	Variance
Personnel	81,534	39,254	42,279
Fringe Benefits	10,600	11,059	(459)
Travel	24,025	20,067	3,958
Equipment	-	-	-
Supplies	231,258	61,858	169,400
Consultants	629,924	525,834	104,090
Other Cost	250,940	45,876	205,064
Indirect Cost	-	-	-
Total	1,228,280	703,949	524,331
Rollover to Yr 3	524,331.19		

YPICS Financial Summary PCSGP as of 06/30/16

	Planning Year		Implementation Year		
	Budget	Actual	Budget	Actual	Balance
1000-1999 - Certificated Salaries	81,651	66,509	27,772	1,001	41,913
2000-2999 - Classified Salaries	18,006	17,863	-	-	143
3000-3999 - Employee Benefits	-	-	5,832	-	5,832
4000-4999 - Books and Supplies	205,700	63,629	140,268	340,585	(58,246)
5000-5999 - Services and Operatir	69,643	15,540	26,128	41,537	38,694
6000-6999 - Capital Outlay					-
Total	375,000	163,541	200,000	383,124	28,335

Coversheet

Director's Reports

Section: Item: Purpose: Submitted by: Related Material: II. COMMUNICATIONS C. Director's Reports FYI 16-17 MORCS.CAASPP.Resident Schools.Comparisons.xls.xlsx 16-17 BCCS.CAASPP.Resident Schools.Comparisons.xls.xlsx 16-17.DAA Board Report.Sept18.docx 15-16.DATA.Preliminary CAASPP Results.Jul14.xlsx

Powered by BoardOnTrack

Notice

The following file is attached to this PDF. You will need to open this packet in an application that supports attachments to pdf files, e.g. <u>Adobe Reader</u>:

16-17 MORCS.CAASPP.Resident Schools.Comparisons.xls.xlsx

Notice

The following file is attached to this PDF. You will need to open this packet in an application that supports attachments to pdf files, e.g. <u>Adobe Reader</u>:

16-17 BCCS.CAASPP.Resident Schools.Comparisons.xls.xlsx



DIRECTOR OF ACADEMIC ACHIEVEMENT REPORT

September 2016

The mission of the YPI Charter Schools (YPICS) is to prepare students for academic success in high school, as well as post--secondary education; prepare students to be responsible and active participants in their community; and enable students to become life-long learners. Students at YPI Charter Schools will become active citizens who characterize the ideals of a diverse and democratic society. Students will provide service to their community, take responsibility for their own learning, and develop the habits of mind and body that will empower them to be successful in high school and beyond.

Professional Development:

The 2016-17 school year started with a strong focus on Standards Based Grading, continuing our focus on quality instruction and assessment from the spring semester last year. We also continue to focus on our implementation of PBIS to ensure that there is a consistency throughout all classrooms and that all teachers are supported to meet the social emotional needs of our students. The following is an explanation of our overall professional development plan for the year and our reasoning behind these decisions:

During the spring semester of the 2015-2016 school year, we started studying the philosophy of Standards Based Grading; this included discussions about the need to have more clear classroom data on how our kids were performing on learning outcomes so we could best support the needs of our students. Our teachers participated in a group study of multiple articles on standards based grading and mastery grading, as well as an in-depth study of Robert Marzano's "Formative Assessment" book. We discussed how to grade and track student progress in a mastery learning classroom and spent a significant amount of time writing rubrics and learning outcomes for the upcoming year. When we started the 2016-17 school year with our summer teacher professional learning institute, we revisited the idea of student mastery and really digging deep to support students to truly master learning outcomes for our courses. To do so, we narrowed our focus to the beginning of the year to the following topics:

- Standards based grading:
 - writing quality rubrics to support teachers and students in assessing learning
 - Using backwards design to create units of study that will allow students multiple opportunities to demonstrate mastery of learning outcomes
 - Tuning protocols to collectively assess the effectiveness of rubrics and unit plans.
- Using Data:
 - Analyzing CAASPP data to assess our instruction and student needs
 - Setting goals using CAASPP data and Baseline (Fall) NWEA MAPs data
- Illuminate:
 - Using Illuminate to assess students and quickly disaggregate data (to determine student mastery of learning outcomes and standards).
 - Using Illuminate Standards-Based gradebooks to assess mastery of learning outcomes.
- Supporting ELs:
 - PD on CELDT, ELPAC, how students are assessed annually. This included an overview of student performance and student scores.
 - Review of SDAIE strategies and tools MORCS has to support ELs
 - Using Thinking Maps to support ELs and all learners. This was specific to content areas.
- PBIS: creating a positive classroom culture and atmosphere for student learning.

As we continue to plan our professional development the rest of the year, we will be focused on two main areas as umbrella topics: Standards Based/Mastery Grading and PBIS. Under these umbrella topics, we will be providing PD for the following topics:

Standards Based/Mastery Grading	PBIS
 Tuning protocols to review rubrics and best practices among teachers. We want to be sure we have a consistent message and consistent strategies being used to support students. We also want to ensure that each classroom is equally rigorous and that we are supporting each other in our goals for the academic year. Focus on best practice and most effective strategies for standards based grading: conferencing, blended learning, small group instruction, enhanced learning to differentiate instructional delivery and to provide universal access to all learners. By implementing these strategies, we will be able to support all learners effectively in the classroom and teachers will be able to meet students at their place of need. This will be beneficial for all learners, including ELs and students with special needs. Data driven instruction: we will continue to assess how all of our students are performing and will use data from our classroom assessments, benchmark exams, and our online programs to determine how to best support our students. Our admin and leadership team will be using the GREATER Coaching model to help teachers set goals and action plans to support all learners. Tiered Academic Vocabulary Instruction: as we did last year, we will continue to focus on the explicit vocabulary instruction and acquisition to help students master the English language and the content areas they are studying. 	 Schoolwide Implementation of Tier 1 Strategies. Teachers and staff will receive professional development on providing a positive culture learning environment in their classroom and around campus. Implementation will include the reinforcement of our Behavior Growth Path and Behavior Teaching Expectations Matrix. Implementation of SWIS information system as a data collection system and ODR (office discipline referrals) forms. Teachers and staff will receive information on behavior trends occurring around campus and create specific behavior goals using the TIPS (Team Initiated Problems Solving) model. Teachers and staff will also implement our new ODR forms as a way to collect office discipline referrals. Teachers and staff will receive training on Tier 2 Supports to help review and systems of support for our students with Tier 2 behaviors.

During these professional development sessions, we will be focusing on 4 main areas for improvement: Implementation of our mastery grading program, ELs and LTELs, Students with Special Needs, and supporting our new/struggling teachers in working with these students. To support all students, we will continue to review Thinking Maps and SDAIE strategies which will help all learners to be more successful. Additionally, as we focus on strong instructional strategies to support all learners to grow and to master their learning outcomes, our teachers will become better equipped to support all learners in their classrooms. The data we will collect and consistently analyze will help us determine which students are growing and mastering their

learning outcomes, which students we need to push beyond grade level expectations and which students we will need to support through targeted intervention.

Two of our largest areas of concern are our EL1s and our LTELs:

Our plan is for our EL1s in all grade levels (who) will show progress in basic language proficiency (what) during our NWEA MAPS benchmarks assessments (when) because our students need to develop language skills before they can reach content proficiency (why). Our students will achieve this progress by utilizing a push-in/pull out model with instructional support from our EL Coordinator (how).

Our plan for our LTELs in all grade levels (who) will reclassify and demonstrate language proficiency (what) during our CELDT window period (when) because our students need to acquire language proficiency skills in order to access the content in core subject areas. Our students will achieve this by teachers focusing on classroom strategies that will support student growth (how).

To support all ELs (but in particular the subgroups stated above) we will focus on the following strategies schoolwide:

- Thinking Maps
- Collaborative learning structures
 - Guided Discussions (including Socratic Seminars and debates)
- Tiered Vocabulary Instruction
- Use of visuals during instruction

We will continue to support all of our students in mastery of the English language and English content standards by using a variety of strategies across the content areas. We will be working with all teachers to plan opportunities for writing into their unit plans. In a standards-based grading/mastery grading program, having students writing about their understanding of a topic is a great way for them to demonstrate mastery to their teachers. Additionally, when we have kids writing in all content areas, they are improving their college readiness as they will develop the ability to express their ideas and understanding through writing. In addition to writing in all content areas, we will also be working with our teachers to have students reading in all content areas. Our teachers already do a great job of providing kids with opportunities to read in all content areas, and our online tools like Adaptive Curriculum, ALEKS, and Achieve3000 provide teachers with the resources they need to have students read in their content area classes.

While kids are reading and when teachers are delivering the direct instruction portions of their lessons, there will also be a focus on tiered academic vocabulary instruction. Students should not only be learning content area vocabulary (tier 3), but they should also be focusing on academic language that they will see in all academic settings (tier 2). These types of words need to be explicitly taught and discussed in all content areas.

Finally, we will use our SFA structure and roles to promote discussion in all classes. SFA provides role cards and a format for helping kids to have meaningful discussions in small groups. We will use these roles and this format in content classes so students can have discussions in a familiar, non-threatening format. Because we use this strategy in all classes, kids will become more and more comfortable discussing content and their own ideas. In addition to the SFA format for discussions, we will also have teachers using Socratic Seminars and debates in their classes to help students process content information and to demonstrate mastery.

Data Meetings/Goal Setting:

(Please see similar schools comparison data sheets and preliminary data spreadsheet)

Service Learning:

4 teachers from each of our middle schools recently participated in the NCLR National Service Learning Institute and some of our team led discussions about implementing quality service learning projects in a classroom setting. The teams came up with plans for the year that would implement College and Career Readiness Standards, CCS Habits of Mind, deep levels of thought and discussion, and would help kids engage in service to their communities.

YPICS Goals:

			October 14, 2016	December 16, 2016	March 17, 2017	June 9, 2017
Program/Assessment	Goal	Baseline	Benchmark 1	Benchmark 2	Benchmark 3	Benchmark 4 (Final)
Achieve 3000	40 point lexile growth for each student	Level Set Test- Due by 8/31/16		levels constantly adj 2 articles and activit		Post-Level Set Test
ALEKS	Completion of Grade Level Topics by 4/15/17	All students in Rt course for ALEKS- should be finished in the first 5 weeks of school				
NWEA Reading	50% Meets or Exceeds Standard on MAPs Assessment	TBD based on baseline data in early August				
NWEA Math	50% Meets or Exceeds Standard on MAPs Assessment	TBD based on baseline data in early August				
8th Grade Science MORCS	80% proficient and advanced (15% growth from last year)	N/A	N/A	N/A	N/A	CST: 80% proficient and advanced
8th Grade Science BCCS	65% proficient and advanced (15% growth from last year)	N/A	N/A	N/A	N/A	CST: 65% proficient and advanced
Classroom Units	80% mastery on all unit assessments/pr ojects	80% mastery on all unit assessments (i.e. 80% of students will score 3 or 4 based on unit				
CAASPP/SBAC (Math and Reading)	50% Meets or Exceeds Standard on SBAC Assessment	Tracked using NWEA MAPs: See above Exceeds Stan on SBAC			50% Meets or Exceeds Standard on SBAC Assessment	

Notice

The following file is attached to this PDF. You will need to open this packet in an application that supports attachments to pdf files, e.g. <u>Adobe Reader</u>:

15-16.DATA.Preliminary CAASPP Results.Jul14.xlsx

Coversheet

Executive Director's Report

Section: Item: Purpose: Submitted by: Related Material: II. COMMUNICATIONS D. Executive Director's Report FYI

YPICS Executive Director Report 09192016.pdf



YPI CHARTER SCHOOLS (YPICS) EXECUTIVE DIRECTOR'S REPORT

September 19, 2016

The mission of the YPI Charter Schools (YPICS) is to prepare students for academic success in high school, as well as post--secondary education; prepare students to be responsible and active participants in their community; and enable students to become life-long learners. Students at YPI Charter Schools will become active citizens who characterize the ideals of a diverse and democratic society. Students will provide service to their community, take responsibility for their own learning, and develop the habits of mind and body that will empower them to be successful in high school and beyond.

CCSA:

"Commentary: Los Angeles is losing good teachers because of this policy" (LA School Report)

Teachers unions often argue that the "last in, first out" policy is the only fair way to lay off teachers. Reformers say that LIFO protects bad teachers while indiscriminately getting rid of young and creative new teachers. The way we lay off teachers will become more important as Los Angeles Unified School District enters yet another budget crisis. Let's ignore the policy argument for a moment and instead focus on LIFO's effect. Ironically, this policy supported by teachers unions ends up benefiting charter schools.

"<u>Op-Ed: If California wants better compliance from charter schools, it must fix its</u> <u>oversight system</u>" (Los Angeles Times)

California needs reasonable, clearly defined and well-enforced rules for charter school oversight, a point driven home by a recent report issued by the Southern California chapter of the American Civil Liberties Union and the nonprofit law firm Public Advocates. The study concluded that 253 California charter schools may have been in violation of state law because of discriminatory admissions policies. The best way to address this situation is to make a structural change in the state's oversight process.

"LAUSD Superintendent Michelle King says she'll expand school choice 'pipeline' "(KPCC)

Superintendent Michelle King, Mayor Eric Garcetti and other elected officials and dignitaries paid visits to several Los Angeles Unified School District campuses on Tuesday to welcome back the roughly 514,000 students who returned to classes. That district projection pegs L.A. Unified's student enrollment roughly 13,000 students smaller

than it was last year, continuing a decade-long decline. In part to reverse that trend, King has said she intends to expand access to L.A. Unified's half-dozen "school choice" programs, which allow parents to send their kids somewhere other than their default, neighborhood school.

"Editorial: Teacher tenure debate ends with too little noise" (Sacramento Bee)

With less noise than it takes to close a book – or the door to an underperforming classroom – the movement to make it easier to fire incompetent teachers in California was put to rest on Monday, too quietly. By a 4-3 decision, the California Supreme Court decided not to review Vergara v. California. Though a Superior Court judge had found in 2014 that teachers' job protections in this state go so far that they violate students' constitutional guarantees of equal treatment and "shock the conscience", an appellate panel had overruled him in April. Ending the lawsuit this way, without high court involvement, short-circuits one of the state's most needed conversations.

"<u>Editorial: Now that the Vergara case is over, let's reform teacher tenure laws</u>" (Los Angeles Times)

The state Supreme Court made the right call this week when it left in place a lower court's ruling that the teacher tenure system at California public schools does not violate students' constitutional rights. But even though they're not unconstitutional, the tenure laws are still problematic, and the Legislature needs to fix them.

National:

From the National Alliance for Public Charter Schools -

"ESSA Implementation"

The National Alliance filed a <u>comment letter</u> in response to the U.S. Department of Education's (ED) proposed rule on accountability and state plans in the Every Student Succeeds Act (ESSA). Nearly 60 charter support organizations, charter management organizations, and charter schools signed the National Alliance's letter. In addition, more than 200 charter school advocates individually contacted ED via the National Alliance website to emphasize the importance of charter school autonomy. We very much appreciate the support of the charter school community on this important effort, and thank the many charter school leaders who worked with us.

ESSA accountability discussions are underway now in the states; the National Alliance strongly encourages charter school leaders to engage with SEAs regarding their strategy for ESSA accountability plans. ESSA requires SEAs to engage specific groups of stakeholders - including charter school leaders - in the development of state plans. Charter school leaders must ensure that charter autonomy and state charter school laws are taken into consideration as states develop accountability metrics, interventions for low-performing schools, definitions of teacher effectiveness, and as they implement other federal funding programs such as the Student Support and Academic Enrichment Grants.

"New IDEA Guidance"

The United Stated Department of Education (USDE) has issued a <u>Dear Colleague Letter</u> to clarify the specific requirements in Part B of the *Individuals with Disabilities Education Act* (IDEA) that apply to public virtual schools. The guidance addresses states' general supervision responsibilities and the responsibility for the provision of a free appropriate public education (FAPE) to students with disabilities attending such schools.

The USDE also released guidance on positive <u>Behavioral Supports for Students with</u> Disabilities to support schools that serve these students.

"Report on Special Education Gains and Charter School Restarts"

The Center on School Turnaround (CST) and The National Center for Special Education in Charter Schools (NCSECS) released a paper that examined how Green Dot Public Schools, a charter management organization (CMO) in Los Angeles, improved student outcomes in a number of its schools with a significant population of students with disabilities. This mini-case illustrates the strategies implemented in the course of its broader school turnaround efforts to improve special education and related services for students with disabilities.

<u>State:</u>

From School Services of California -

"Measure to Extend Proposition 30 Now Known As Proposition 55"

On July 1, 2016, Secretary of State Alex Padilla assigned proposition numbers to 17 legislative, initiative and referendum measures slated to be decided upon by voters in November 2016. This ballot will be the longest since March 2000, which had 20 propositions.

With the announcement, the *California Children's Education and Healthcare Protection Act of 2016* will be known as Proposition 55. Appearing first on the ballot, though, will be Proposition 51, the *Kindergarten Through Community College Public Education Facilities Bond Act of 2016*.

"California Energy Commission Unveils Proposition 39 Publicly Searchable Database"

The California Energy Commission recently unveiled a publicly searchable database for Proposition 39: California Clean Energy Jobs Act projects. The database allows the public to search all approved and completed projects for both K-12 and California Community College (CCC) programs. (Note that while Proposition 39 provides funding for CCC, the Energy Commission does not administer the program).

For K-12, the database allows the public to search by school site, local educational agency (LEA), city, or assembly and senate districts. Further, it provides the ability to filter the search results by project type. For CCC projects, the database can be searched by campus name, district name, city, or zip code. The database not only provides useful information for the public, but could be used as a resource by LEAs to identify the types of energy measures other LEAs are implementing, as well as their potential costs and savings.

You can find a link to the database on the Energy Commission's Proposition 39 website under "Program Data".

Fenton Primary Center's estimated annual savings is attached here.

"Average Health Benefits Cost Increase 6% in 2017"

The National Business Group on Health (NBGH) recently released the results of their survey, *Large Employers' 2017 Health Plan Design Survey*, on the state of health care in the United States. The survey was comprised of responses from NBGH members in May and June of the current year, with responses from 133 large U.S. employers offering coverage to more than 15 million Americans.

On average, health care benefit costs for large U.S. employers are expected to increase 6% in 2017, holding steady as compared to the previous year's increase. The challenge for employers across the country is managing increases in health plan costs that are outpacing general inflation in the United States (which remains below 2%) and salary budget increases, which are holding at around 3%. For California school employers, we also need to consider state-provided cost-of-living-adjustment (COLA) as a factor in paying for the increases in health care. With a 0% COLA for 2016-17, and a projected 1.11% COLA in 2017, managing increases in health care costs causes a significant strain on available financial resources for school employers and school employees alike.

Some of the top cost drivers that were reported include pharmaceutical coverage, especially the new, high-cost specialty drugs. Thirty-one percent of respondents indicated specialty pharmacy was the highest driver of health costs, up from 6% in 2014. Overall, respondents cited the following as among their top three cost drivers:

- Specialty pharmacy benefits
- High-cost claimants
- Specific high-cost diseases and conditions, such as musculoskeletal claims

Respondents also provided the strategies implemented to control the rising health benefit costs. The top tactics are listed below:

Pharmacy management techniques (traditional and specialty)	68%
Consumer Directed Health Plans as an option or as the only choice	56%
Wellness initiatives	34%

Increased employee cost sharing	34%
Disease/condition management	30%

Source: National Business Group on Health

"California Supreme Court Denies Robles-Wong Appeal"

On August 22, 2016, the California Supreme Court announced its decision to deny hearing the *Robles-Wong v. State of California* lawsuit, which challenged the funding level provided to the state's K-12 public education system. By not taking up the case, the high court let stand the lower court ruling which found that the California State Constitution does not require the Legislature to provide any specific level of funding to its K-12 schools.

By a 4-3 vote turning down the petition for hearing, the State Supreme Court upheld the First District Court of Appeal's decision which concluded that the State Constitution does not guarantee the right to an adequate education, as defined by funding levels or other qualitative measures. This decision, unfortunately, is the final judicial stop in the petitioners' drive to secure a more adequate level of funding for the state's "system of common schools." In November 2011, Alameda County Superior Court Judge Steven Brick initially ruled against the plaintiffs' adequacy lawsuit, finding that the law does not compel the Legislature to appropriate any particular level of funding "however devastating the effects of such underfunding have been on the quality of public school education."

With this decision, the fight to secure an adequate level of support for K-12 education will return to the Legislature and the Governor, the two branches of state government that control the budget process. We nevertheless acknowledge and appreciate the great effort put forth by the California School Boards Association, the Association of California School Administrators, the California State PTA, 9 school districts and approximately 60 individual students and families who brought this suit 6 years ago on behalf of all Californians and pursued it to this final decision.

"Justice Department Reaches Settlement with California to Ensure Equal Educational Opportunities for English Learners"

The Justice Department reached a comprehensive settlement agreement today with the California Department of Education (CDE) and the California State Board of Education to improve their compliance monitoring systems and ensure language instruction services to the approximately 1.4 million English Learner (EL) students in the state's public schools.

The settlement resolves the department's May 2015 findings that California's system for monitoring its public schools' provision of language services to EL students did not satisfy the state's obligations under the Equal Educational Opportunities Act (EEOA) of 1974. The state cooperated fully during the review.

The department concluded that the state had failed to respond appropriately to schools' certified reports showing that over 20,000 EL students were not receiving instructional language services each school year since 2007 to 2008. The two-year agreement requires the state to undertake several actions, including:

- respond in a timely and effective manner to credible evidence that schools are failing to serve EL students, including notifying them of violations and providing a protocol by which they must submit to CDE documented evidence that resolves the violations;
- when selecting schools for monitoring reviews, consider their reports of unserved EL students and include charter schools in the selection process for such reviews each year;
- improve CDE's online monitoring tool and require that schools found to be out of compliance with specific requirements in this online tool receive onsite monitoring if they fail to provide adequate evidence that the noncompliance has been resolved; and
- develop and implement policies and training on the monitoring, review and corrective action processes of CDE's monitoring of schools for EL service violations, and ensure that all EL monitoring consultants receive such training.

"We applaud the state of California for working cooperatively with the Justice Department to ensure that all English Learner students can access the language services they need to learn," said Principal Deputy Assistant Attorney General Vanita Gupta, head of the Justice Department's Civil Rights Division. "We look forward to working with state officials to implement this important agreement and ensure full compliance in the months ahead."

The agreement addresses many of the legal principles discussed in the United States' statement of interest filed in July 2014 in a related private EEOA case in state court, *D.J. v. State of California.* The state case resulted in a private settlement whose obligations are unaffected by the agreement reached today between the department and the state.

The EEOA requires state and local education agencies to take appropriate action to overcome language barriers that impede students' equal participation in instructional programs. Enforcement of the EEOA is a top priority of the Justice Department's Civil Rights Division. Additional information about the Civil Rights Division is available on its website at www.justice.gov/crt.

California EL Settlement Agreement

"Top Legislative Issues for 2016—End of Session"

August 31, 2016, has passed and with that came the close of the 2015-16 legislative session.

Two bills being watched for last-minute actions were Assembly Bill (AB) 2835 (Cooper, D-Elk Grove), which would have required an orientation meeting for all new public agency employees and Senate Bill (SB) 799 (Hill, D-San Mateo), which would have made changes to the hastily-enacted local reserve cap policy from 2014.

With support from Democratic leadership and the public employees unions, and amendments designed to soften the impact on local agencies, all the stars appeared aligned to deliver AB 2835 to Governor Jerry Brown's desk before the close of the legislative session. However those amendments were unable to mollify the steadfast opposition from the local government and most education management organizations and the path forward for the bill's proponents was unclear. On Wednesday afternoon, AB 2835 was placed on the Senate's inactive file, ending the proposal's journey.

On Tuesday, August 30, SB 799 was amended to set a school district reserve cap at 15% (the previous version had the reserve cap set at 17%) and eliminate the exemption from the reserve cap for basic aid districts. The bill was also amended to add reporting requirements of fund balances at three times in the year. The bill was still in the Assembly Education Committee and would have required a number of waivers to move. The bill did not go forward and is also done with its legislative journey.

The deadline for bills to be acted on by the Governor in the regular session is Friday, September 30.

To The Governor

AB 491 (Gonzalez, D-San Diego)—English Learners: Identification Notice. AB 491 would require the notice of assessment of a child's English proficiency to include specified additional information, including whether a child is a long-term English learner or is an English learner at risk of becoming a long-term English learner. The bill would require a school district to provide a notification letter to a pupil's parent or guardian at the time a home language survey is provided that explains the purpose of the home language survey and the procedures for identification and reclassification of English learners.

The bill would require the California Department of Education (CDE) to make a sample notification letter available to public schools.

AB 575 (O'Donnell, D-Long Beach)—Instructional Materials: Followup Adoptions. AB 575 would reestablish a fee-supported process for the follow-up adoption of instructional materials until 2024. The cost of the process would be neutral to the state because publishers choosing to participate would be assessed a fee based on the number of programs the publisher or manufacturer indicates will be submitted for review.

AB 1014 (Thurmond, D-Richmond)—Education Finance: Safe Neighborhoods and Schools Fund: Learning Communities for School Success Program. This bill establishes the Learning Communities for School Success Program, which requires the CDE to administer grants from Proposition 47 funds to improve outcomes for students by reducing truancy and supporting students who are at risk of dropping out of school or are victims of crime. Local educational agencies (LEAs) would apply for grants to provide assistance in identifying and implementing evidence-based, nonpunitive programs and practices that are aligned with the goals for students contained in the LEA's Local Control and Accountability Plan (LCAP). The CDE would develop the grant application and the bill prioritizes funding to LEAs that have a high rate of chronic absenteeism, is in a location with a high crime rate, and/or has a high population of foster youth.

SSC Comment: This bill is the result of an agreement on a framework between both houses of the Legislature, in collaboration with the CDE, Department of Justice, Department of Finance, and stakeholders. This bill is identical to Senate Bill 527, authored by Senator Liu.

The 2016-17 State Budget includes \$10 million for these Proposition 47 grants.

AB 1676 (Campos, D-San Jose)—**Employers: Wage Discrimination.** This bill would specify that prior salary cannot, by itself, justify any disparity in compensation between men and women.

SSC Comment: A prior version of this bill would have prohibited an employer, including state and local government employers, from seeking salary history information about an applicant for employment.

AB 1719 (Rodriguez, D-Pomona)—Pupil Instruction: Cardiopulmonary Resuscitation. This bill would require, commencing with the 2018-19 school year, the governing board of a school district or charter school that requires a course in health education as a condition of graduation from high school to also offer instruction in compression-only cardiopulmonary resuscitation. The bill would also require the CDE to provide guidance on how to implement these provisions.

SSC Comment: If the Commission on State Mandates determines that this measure constitutes a reimbursable state mandate, LEAs would be entitled to cost reimbursement, which could be in the tens of millions of dollars.

AB 1783 (Dodd, D-Napa)—School Facilities: Nonstructural Earthquake Hazards: Inspection. This bill, as amended on August 16, 2016, would require school districts, county offices of education (COEs), and charter schools with school buildings in a seismic area that the California Geologic Survey identifies as susceptible to seismic activity equal or greater than 0.30g to inspect building contents when those buildings are accessible to or occupied by students. Such buildings include, but are not limited to, classrooms, hallways, libraries, gymnasiums, multipurpose rooms, cafeterias, computer rooms, and administrative offices.

The bill would require school districts, COEs, and charter schools to complete an inspection no later than January 1, 2020, and report to the governing board of the school

district or COE a checklist of compliant and noncompliant contents pursuant to the Brown Act, or in the case or a charter school the Bagley-Keene Act. The report must include prioritization of the most serious threats to safety and include a set of recommended corrective actions for those high-priority contents. The superintendent must annually certify to the governing board of the LEA which corrective actions have been completed and post the certifications online.

If an LEA completes an assessment that complies with these requirements before January 1, 2017 (the effective date of the bill if signed into law), the district may report the assessment and any corresponding corrective actions to be in compliance with the required report to the governing board.

Recent amendments make the bill contingent upon an appropriation in the State Budget.

AB 1878 (Jones-Sawyer, D-Los Angeles)—**Public Employees' Retirement System: State or School Members: Postretirement Death Benefit.** Existing law requires that, upon the death of any state or school member after retirement and while receiving a retirement allowance, the sum of \$2,000 be paid to the member's designated beneficiary. This bill authorizes the Board of Administration of the California Public Employees' Retirement System to annually adjust the lump-sum death benefit for state and school members, based on changes in the All Urban California Consumer Price Index.

AB 2016 (Alejo, D-Watsonville)—**Pupil Instruction: Ethnic Studies.** This bill would require the Instructional Quality Commission to develop, and the State Board of Education (SBE) to adopt, modify, or revise a model curriculum in ethnic studies, and would encourage each school district and charter school that maintains any of grades 9 to 12, inclusive, that does not otherwise offer a standards-based ethnic studies curriculum to offer a course of study in ethnic studies based on the model curriculum.

AB 2197 (Garcia, Cristina, D-Bell Gardens)—**Unemployment Insurance: Classified Employees.** This bill would delete the prohibition on the payment of unemployment benefits to education employees of a public school, other than teachers, researchers, and administrators, between two academic years. The bill would phase in, starting in 2017, up to eight weeks of benefits available to those specified employees over a four-year time frame.

Recent amendments make the bill contingent on funds being appropriated for that purpose in the annual State Budget Act.

AB 2316 (O'Donnell, D-Long Beach)—School Facilities: Leasing Property. This bill would alter the authority for school districts to let school construction projects under a lease-leaseback contract. Specifically, this bill would:

• Repeal the authority of school districts to award lease-leaseback contracts without advertising for bids

- Require LEA letting lease-leaseback contracts to establish and use a best value procurement process that includes specified requirements, including sealed bid noticing requirements, clear criteria that bidders must minimally meet, and a methodology to rate and weight criteria
- Entitle contractors to be paid reasonable costs associated with labor, equipment, materials, and services if a contract let prior to July 1, 2015, is deemed invalid by a court of competent jurisdiction and if, as determined by the court, the contractor proceeded in good faith, the district has reasonably determined that the work is satisfactory, contractor fraud did not occur in obtaining the contract or performing the work, and that the contract does not otherwise violate state construction procurement laws

The best value provisions and contractor reimbursement provisions of the bill, if enacted, become inoperative on January 1, 2022; however, the prohibition to let lease-leaseback contracts without advertising for bids would persist in perpetuity unless changed by a later statute.

AB 2393 (Campos)—**School Employees: Sick Leave: Parental Leave.** Existing state law establishes California Family Rights Act, which requires employers to grant employees up to 12 weeks of unpaid protected leave, in any 12-month period, to care for a seriously ill spouse, child or parent, or for their own serious medical condition, which includes the birth of a child or parental bonding.

This bill requires K-14 classified school employees on maternity or paternity leave to receive differential pay for up to 12 workweeks of unpaid and protected family and medical leave.

Recent amendments provide that the employee is not required to have 1,250 hours of service with the employer during the previous 12-month period in order to take parental leave.

SSC Comment: Last year, AB 375 (Chapter 400/2015) granted this benefit to K-12 certificated employees. The measure is cosponsored by many K-14 labor organizations, including the California School Employees Association, the California Teachers Association (CTA), and the California Federation of Teachers.

AB 2548 (Weber, D-San Diego)—School Accountability: Statewide Accountability System. This bill would require the SBE to do the following in an effort to design and build a coherent and aligned local, state, and federal accountability system, including:

- Establishing clear and ambitious statewide performance standards and expectations for improvement among a set of indicators that shall be differentiated by pupil subgroup
- Establishing a mechanism to meaningfully differentiate school-level performance annually

• Establishing multiple levels of performance for purposes of continuous improvement and the provision of support, including the identification of the lowest 5% of Title 1 schools and schools where any pupil subgroup consistently under-performs or where any one pupil subgroup would on its own cause the school to be among the lowest 5% of lowest performing schools

The bill would require the inclusion of a pupil achievement measure in English language arts, mathematics, and science (an academic measure for the K-8 grade span and graduation rates for the high school grade span), rates of English proficiency, chronic absenteeism, and school climate.

SSC Comment: This bill, jointly sponsored by ChildrenNow and Ed Trust West, has sparked a growing debate about the appropriate measures that should be included in the state and federal accountability system.

AB 2615 (Wood, D-Healdsburg)—After School Programs. Current law establishes the 21st Century High School After School Safety and Enrichment for Teens program and requires a high school after school program to consist of an academic assistance element and an enrichment element that include certain things. Existing law requires applicants for grants to ensure that certain requirements are fulfilled. This bill would (1) authorize a school program participating in the state program to charge family fees, (2) authorize the CDE to withhold or terminate grant allocations that do not comply with specified reporting requirements, and (3) allow participating school programs to transfer program services to another school site within the same LEA under specified circumstances.

Existing law also establishes the After School Education and Safety Program program to serve pupils in kindergarten and grades 1 to 9, inclusive, at participating public elementary, middle, junior high, and charter schools, as specified. This bill would specify that grades to be served by participating school programs may be determined by local needs and require that participating school programs that charge family fees to waive or reduce these fees for pupils who are eligible for free or reduced-price meals.

AB 2738 (Olsen, R-Modesto)—School Bonds: Local School Bonds: Investment. AB 2738 would prohibit school or community college districts from withdrawing proceeds issued by the county for purposes of making investments outside the county treasury.

AB 2815 (O'Donnell)—Pupil Attendance: Supervisors of Attendance. The bill would delete the requirement that a county board of education approve a contract between a school district and the county superintendent of schools for the supervision of attendance of pupils in the school district.

AB 2826 (Weber)—**Teachers: Evaluation and Assessment.** Existing law, known as the Stull Act, requires school districts to evaluate teacher performance on a periodic basis as it relates to the following:

1) The progress of pupils toward the standards established pursuant to subdivision (a) and, if applicable, the state adopted academic content standards as measured by state adopted criterion referenced assessments

2) The instructional techniques and strategies used by the employee

3) The employee's adherence to curricular objectives

4) The establishment and maintenance of a suitable learning environment, within the scope of the employee's responsibilities

This bill specifies measures of pupil progress, instructional techniques and strategies, and adherence to curricular objectives that school districts may use for purposes of teacher evaluation.

AB 2656 (O'Donnell, D-Long Beach)—**Pupils: Diploma Alternatives: Fee Waiver: Foster Youth.** This bill extends to foster youth the fee waivers for the California High School Proficiency Exam and the high school equivalency exam that are currently provided to students who are homeless.

SB 884 (Beall, D-San Jose)—**Special Education: Mental Health Services.** This bill would require the K-12 Annual Audit Guide to include a procedure to review "whether funding for educationally related mental health services was used by local educational agencies for its intended purposes in the 2016–17 fiscal year." The bill requires the CDE to report to the Legislature by June 30, 2017, (1) its compliance findings and corrective action plans related to the provision of mental health services for pupils with individualized education programs using data the department collects through its verification and comprehensive reviews; and, (2) outcomes for pupils receiving mental health services through an individualized education program, including graduation dropout and suspension/expulsion rates; and statewide assessment results.

SB 1029 (Hertzberg, D-Van Nuys)—California Debt and Investment Advisory Commission: Accountability Reports. This bill would impose new reporting requirements to the California Debt and Investment Advisory Commission (CDIAC) by LEAs relating to state and local debt issuances. Specifically, this bill would require LEAs to submit an annual report to CDIAC covering the period from July 1 to June 30 that includes debt authorized and outstanding during the reporting period, as specified, and the use of proceeds from the issuance of debt during the reporting period.

SB 1072 (Mendoza, D-Artesia)—Schoolbus Safety: Child Safety Alert System. This bill would require that transportation safety plans include procedures to ensure that a pupil is not left unattended on a school bus, and procedures and standards for designating an adult chaperone, other than the driver, to accompany pupils on a school pupil activity bus. The bill would additionally require a charter school to prepare this plan.

By the 2018-19 school year, this bill would require school buses and child care motor vehicles to be equipped with a "child safety alert system," which is a device located at the interior rear of a vehicle that requires the driver to either manually contact or scan the device before exiting the vehicle, thereby prompting the driver to inspect the entirety of the interior of the vehicle before exiting.

SSC Comment: SB 1072 was prompted by a recent incident when a special-needs pupil passed away after being left alone on a hot school bus for several hours at the end of a school trip.

SB 1413 (Leno, D-San Francisco)—**School Districts: Employee Housing.** This bill establishes the Teacher Housing Act of 2016 and provides that a school district may establish and implement programs that address the housing needs of teachers and school district employees who face challenges in securing affordable housing.

The bill creates a state policy supporting housing for teachers and school district employees, pursuant to the IRS code, and permits school districts and developers in receipt of local or state funds designated for affordable rental housing to restrict occupancy to teachers and school district employees on land owned by school districts, so long as that housing does not violate any other applicable laws.

SB 1455 (Block, D-San Diego)—Pupil Enrollment: Military Dependents. This bill provides that a student meets residency requirements for school attendance if the student's parent is transferred or is pending transfer to a military installation that is within the boundaries of the school district.

Chaptered Bills

AB 1557 (Chapter 764/2016)—School Facilities: Use By Nonprofit Youth Organizations: Recreational Youth Sports Leagues. AB 1557 adds to the of nonprofit organizations, clubs, or associations to whom LEAs shall authorize the use of their facilities under the Civic Center Act, and consequently limit the amount of facilities use fees it may charge, to include recreational youth sports leagues that charges their participants, on average, no more than \$60 per month. This bill is intended to distinguish recreational youth sports leagues from competition leagues and limit the fees charged to such organizations to "direct costs" as defined under the Civic Center Act.

AB 2116 (Chapter 129/2016)—School Bonds: Projections of Assessed Property Valuations. AB 2116 requires that before school and community college districts order a local bond election they shall obtain "reasonable and informed projections of assessed property valuation" that include projections made by a county assessor.

SSC Comment: In advancing the need for AB 2116, Assembly Member James Gallagher argued that requiring the acquisition of assessed valuation projections inclusive of those conducted by the county assessor would improve local bond oversight, accountability, and fiscal responsibility.

AB 2537 (Chapter 106/2016) Pupils: School Attendance: Residency Requirements. AB 2537 eliminates the existing July 1, 2017, sunset of the provisions of the Education Code authorizing a pupil to enroll in a school district where at least one of the parents or legal guardians of the pupil is physically employed within the boundaries of that school district for a minimum of ten hours during the school week. During the period of enrollment the parent or legal guardian of the pupil must continue to be physically employed by an employer situated within the attendance boundaries of the school district.

Failed

AB 934 (Bonilla, D-Concord)—Certificated School Employees. This bill would have required the public school employer and the exclusive representative, upon request of either party, to meet and negotiate regarding procedures for disciplinary action, including dismissal, based solely on unprofessional conduct or unsatisfactory performance, or both, affecting certificated employees. If mutual agreement was not reached, current law (Education Code Section 44944) would have been maintained.

SSC Comments: Students Matter supported a prior version of this bill, but opposed the bill in the Senate Education Committee after it was substantially amended. Also in opposition were the California Teachers Association (CTA), California Federation of Teachers, and Service Employees International Union. The bill failed in the Senate Education Committee.

AB 1084 (Bonilla)—**Charter Schools: Operation.** This bill, commencing on July 1, 2017, would have required that a charter school only operate as, or be operated by, a nonprofit public benefit corporation, a school district, a county office of education, or the University of California.

SSC Comment: While supported by both the California Charter Schools Association and the California Teachers' Association, Assembly Member Bonilla dropped the bill because it no longer accomplished her intended purpose.

AB 2835 (Cooper) Public Employees: Orientation and Informational Programs: Exclusive Representatives. AB 2835 would have required all local and state public employers, including school and community college districts, to provide new employee orientations that would be required to include a 30-minute session for union representatives to make a presentation to employees within four months of hiring and to be conducted in-person, during work hours. The bill would have required, if employees are represented, that the exclusive representative be given notice not less than ten days in advance of an orientation. The bill would have required the pertinent exclusive representative to be permitted to make a presentation of 30 minutes in the first half of the orientation.

The bill would have required employers to provide bargaining units with the name, job title, department, work location, telephone number, and home address of all newly hired employees within 30 days of the date of hire. The bill would have required public

employers to provide the exclusive representative with the name, job title, department, work location, telephone number, and home address of all employees in the bargaining unit at least every 90 days.

SSC Comment: A coalition of public employers, including ACSA, ACCCA, CASBO, and several local educational agencies, actively opposed AB 2835, which ultimately did not reach the Governor's desk.

SB 322 (Leno)—Charter Schools: Pupils: Suspension and Expulsion: Admissions. This bill would have permitted charter school admission preferences in the event more students wish to attend a charter school than space allows. The preferences would have been required to be approved at a public meeting and ensure that students with disabilities, academically low-achieving pupils, low-income students, and English learner students will be served. The bill would also have required charter schools to notify parents of applicant students and current pupils that parental involvement is not a requirement for acceptance or continued enrollment at the charter school.

The bill would have required a charter petition to identify the acts for which a pupil may be suspended or expelled and the length of time for which a pupil may be suspended. This bill would have allowed a charter school to determine the actions subject to suspensions and expulsions and the length of suspensions.

SSC Comment: This bill was introduced in 2015 and inactive until last month when it was approved in the Assembly Appropriations Committee. The bill failed passage in the Assembly, with numerous Democrats not voting on the bill.

SB 799 (Hill)—**School Finance: School Districts: Annual Budgets: Reserve Balance.** SB 799 would have set a hard cap of 15% of the combined unassigned General Fund balances and Special Reserve Fund for Other than Capital Outlay Projects (Fund 17) balances. The bill also would have clarified that the reserve cap only applies to General Fund unassigned balances and Fund 17 balances to ensure that the cap does not impact funds that districts may have already set aside as funds committed for other long-term projects or obligations. Finally, recognizing the unique circumstances of small school districts, the bill would have exempted them from the cap on ending balances.

The bill would also have required reporting of fund balances three times throughout the year.

District:

Board Unanimously Re-Elects Mr. Steve Zimmer as President

On July 6, 2016, the LAUSD board met for the first time during the 2016-17 year to elect one member of the board to serve as president and to approve the annual calendar of board meetings. To begin the meeting, each board member, in random order, had the opportunity to either nominate a fellow board member to serve as president, or to publicly share information about what they were looking for in the next board president. After each board member spoke, the board would vote on any nominees put forward, and the first nominee to receive majority support would be the new president.

Dr. Vladovic was the first to go, immediately nominating last year's Board President, Mr. Steve Zimmer, to serve for a second term. Dr. George McKenna and Mr. Scott Schmerelson used their initial speech to voice immediate support for Mr. Zimmer, even before the board moved to an official vote on his presidency.

Board Member Ratliff used her platform to voice extensive concerns about the way board meetings were run during the 2015-16 school year, pleading for the next board president to focus on efficiency out of respect for both fellow board members and the public. She offered many suggestions about improving the way board meetings are run, including not allowing the morning Closed Session meetings to run over into the regularly scheduled board meetings, assigning times for each agenda item, and approximating how long each agenda item would take to keep the board on track. CCSA strongly supports these recommendations, and plans to work with the board, school leaders, and parents to hopefully secure improvements to the board meeting process.

Board Members Rodriguez and Garcia each used their speaking time prior to the election of the president to point to specific improvements they hoped to see during the 2016-17 school year. Ms. Garcia shared that she was "certain the board could do more," pushing her colleagues to prioritize student achievement and learning. Dr. Rodriguez stated that he was concerned about the slow pace of change, since "kids only have one shot." He encouraged the next board president to "stop entertaining polarizing conversations" and to move the board in a way that is "urgent and brings us together."

After each board member spoke, Board President Zimmer had the opportunity to address the board and some of the concerns members raised. He pledged to address the board meeting inefficiencies Ms. Ratliff mentioned, and also put forward a personal platform focused on early childhood education and opportunities for all students to graduate fluent in multiple languages to compete in the global economy. After Mr. Zimmer spoke, he was re-elected unanimously by the rest of the board, and appointed Dr. McKenna as his Vice President. Mr. Zimmer will appoint committee chairs at the board's August meeting.

2016-17 LAUSD Board Meeting Calendar

- August 23, 2016
- September 20, 2016
- October 18, 2016
- November 15, 2016
- December 13, 2016
- January 10, 2017
- February 14, 2017
- March 14, 2017

- April 18, 2017
- May 9, 2017
- June 13, 2017
- June 20, 2017 (Budget and LCAP adoption)
- July 11, 2017 at 10am (2017-18 Annual Board Meeting)

YPICS/MORCS:

On July 29, 2016, the YPI Charter Schools submitted one renewal petition for Monseñor Oscar Romero Charter School to the Los Angeles Unified School District. This is the second renewal for Monseñor Oscar Romero Charter (original petition submitted on March 20, 2007 and approval on May 22, 2007; first renewal on February 07, 2012).

Ruben Duenas, Chief Operations Officer, Kevin Myers, Director of Academic Achievement, Jose Castillo, MORCS Lead Administrator, along with Executive Director King-Berg presented the petition at a public hearing at the Los Angeles Unified School District Board of Education on Tuesday, August 23, 2016. The YPICS Executive Team and Director Castillo spoke about the histories and successes of the school. The following are some of the highlights that each addressed:

- A professional learning community focused on growth for ALL stakeholders; our authentic learning opportunities yield strong academic results that are competitive with resident schools.
- Strong school culture and climate that makes students feel connected and safe and yields high levels of parent engagement.
- A model co-location site and strong district partner.

The final vote is scheduled for Tuesday, September 20, 2016. Parents, teachers, and students plan to attend to support the school.

LAUSD Charter School Division Oversight Process

Section: Item: Purpose: Submitted by: III. ITEMS SCHEDULED FOR INFORMATION A. LAUSD Charter School Division Oversight Process FYI

BACKGROUND:

It is recommended that the Board approve all items scheduled for action.

YPICS Board Approved Meeting Calendar 2016 -2017

Section:	III. ITEMS SCHEDULED FOR INFORMATION
Item:	C. YPICS Board Approved Meeting Calendar 2016 -2017
Purpose:	FYI
Submitted by:	
Related Material:	16-17 YPICS Board Calendar - revised 9.20.16.pdf



Board of Director's Meeting Calendar						
201	2016-2017					
Time: All Regular Board Meetings Board Meeting and Retreat						
Begin at 6:00 PM	Board Meeting: 8:00-10:00					
	Board Retreat: 10:00-4:00					
Date	Location					
August 22, 2016	Conference Call					
September 19, 2016 (Monday) –	Bert Corona Charter School					
Rescheduled	9400 Remick Avenue					
September 26, 2016 (Monday)	Pacoima, CA 91331					
October 24, 2016 (Monday)	Monsenor Oscar Romero Charter School					
	1157 S. Berendo Street					
	Los Angeles, CA 90006					
November 28, 2016 (Monday)	YPICS Central Office					
Finance Committee Meeting	10660 White Oak Avenue					
	Granada Hills, CA 91344					
December 12, 2016 (Monday)	Bert Corona High School (YPIVPCHS)					
	12513 Gain Street					
	Pacoima, CA 91331					
January 30, 2017 (Monday)	YPICS Central Office					
	10660 White Oak Avenue					
	Granada Hills, CA 91344					
February 27, 2017 (Monday)	YPICS Central Office					
	10660 White Oak Avenue					
	Granada Hills, CA 91344					
March 27, 2017 (Monday)	YPICS Central Office					
Finance Committee Meeting	10660 White Oak Avenue					
	Granada Hills, CA 91344					
April 24, 2017 (Monday)	Bert Corona Charter School					
	9400 Remick Avenue					
	Pacoima, CA 91331					
May 22, 2017 (Monday)	Monsenor Oscar Romero Charter School					
	1157 S. Berendo Street					
	Los Angeles, CA 90006					
June 29, 2017 (Thursday)	Bert Corona High School (YPIVPCHS)					
	12513 Gain Street					
	Pacoima, CA 91331					

Recommendation to Approve 2016-2017 Final Staff Rosters for BCCS, BCCHS, and MORCS

Section:	IV. CONSENT AGENDA ITEMS
Item:	C. Recommendation to Approve 2016-2017 Final Staff Rosters for BCCS,
BCCHS, and MORCS	
Purpose:	Vote
Submitted by:	
Related Material:	16-17 YPICS Staff Roster BC.pdf
	16-17 YPICS Staff Roster Central.pdf
	16-17 YPICS Staff Roster HS.pdf

16-17 YPICS Staff Roster OR.pdf

2016 - 2017 Bert Corona Charter School Roster

#	Name	Room	Position	Email
1	Arce, Alejandra	5	Math & Science Teacher	msarce@coronacharter.org
2	Arreola, Joseph	1	Communications Teacher	mrarreola@coronacharter.org
3	Bravo, Nallely	14	5th Grade Teacher	msnallely@coronacharter.org
4	Campana, Thomas	13	ELA & Social Studies Teacher	mrcampana@coronacharter.org
5	Centofani, Daniel Bryan	15	Visual Art & Technology Teacher	mrcentofani@coronacharter.org
6	Espinoza, Tania	4	ELA & Social Studies Teacher	msespinoza@coronacharter.org
7	Garcia, Monica	6	Math Teacher	msgarcia@coronacharter.org
8	Matson, Kevin	8	English	mrmatson@coronacharter.org
9	Murphy, Allison	9	History	mrmurphy@coronacharter.org
10	Myers, Mariana	3	ELA & Social Studies Teacher	mscontreras@coronacharter.org
11	Pacas, Wilson	Outside	Physical Education Teacher	mrpacas@coronacharter.org
12	Preston, Sherri Yuko	Room A	SPED	mspreston@coronacharter.org
13	Rosas, Hector	Room A	Resource Specialist Teacher	mrrosas@coronacharter.org
14	Rubin, Joshua Aaron	7	Long Term Substitute	mrjrubin@coronacharter.org
15	Villegas, Heather	12	ELA & Social Studies Teacher	msvillegas@coronacharter.org
16	Yefet, Ortiz Victoria	11	Science Teacher	msyefet@coronacharter.org
17	Young, Zeahna Louise	2	ELA & Social Studies Teacher	msyoung@coronacharter.org

#	‡ Name	Room	Position	Email
1	Bradford, Ryan	Admin Office	Director of Instruction	mrbradford@coronacharter.org
2	2 Gamez, Diana	Admin Office	Director of Operations	msgamez@coronacharter.org
3	3 Takeyama, Kirk	Admin Office	Coordinator of School Climate and Cu	mrtakeyama@coronacharter.org

	# Name	Room	Position	Email
	1 Aguilar, Rosa	Main Office	Office Assistant	msaguilar@coronacharter.org
[2 Beal, Brandon		Social Welfare Intern	mrbeal@coronacharter.org

2016 - 2017 Bert Corona Charter School Roster

3	Canchola, Louis		Tech Assistant	mrcanchola@coronacharter.org
4	Contreras, Maria	Room A	SPED	msmcontreras@coronacharter.org
5	Castillo, Eileen	Main Office	Office Assistant	msecastillo@coronacharter.org
6	Davila, Vanessa		SPED Assistant	msdavila@coronacharter.org
7	Dickey, Bendetto		Tutor	mrdickey@coronacharter.org
8	Duran, Karen	Outside	Supervision Aide	msduran@coronacharter.org
9	Garcia, Eva		Social Welfare Intern	msegarcia@coronacharter.org
10	Gomez, Karol		Cheer Coach	msgomez@coronacharter.org
11	Gutierrez, Yvette	Admin Office	Office Assistant	msygutierrez@coronacharter.org
12	Heredia Nava, Anahi	Main Office	Office Assistant	msheredia@coronacharter.org
13	Holmes, Jefferey Dwight		Tutor	mrholmes@coronacharter.org
14	Landaverde, Claudia	Room A	SPED Assistant	mslandaverde@coronacharter.org
15	Madrigal, Leslie Bonal	Outside	Supervision Aide	msmadrigal@coronacharter.org
16	Napoli, Michael		Tech Assistant	mrnapoli@coronacharter.org
17	Ochoa, Vanessa		Social Welfare Intern	msochoa@coronacharter.org
18	Orozco, Diana	Main Office	Program Coordinator	dorozco@coronacharter.org
19	Osorio, Jahaira	Outside	Supervision Aide	msosorio@coronacharter.org
20	Palomarez, Diana	Main Office	Office Assistant	mspalomarez@coronacharter.org
21	Porcell, Matthew		Social Welfare Intern	mrporcell@coronacharter.org
22	Trejo, Rehab Sinai	Admin Office	Administion Assistant	mstrejo@coronacharter.org
23	Sabedra, David		Plant Manager	mrsabedra@coronacharter.org
24	Salmeron, Evelyn		Tutor	mssalmeron@coronacharter.org
25	Velazquez, Andrade Wendy		Tutor	msvelazquez@coronacharter.org
26	Villanueva, Josue		Supervision Aide	mrvillanueva@coronacharter.org
27	Zaheer, Sonia		Tutor	mszaheer@coronacharter.org

2016 - 2017 YPI Charter Schools Central Staff Roster

#	Name	Room	Position	Email
	Castrellon, Susan	Central	Coordinator of Compliance	scastrellon@ypics.org
1	Duenas, Ruben	Central	Chief Operations Officer	rduenas@ypics.org
2	Funk, Rita	Central	Coordinator of Social Skills Development	msfunk@coronacharter.org
3	Gachuzo, Elida	Central	Student Records	egachuzo@coronacharter.org
4	Guzman, Isis	Central	Coordinator of Afterschool Programs	iguzman@ypics.org
5	Harvey, Charles	Central	Director of Technology	charvey@ypics.org
6	King-Berg, Yvette	Central	Executive Director	ykingberg@ypics.org
7	Martinez, Maria	Central	Accounts Payable Clerk	msmmartinez@coronacharter.org
8	Myers, Kevin	Central	Director of Academic Achievement	mrmyers@ypics.org
9	Nutt, Vashon	Central	Director of Special Education	vnutt@ypics.org
10	Ruiz, Rommel	Central	Director of Marketing	rruiz@ypics.org
11	Zubia, Yesenia	Central	Accounts Payable and HR Coordinator	yzubia@ypics.org

2016 - 2017 YPI Valley Pubic Charter School Staff Roster

#	Name	Room	Position	Email
1	Carrol, James	Outside	Physical Education Teacher	mrcarroll@coronacharter.org
2	DeMorgoli, Ali		Long Term Substitute	msdemorgoli@coronacharter.org
3	Garcia, Nestor		Business Algebra I and II Teacher	mrgarcia@coronacharter.org
4	Gonzalez, Lizabet		College & Career Readiness Teacher	mslgonzalez@coronacharter.org
5	Lecomte, Veronique	Isabella	ELA Teacher	mslecomte@coronacharter.org
6	McCall, Grania		ELA Teacher	msmccall@coronacharter.org
7	Rothenay, Mark		Biology Teacher	mrrothenay@coronacharter.org
8	8 Soria, Christina		Teacher Associate - Spanish	mssoria@coronacharter.org
9	9 Strawn, April		Long-Term Substitute	msstrawn@coronacharter.org
	Wakefield, Erin		Special Education Teacher	mswakefield@coronacharter.org
10	Yabut, Mark		Math Teacher	mryabut@coronacharter.org

# Name	Room	Position	Email
1 Guzman, Isis	Office	Program Coordinator	msiguzman@coronacharter.org
2 Simonsen, Lorence	Office	Director of Operations	mrsimonsen@coronacharter.org

# Name	Room	Position	Email
1 Herrera, Jorge		Tutor	mrherrera@coronacharter.org
2 Medina, Robert	Outside	Supervision Aide	mrmedina@coronacharter.org
3 Rodriguez, Iliana	Main Office	Office Assistant	msrodriguez@coronacharter.org
4 Simonsen, Larry	Main Office	Director of Instrution/ Lead Administrator	mrsimonsen@coroncharter.org

2016 - 2017 Monsenor Oscar Romero Charter School Roster

#	Name	Room	Position	Email
1	Castillo, Jose	J100	Director of School Culture and Climate	jcastillo@romerocharter.org
2	Gamez, Karina	C100	Coordinator of Operations	kgamez@romerocharter.org
3	Zepeda, Freddy	C202	EL Coordinator	fzepeda@romerocharter.org

#	Name	Room	Position	Email
1	Archer, Jennifer	J204	English-Language Arts	msarcher@romerocharter.org
2	Ballard, Ryan	J200	RSP	mrballard@romerocharter.org
3	Brown, Denyale	J101	ELA/Social Studies	msbrown@romerocharter.org
4	Camacho, Reyna	J201	Social Studies	mscamacho@romerocharter.org
5	Duran, Paul	J104	Math/Science	mrduran@romerocharter.org
6	Guzman, Freddy	J105	Math/Science	mrguzman@romerocharter.org
7	Harry, Tanya	J103	ELA/Social Studies	msharry@romerocharter.org
8	Hicks, Chord	J100	Physical Education	mrhicks@romerocharter.org
9	Jaime, Christopher	J200	RSP	mrjaime@romerocharter.org
10	Long, Ainye	J205	Math	mslong@romerocharter.org
11	McKinzie, Margaret	J102	Math/Science	msmckinzie@romerocharter.org
12	Paredes, Angelica	J206	Science	msparedes@romerocharter.org
13	Perez, Juan Carlos	J106	Communications	mrperez@romerocharter.org
14	Rosenberg, Dave	J202	ELA	mrrosenberg@romerocharter.org
15	Smith, Erika	J207	Math/Science	mssmith@romerocharter.org
16	Tovar, Lorenzo	J203	Social Studies	mrtovar@romerocharter.org

# Na	ame	Room	Position	Email
1 Be	ernardino, Fabiola		Supervision Aide	msbernardino@romerocharter.org
2 Be	errios, Christian		Supervision Aide	mrberrios@romerocharter.org

2016 - 2017 Monsenor Oscar Romero Charter School Roster

3	Camacho, Billy		Supervision Aide	mrcamacho@romerocharter.org
4	Cruz, Maria		Breakfast Aide	mcruz@romerocharter.org
5	Garcia, Jessica	Office	Office Assistant	msgarcia@romerocharter.org
6	Garcia, Lorenso		Special Education Assistant	mrgarcia@romerocharter.org
7	Jimenez, Cynthia	Office	Parent Coordinator	cjimenez@romerocharter.org
8	Lopez, Abigail		Tutor	msalopez@romerocharter.org
9	Martin, Mildred	Office	Program Coordinator	mmartin@romerocharter.org
10	Ochoa, Andres	C202	Technology Assistant	mrochoa@romerocharter.org
11	Orellana, Laura		Social Welfare Intern	msorellana@romerocharter.org
12	Rodman, Zuleykha	J100	SCC Assistant	msrodman@romerocharter.org
13	Rodriguez, Sitlaly		Social Welfare Intern	mssrodtiguez@romerocharter.org
14	Rodriguez, Yesenia		Tutor	msyrodriguez@romerocharter.org
15	Sanchez, Celeste		Special Education Assistant	mssanchez@romerocharter.org
16	Vangevelde, Josephine		Social Welfare Intern	msvangevelde@romerocharter.org

Recommendation to Approve Slate of YPICS Board Officers for the 2016 - 2017 School Year

Section:V. ITEMS SCHEDULED FOR ACTIONItem:A. Recommendation to Approve Slate of YPICS Board Officers for the2016 - 2017 School YearVotePurpose:VoteSubmitted by:Board of Directors Information Sheet1.pdf



YPI Charter Schools Board of Directors

Board Member	Position	Phone Number	Address	Email
Eugene Straub	President	213-446-8221	815 N. El Centro Avenue, Los Angeles, CA 90038	gstraub99@gmail.com
Joseph Lucente	Treasurer	818-391-5423	17112 Minnehaha Street, Granada Hills, CA 91344	jlucente@fentoncharter.net
Sandra Mendoza	Secretary	310-499-6635	501 S. Bixel Street, Los Angeles, CA 90017	writeleo2@aol.com
Mary Keipp	Board Member	323-363-0739	757 Westwood Place, Los Angeles, CA 90095	mkeipp@oid.ucla.edu
Alex Reza	Board Member	661-645-0631	25024 Highspring Avenue, Newhall, CA 91321	<u>aareza@mac.com</u>
Carlos Vaquerano	Board Member	818-434-9118	1625 W. Olympic Blvd., Los Angeles, CA 90015	chvaquerano@salef.org
Jonathan Williams	Board Member	323-333-6751	4000 S. Main Street, Los Angeles, CA 90037	jwilliams@accelerated.org

Recommendation to Receive June 30, 2016 Unaudited Actual Reports for BCCS, BCCHS, and MORCS

V. ITEMS SCHEDULED FOR ACTION B. Recommendation to Receive June 30, 2016 Unaudited Actual Reports MORCS
Vote
Vole
YPI CS BOARD PACKET 2016-06.pdf
2016-06 YPICS FINANCIALS.xlsm
FY15.16 LAUSD UA YPI Public Charter High School 7598.pdf
FY15.16 LAUSD UAR Bert Corona Charter School (8054).pdf
FY15.16 LAUSD UAR Monsnr Oscar Romero(8196).pdf

Youth Policy Institute Charter Schools (YPICS) - Board Meeting - Agenda - Monday September 26, 2016 at 6:00 PM BEKT COKONA CHARTER SCHOOL - Financial Dashboard (June 2016)

KEY POINTS

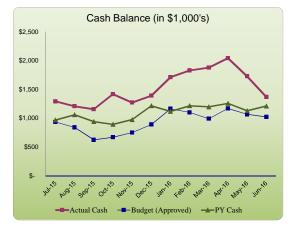
- P2 ADA is 362.54, Annual ADA is 361.61, and Unduplicated count of 88.49% •
- Revenue is above budget by \$1,151K mainly due to additional FY14-15 SB740 revenue, receipt of ٠ Education Effectiveness funding and higher than budgeted GEAR UP and School Climate funding (\$700K)
- Expenses are lower than budget by \$749K. GEAR UP and School Climate grant expenses are projected to be at least \$700K more than budgeted by June 30th. Additional expense is offset additional Other Federal Revenue.
- Overall, net income is \$583K which is \$402K better than budget.
- Cash on hand at June 30th was \$1,367K which represents 19.3%.

ADA Analysis							
Category	Actual through Month 10	Actual P2	Budgeted P2	Better/(Worse)	Prior Year P2		
Enrollment	371	370	370	0	365		
ADA %	97.2%	97.2%	96.5%	0.7%	97.5%		
Average ADA	361.61	362.54	357.05	5.49	358.76		

Annual: 361.61

Revenue & Expenses per ADA					
Category	Budget	Actual			
Revenue	18,673	19,957			
Revenue w/o Fundraising	18,645	21,484			
Expense	18,166	19,957			

		FY 15-16 YTD			FY 15-16 Actual				FY 15-16 Forecast without Federal grants				
INCOME STATEMENT			Variance		% of		% of	Variance		% of		% of	Variance
INCOME STATEMENT	Actual YTD	Budget YTD	B/(W)	Total Actual	Total	Total Budget	Total	B/(W)	Total Actual	Total	Total Budget	Total	B/(W)
LCFF	3,109,313	3,031,725	77,588	3,109,313	40%	3,031,725	45%	77,588	3,109,313	40%	3,031,725	45%	77,588
Federal Revenue	3,486,840	2,813,706	673,133	3,486,840	45%	2,813,706	42%	673,133	480,783	6%	492,396	7%	(11,613)
State Revenue	1,118,437	811,821	306,615	1,118,437	14%	811,821	12%	306,615	1,118,437	14%	811,821	12%	306,615
Other Local Revenue	74,093	0	74,093	74,093	1%	0	0%	74,093	74,093	1%	0	0%	74,093
Grants/Fundraising	29,828	10,000	19,828	29,828	0%	10,000	0%	19,828	29,828	0%	10,000	0%	19,828
TOTAL REVENUE	7,818,510	6,667,253	1,151,257	7,818,510		6,667,253		1,151,257	4,812,453		4,345,943		466,510
Certificated Salaries	1,017,680	1,174,137	156,457	1,017,680	14%	1,174,137	18%	156,457	946,172	13%	1,148,114	18%	201,942
Classified Salaries	598,748	534,654	(64,094)	598,748	8%	534,654	8%	(64,094)	553,969	8%	534,654	8%	(19,315)
Benefits	491,368	522,804	31,436	491,368	7%	522,804	8%	31,436	458,515	6%	504,789	8%	46,274
Student Supplies	976,092	692,698	(283,394)		13%	692,698	11%	(283,394)	630,612	9%	492,698	8%	(137,914)
Operating Expenses	3,497,512	2,910,424	(587,088)	3,497,512	48%	2,910,424	45%	(587,088)	970,226	13%	833,152	13%	(137,074)
Other	653,913	651,462	(2,451)	653,913	9%	651,462	10%	(2,451)	653,913	9%	651,462	10%	(2,451)
TOTAL EXPENSES	7,235,314	6,486,179	(749,135)	7,235,314		6,486,179		(749,135)	4,213,408		4,164,869		(48,540)
INCOME / (LOSS)	583,196	181,075	402,122	583,196		181,075		402,122	599,045		181,075		417,971



Key Performance Indicators

2015-16 ADA & Enrollment

P1: 365.64

Sep-15

AU9-15 Enrollment Oct-15 Nov-15

Actual ADA

ADA vs. Budget

380

370

360

350 340

330 320

310 300 Jul-15

Net Income / (Loss)

Cash on Hand

Year End Cash

Jan-16

Feb-16 Mar-16 Apr-16

Budget ADA Average ADA

Dec-15

P2:362.54

Y/E Cash Balance					
Actual	Variance				
1,366,956	1,020,299	346,657			

Balance Sheet	6/30/2015	5/31/2016	6/30/2016 Actual	Notes
Assets				
Cash Accounts Receivable Due From Others Other Assets Net Fixed Assets	1,210,056 867,185 (0) 42,570 652,689	1,725,050 0 26,292 624,609	1,366,956 816,916 2,773 42,469 734,336	
Total Assets Liabilities A/P & Payroll Due to Others Deferred Revenue Total Debt	2,772,500 534,829 28,112 54,784 6,400	2,375,951 16,440 26,629 54,784 2,755	2,963,449 190,876 39,159 0 1,844	
Total Liabilities Equity Beginning Fund Bal. Net Income/(Loss) Total Equity	624,125 1,863,343 285,031 2,148,374	100,607 2,148,374 126,970 2,275,344	231,879 2,148,374 583,196 2,731,571	
Total Liabilities & Equity	2,772,500	2,375,951	2,963,449	
Available Line of Credit				
Days Cash on Hand	96	93	71	> 45 days is good
			400/	

26%

19%

26%

Cash Reserve %

E_XED

Excellent education through charter schools



BERT CORONA CHARTER SCHOOL Financial Analysis June 2016

Net Income

BERT CORONA CHARTER SCHOOL has achieved a net income of \$583K in FY15-16 compared to \$181K in the board approved budget. Reasons for this positive \$402K variance are explained below in the Income Statement section of this analysis.

Balance Sheet

As of June 30, 2016, the school's cash balance was \$1,367K, which represents a 19.3% reserve.

As of December 31, 2015, the Accounts Receivable balance was \$817K, which represents revenue earned in FY15-16 earned revenue but not receive as June 30, 2016.

As of June 30, 2016, the Accounts Payable balance, including payroll liabilities, totaled \$191K, compared to \$16K in the prior month.

As of June 30, 2016, BCCS had a zero debt balance.

Income Statement

Revenue

Total revenue for FY15-16 is \$7,819K, which is \$1,151K or 17% over budgeted revenue of \$6,667K.

Object Code 8297 – Other Federal Revenue is above budget by \$685K due to additional expenses for GEAR UP and School Climate Grants of \$685K.

Object Code 8591 – SB 740 Revenue is above budget by \$208K due to under accrual for FY14-15 and additional expenses reimbursed in FY15-16. It is offset by higher Vendor Repair cost by \$47K.

Object Code 8599 – Other State Revenue is above budget by \$82K due to receipt of Educator Effectiveness grant (\$27K) and Prop 39 Clean Energy grant (\$55K).

Object Code 8690 – Other Local Revenue is above budget by \$52K due to receipt of Microsoft Vouchers and STEP grants from Option 3.

Expenses

Total expenses for FY15-16 are \$7,235K, which is \$749K or 12% over budgeted expenditures of \$6,486K.

Object Code 1110 and 2100 – Teacher salaries are lower than budgeted by \$209K while Instructional Aid salaries are higher than budget by \$38K due to reclassification of non-

This report will discuss revenue and expenditure variances from the Board-approved budget that are above \$20,000 and 10%.

Excellent education through charter schools



certificated teachers to Object code 2100. Lower teacher salaries are offset by the higher cost for substitute services (Object 5851 - \$40K over budget)

Student Supplies – Student Supplies expense are higher than budgeted by \$137K additional computer purchases authorized by the board at the May board meeting.

Variances due to GEAR UP and School Climate changes -

Certificated Salaries - \$45K Classified Salaries - \$45K Employee Benefits - \$15K Supplies - \$145K Travel – \$55K Field Trips – \$42K Consultants - \$345K

ADA

Budgeted average ADA for FY15-16 is 357.05 based on an enrollment of 370 and a 96.5% attendance rate.


The forecast assumes an ADA of 362.54 based on an enrollment of 370 and a 97.2% attendance rate.

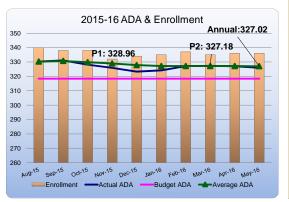
In Month 10, ADA was 360.32 with 371 students enrolled at the end of the month and a 97% ADA rate.

Average ADA for the year (through Month 10) is 361.61 (a 97.2% ADA rate for the year to date).

This report will discuss revenue and expenditure variances from the Board-approved budget that are above \$20,000 and 10%.

Youth Policy Institute Charter Schools (YPICS) - Board Meeting - Agenda - Monday September 26, 2016 at 6:00 PM MONSENUK USCAR KOVIEKU CHARTER SCHOOL - Financial Dashboard (June 2016)





- KEY POINTS
- P2 ADA is 327.18, Annual is 327.02 and Unduplicated count is 97.96%
- Revenue is above budget by \$161K.

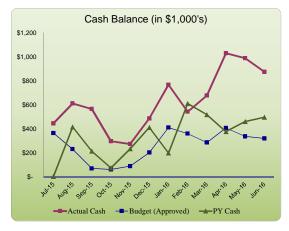
٠

- Expenses are below budget by \$171K.
- Overall, net income is \$452K which is \$332K higher than budget.
- Cash on hand at year-end was \$874K which represents 24.6% reserve.

ADA Analysis							
Category	Actual through Month 10	Actual P2	Budgeted P2	Better/(Worse)	Prior Year P2		
Enrollment	336	335	330	5	312		
ADA %	97.4%	97.4%	96.5%	0.9%	97.2%		
Average ADA	327.02	327.18	318.45	8.73	301.68		

Revenue & Expenses per ADA					
Category	Budget	Actual			
Revenue	12,132	10,918			
Revenue w/o Fundraising	12,085	12,270			
Expense	11,755	10,918			

		FY 15-16 YTD				FY 15-16 Actual			FY 14-15 A	ctual	FY 13-14 A	Actual
INCOME STATEMENT	Actual YTD	Budget YTD	Variance B/(W)	Total Actual	% of Total	Total Budget	% of Total	Variance B/(W)	14-15	% of Total	13-14	% of Total
LCFF Federal Revenue State Revenue Other Local Revenue Grants/Fundraising	2,853,836 519,686 587,041 53,991 9,585	2,780,990 484,633 568,196 14,500 15,000	72,846 35,053 18,845 39,491 (5,415)	2,853,836 519,686 587,041 53,991 9,585	71% 13% 15% 1% 0%	2,780,990 484,633 568,196 14,500 15,000	72% 13% 15% 0% 0%	72,846 35,053 18,845 39,491 (5,415)	2,273,172 482,999 592,525 90,409 14,500	66% 14% 17% 3% 0%	1,089,581 201,627 131,167 3,983 30,000	75% 14% 9% 0% 2%
TOTAL REVENUE	4,024,140	3,863,319	160,821	4,024,140		3,863,319		160,821	3,453,605		1,456,359	
Certificated Salaries Classified Salaries Benefits Student Supplies Operating Expenses Other	956,919 527,426 440,695 462,042 733,504 451,400	1,019,627 545,127 435,327 478,772 794,497 469,933	62,708 17,701 (5,368) 16,730 60,993 18,533	956,919 527,426 440,695 462,042 733,504 451,400	27% 15% 12% 13% 21% 13%	1,019,627 545,127 435,327 478,772 794,497 469,933	27% 15% 12% 13% 21% 13%	62,708 17,701 (5,368) 16,730 60,993 18,533	942,337 404,835 374,857 423,163 697,806 367,960	29% 13% 12% 13% 22% 11%	505,794 167,841 130,128 121,249 390,588 108,334	36% 12% 9% 9% 27% 8%
TOTAL EXPENSES	3,571,986	3,743,283	171,297	3,571,986		3,743,283		171,297	3,210,957		1,423,935	
INCOME / (LOSS)	452,153	120,035	332,118	452,153		120,035		332,118	242,648		32,424	



Y/E Cash Balance					
Actual	Variance				
873,809	319,293	554,517			

Balance Sheet	6/30/2015	5/31/2016	6/30/2016 Actual	Notes
Assets			710100	
Cash Accounts Receivable Due From Others Other Assets Net Fixed Assets	495,616 385,392 51,333 28,503 1,460,177	987,142 62,959 364 1,315 1,471,192	873,809 432,308 16,422 28,610 1,489,468	
Total Assets Liabilities A/P & Payroll Due to Others Deferred Revenue Total Debt	2,421,021 103,826 112,991 54,444 704,139	2,522,971 15,975 99,956 61,617 704,139	2,840,617 143,949 25,571 60,327 712,996	
Total Liabilities Equity Beginning Fund Bal. Net Income/(Loss) Total Equity	975,400 1,202,972 242,648 1,445,620	881,689 1,445,620 195,663 1,641,282	942,844 1,445,620 452,153 1,897,773	
Total Liabilities & Equity	2,421,020	2,522,971	2,840,617	
Available Line of Credit Days Cash on Hand	57	99	90	> 45 days is good
Cook December 0/	4.00/	070/	050/	

27%

25%

16%

Cash Reserve %

ExED

Excellent education through charter schools



MONSENOR OSCAR ROMERO CHARTER SCHOOL Financial Analysis June 2016

Net Income

MONSENOR OSCAR ROMERO CHARTER SCHOOL has achieved a net income of \$452K in FY15-16 compared to \$120K in the board approved budget. Reasons for this positive \$332K variance are explained below in the Income Statement section of this analysis.

Balance Sheet

As of June 30, 2016, the school's cash balance was \$874K. By June 30, 2016, the school's cash balance is projected to be \$874K, which represents a 24.6% reserve.

As of June 30, 2016, the Accounts Receivable balance was \$432K, up from \$63K in the previous month, due to the FY6 revenue earned but not received as of 06/30/16.

As of June 30, 2016, the Accounts Payable balance, including payroll liabilities, totaled \$144K, compared to \$16K in the prior month.

As of June 30, 2016, MORCS had a debt balance of \$713K. The total amount of debt represents a portion of Prop 1D that will need to be repaid starting one year after the project is complete.

Income Statement

Revenue

Total revenue for FY15-16 is \$4,024K, which is \$161K or 4% over budgeted revenue of \$3,863K.

LCFF Revenue – LCFF revenue is higher than budgeted by \$73K due to higher ADA.

Federal Revenue – Federal revenue is higher than budgeted by \$37K due to higher Title I allocation and higher Nutrition Reimbursement rates.

Expenses

Total expenses for FY15-16 are \$3,572K, which is \$171K or 5% under budgeted expenditures of \$3,743K.

Object Code 4400 – Non-Capital Equipment is \$75K due to additional computer purchases authorized by the board at the last meeting.

Object Code 5620 – Rent cost is \$22K below budget based on the actual Prop 39 amount.

Object Code 5851 – Instructional Consultants cost is \$38K below budget due to reduction of ASES grant and lower SPED expenses.

This report will discuss revenue and expenditure variances from the Board-approved budget that are above \$12,000 and 10%.

Excellent education through charter schools



ADA

Budgeted average ADA for FY15-16 is 318.45 based on an enrollment of 330 and a 96.5% attendance rate.

The forecast assumes an ADA of 327.18 based on an enrollment of 335 and a 97.4% attendance rate.


In Month 10, ADA was 325.89 with 336 students enrolled at the end of the month and a 97% ADA rate.

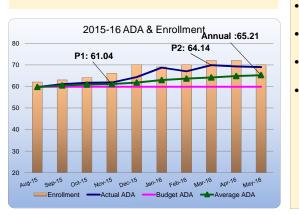
Average ADA for the year (through Month 10) is 327.02 (a 97.4% ADA rate for the year to date).

This report will discuss revenue and expenditure variances from the Board-approved budget that are above \$12,000 and 10%.

Youth Policy Institute Charter Schools (YPICS) - Board Meeting - Agenda - Monday September 26, 2016 at 6:00 PM YPI valley Public Charter School - Financial Dashboard (June 2016)

٠



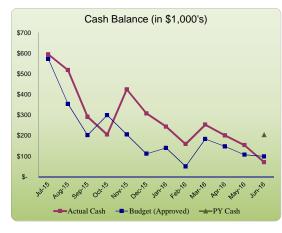


- **KEY POINTS**
- P2 ADA is 64.14, Annual ADA is 65.21, and Unduplacated count of 90.63%
- Revenue is higher than budget by \$78K.
- Expenses are higher than budget by \$53K. •
- Overall, net income is \$165K which is \$25K better than budget.
- Cash on hand at 06/30/16 was \$71K which represents a 5.1% reserve. Next year cash flow will • require borrowing from Bert Corona during the first half of the year.

ADA Analysis								
Category	Actual through Month 10	Actual P2	Budgeted P2	Better/(Worse)	Prior Year P2			
Enrollment	70	72	63	9	N/A			
ADA %	96.4%	96.6%	95.0%	1.6%	N/A			
Average ADA	65.21	64.14	59.85	4.29	N/A			

Revenue & Expenses per ADA						
Category	Budget	Actual				
Revenue	24,787	21,774				
Revenue w/o Fundraising	20,610	20,403				
Expense	22,441	21,774				

FY 15-16 YTD				FY 15-16 Actual					FY 14-15 Actual	
INCOME STATEMENT	Actual YTD	Budget YTD	Variance B/(W)	Total Actual	% of Total	Total Budget	% of Total	Variance B/(W)	14-15	% of Total
LCFF Federal Revenue State Revenue Other Local Revenue Grants/Fundraising	676,748 572,345 52,387 7,061 253,098	627,224 553,371 48,385 4,536 250,000	49,524 18,974 4,002 2,525 3,098	676,748 572,345 52,387 7,061 253,098	43% 37% 3% 0% 16%	627,224 553,371 48,385 4,536 250,000	42% 37% 3% 0% 17%	49,524 18,974 4,002 2,525 3,098	0 51,622 0 0 0	0% 100% 0% 0%
TOTAL REVENUE	1,561,639	1,483,517	78,122	1,561,639		1,483,517		78,122	51,622	
Certificated Salaries Classified Salaries Benefits Student Supplies Operating Expenses Other	357,546 176,570 141,881 423,457 200,968 96,050	435,868 134,282 156,175 276,787 235,988 103,986	78,322 (42,288) 14,294 (146,670) 35,020 7,937	357,546 176,570 141,881 423,457 200,968 96,050	26% 13% 10% 30% 14% 7%	435,868 134,282 156,175 276,787 235,988 103,986	32% 10% 12% 21% 18% 8%	78,322 (42,288) 14,294 (146,670) 35,020 7,937	31,453 14,383 5,784 4,784 8,357 22	49% 22% 9% 7% 13% 0%
TOTAL EXPENSES	1,396,471	1,343,086	(53,386)	1,396,471		1,343,086		(53,386)	64,783	
INCOME / (LOSS)	165,168	140,431	24,736	165,168		140,431		24,736	(13,162)	



Y/E Cash Balance					
Actual	Variance				
70,646	98,818	(28,171)			

Balance Sheet	6/30/2015	5/31/2016	6/30/2016 Actual	Notes
Assets				
Cash Accounts Receivable Due From Others Other Assets Net Fixed Assets	204,311 0 (56) 0 1,301	153,402 0 (311) 9,349 63,902	70,646 317,267 (0) 19,000 67,904	
Total Assets	205,557	226,342	474,816	
Liabilities A/P & Payroll Due to Others Deferred Revenue Total Debt	17,215 0 201,503 0	5,611 0 0 200,002	109,152 13,656 0 200,002	
Total Liabilities	218,718	205,613	322,810	
Equity Beginning Fund Bal. Net Income/(Loss) Total Equity	0 (13,162) (13,162)	<mark>(13,162)</mark> 33,891 20,730	<mark>(13,162)</mark> 165,168 152,006	
Total Liabilities & Equity	205,557	226,342	474,816	
Available Line of Credit			10	
Days Cash on Hand Cash Reserve %	1,152 315%	43 12%	19 5%	> 45 days is good

ExED

Excellent education through charter schools



YPI Valley Public Charter School Financial Analysis June 2016

Net Income

YPI Valley Public Charter School has achieved a net income of \$165K in FY15-16 compared to \$140K in the board approved budget. Reasons for this positive \$25K variance are explained below in the Income Statement section of this analysis.

Balance Sheet

As of June 30, 2016, the school's cash balance was \$71K, which represents a 5.1% reserve.

As of June 30, 2016, the Accounts Receivable balance was \$317K.

As of June 30, 2016, the Accounts Payable balance, including payroll liabilities, totaled \$109K, compared to \$6K in the prior month.

As of June 30, 2016, YPI VPCS had a debt balance of \$200K compared to \$200K in the prior month.

Income Statement

Revenue

Total revenue for FY15-16 is \$1,562K, which is \$78K or 5% over budgeted revenue of \$1,484K.

Expenses

Total expenses for FY15-16 are \$1,396K, which is \$53K or 4% over budgeted expenditures of \$1,343K.

Object Code 1110 and 2100 – Teacher salaries are lower than budgeted by \$107K while Instructional Aid salaries are higher than budget by \$48K due to reclassification of non-certificated teachers to Object code 2100

Supplies – Supplies expenditures are higher than budgeted by \$147K which is offset by lower expenses for Non-Instructional consultants of \$25K and Dues & Memberships of \$11K.

ADA

Budgeted average ADA for FY15-16 is 59.85 based on an enrollment of 63 and a 95.0% attendance rate.

The forecast assumes an ADA of 64.14 based on an enrollment of 72 and a 96.6% attendance rate.

In Month 10, ADA was 68.89 with 70 students enrolled at the end of the month and a 96% ADA rate.

This report will discuss revenue and expenditure variances from the Board-approved budget that are above \$8,000 and 10%.



Average ADA for the year (through Month 10) is 65.21 (a 96.4% ADA rate for the year to date).

This report will discuss revenue and expenditure variances from the Board-approved budget that are above \$8,000 and 10%.

YPI Charter Schools Check Register From 6/1/2016 to 6/30/2016

Vendor Name	Check Number	Effective Date Transaction Description	Check Amount MGT Code
BERT CORONA CHARTER SCHOOL	300906	6/6/2016 System Generated Check/Voucher	1,000,000.00 BC
WELLS FARGO	06/10/16 - ED	6/10/2016 R. DUENAS AUTOMATIC PAYMENT	4,515.49 BC
WELLS FARGO	06/10/16 - ED1	6/10/2016 Y. KING-BERG AUTOMATIC PAYMENT	6,843.78 BC
WELLS FARGO	06/28/16 - ED	6/28/2016 R. DUENAS AUTOMATIC PAYMENT	5,701.93 BC 5,941.18 BC
WELLS FARGO WELLS FARGO	06/28/16 - ED1 06/29/16 - ED	6/28/2016 Y. KING-BERG AUTOMATIC PAYMENT 6/29/2016 R. DUENAS AUTOMATIC PAYMENT	5,838.88 BC
4PCTECHS, INC	302940	6/30/2016 System Generated Check/Voucher	1,500.00 BC
7 LAYER IT SOLUTIONS, INC.	302822	6/3/2016 System Generated Check/Voucher	548.80 BC
7 LAYER IT SOLUTIONS, INC.	302822	6/3/2016 System Generated Check/Voucher	89.60 HS
7 LAYER IT SOLUTIONS, INC.	302822	6/3/2016 System Generated Check/Voucher	481.60 OR
A G BUILDERS & DEVELOPMENT	302942	6/30/2016 System Generated Check/Voucher	4,450.00 BC
ADAM BRUNO	302949	6/30/2016 System Generated Check/Voucher	1,220.00 BC
ADAM BRUNO	302949	6/30/2016 System Generated Check/Voucher	600.00 HS
AFLAC WORLDWIDE HEAD QUARTERS	302823	6/3/2016 System Generated Check/Voucher	746.56 BC
AFLAC WORLDWIDE HEAD QUARTERS	302823	6/3/2016 System Generated Check/Voucher	579.14 CA
AFLAC WORLDWIDE HEAD QUARTERS AFLAC WORLDWIDE HEAD QUARTERS	302823 302941	6/3/2016 System Generated Check/Voucher 6/30/2016 System Generated Check/Voucher	945.26 OR 34.63 HS
AFLAC WORLDWIDE HEAD QUARTERS	302941	6/30/2016 System Generated Check/Voucher	856.03 OR
AMERICANA CHARTER SERVICES	302824	6/3/2016 System Generated Check/Voucher	700.00 HS
ANGELICA PAREDES	302862	6/7/2016 System Generated Check/Voucher	500.00 OR
ANJELICA ALVAREZ	302863	6/15/2016 System Generated Check/Voucher	86.55 BC
ANTHONY AVELAR	302818	6/3/2016 System Generated Check/Voucher	229.00 BC
APPLE INC.	302894	6/23/2016 System Generated Check/Voucher	33,447.62 BC
APPLE INC.	302943	6/30/2016 System Generated Check/Voucher	52,754.01 BC
APPLE INC.	302943	6/30/2016 System Generated Check/Voucher	2,598.48 HS
APPLE INC.	302943	6/30/2016 System Generated Check/Voucher	33,447.62 OR
AQUARIUM OF THE PACIFIC	302895	6/23/2016 System Generated Check/Voucher	375.00 BC
AT&T	302864	6/15/2016 System Generated Check/Voucher	164.71 OR
AT&T MOBILITY	302825	6/3/2016 System Generated Check/Voucher	463.15 BC
AT&T MOBILITY	302825	6/3/2016 System Generated Check/Voucher	534.30 CA
AT&T MOBILITY AT&T MOBILITY	302825 302825	6/3/2016 System Generated Check/Voucher	184.57 HS 347.92 OR
BELLEVUE SCHOOL DISTRICT	302944	6/3/2016 System Generated Check/Voucher 6/30/2016 System Generated Check/Voucher	850.00 HS
BESTWAY SANDWICHES INC	302881	6/15/2016 System Generated Check/Voucher	6,378.00 HS
BESTWAY SANDWICHES INC	302881	6/15/2016 System Generated Check/Voucher	13,585.85 OR
BESTWAY SANDWICHES INC	302925	6/23/2016 System Generated Check/Voucher	14,045.60 OR
BESTWAY SANDWICHES INC	302969	6/30/2016 System Generated Check/Voucher	16,911.15 BC
BETTER 4 YOU MEALS, INC.	302826	6/3/2016 System Generated Check/Voucher	19,155.27 BC
BETTER 4 YOU MEALS, INC.	302826	6/3/2016 System Generated Check/Voucher	3,967.26 HS
BETTER 4 YOU MEALS, INC.	302865	6/15/2016 System Generated Check/Voucher	18,308.80 OR
BETTER 4 YOU MEALS, INC.	302896	6/23/2016 System Generated Check/Voucher	4,111.30 HS
BETTER 4 YOU MEALS, INC.	302896	6/23/2016 System Generated Check/Voucher	18,179.86 OR
BETTER 4 YOU MEALS, INC.	302945	6/30/2016 System Generated Check/Voucher	20,133.69 BC
BROOKS TRANSPORTATION INC	302898	6/23/2016 System Generated Check/Voucher	350.00 BC
BROOKS TRANSPORTATION INC	302899	6/23/2016 System Generated Check/Voucher	2,500.00 BC
BROOKS TRANSPORTATION INC BROOKS TRANSPORTATION INC	302946 302947	6/30/2016 System Generated Check/Voucher 6/30/2016 System Generated Check/Voucher	350.00 BC 350.00 BC
BROOKS TRANSPORTATION INC	302947	6/30/2016 System Generated Check/Voucher	350.00 BC
BUGS A TO Z PEST SERVICES INC	302827	6/3/2016 System Generated Check/Voucher	135.00 BC
C & M TOPSOIL, INC.	302939	6/29/2016 System Generated Check/Voucher	2,231.23 BC
CA DEPARTMENT OF EDUCATION	302901	6/23/2016 System Generated Check/Voucher	11,200.00 OR
CAL BLEND SOILS, INC.	302867	6/15/2016 System Generated Check/Voucher	801.15 BC
CDW GOVERNMENT, INC.	302902	6/23/2016 System Generated Check/Voucher	925.41 BC
CHARTER LIFE	302900	6/23/2016 System Generated Check/Voucher	25,276.85 BC
CHARTER LIFE	302900	6/23/2016 System Generated Check/Voucher	9,331.36 CA
CHARTER LIFE	302900	6/23/2016 System Generated Check/Voucher	7,955.80 HS
CHARTER LIFE	302900	6/23/2016 System Generated Check/Voucher	22,956.67 OR
CHARTER LIFE	302951	6/30/2016 System Generated Check/Voucher	20,641.66 BC
	302951	6/30/2016 System Generated Check/Voucher	8,975.51 CA
CHARTER LIFE CHARTER LIFE	302951 302951	6/30/2016 System Generated Check/Voucher 6/30/2016 System Generated Check/Voucher	9,571.50 HS 22,838.42 OR
CORE INNOVATE, INC.	302951	6/6/2016 System Generated Check/Voucher	1,000.00 BC
CORE INNOVATE, INC.	302952	6/30/2016 System Generated Check/Voucher	6,755.00 BC
DENYALE BROWN	302952	6/15/2016 System Generated Check/Voucher	73.00 OR
DIANA GAMEZ	302869	6/15/2016 System Generated Check/Voucher	346.08 BC
DIRECTED	302828	6/3/2016 System Generated Check/Voucher	8,977.00 BC
DIRECTED	302868	6/15/2016 System Generated Check/Voucher	3,766.33 BC
DIRECTED	302903	6/23/2016 System Generated Check/Voucher	3,617.00 BC
DIRECTED	302903	6/23/2016 System Generated Check/Voucher	2,030.00 HS
DIRECTED	302953	6/30/2016 System Generated Check/Voucher	1,168.00 HS
DOWNTOWN MINI WAREHOUSE, LLP	302829	6/3/2016 System Generated Check/Voucher	350.00 OR
DOWNTOWN MINI WAREHOUSE, LLP	302904	6/23/2016 System Generated Check/Voucher	350.00 OR
EDUCATION PIONEERS	302955	6/30/2016 System Generated Check/Voucher	3,500.00 BC
ERICK GUZMAN	302909	6/23/2016 System Generated Check/Voucher	12.00 BC
EXED	302813	6/1/2016 System Generated Check/Voucher	17,426.36 CA
EXED	302956	6/30/2016 System Generated Check/Voucher	17,387.28 CA
FIRST STUDENT, INC. FRANCISCO TOPETE	302905 302848	6/23/2016 System Generated Check/Voucher 6/3/2016 System Generated Check/Voucher	15,212.00 OR 1,180.00 BC
FRANCISCO TOPETE	302884	6/15/2016 System Generated Check/Voucher	1,056.00 BC
FRANCISCO TOPETE	302933	6/23/2016 System Generated Check/Voucher	1,083.50 BC
	502755	C/20/2010 System Ochorated Check/ VOULIE	1,000.00 BC

YPI Charter Schools Check Register From 6/1/2016 to 6/30/2016

Vendor Name	Check Number	Effective Date Transaction Description	Check Amount MGT Code
FREDDY ZEPEDA FRONTIER	302856 302830	6/3/2016 System Generated Check/Voucher 6/3/2016 System Generated Check/Voucher	483.99 OR 209.56 BC
FRONTIER	302906	6/23/2016 System Generated Check/Voucher	209.04 BC
GREEN ECONOME	302938	6/24/2016 System Generated Check/Voucher	117,088.30 BC
GREEN WORKS DEVELOPMENT	302908	6/23/2016 System Generated Check/Voucher	1,551.00 BC
GREEN WORKS DEVELOPMENT	302937	6/24/2016 System Generated Check/Voucher	4,061.00 BC
GREEN WORKS DEVELOPMENT	302957	6/30/2016 System Generated Check/Voucher	4,700.00 BC
HD SUPPLY FACILITIES MAINTENANCE, LTD.	302831 302870	6/3/2016 System Generated Check/Voucher	22.62 BC 47.61 BC
HD SUPPLY FACILITIES MAINTENANCE, LTD. HOME DEPOT CREDIT SERVICES	302870	6/15/2016 System Generated Check/Voucher 6/3/2016 System Generated Check/Voucher	640.96 BC
HOME DEPOT CREDIT SERVICES	302832	6/3/2016 System Generated Check/Voucher	89.65 HS
HOME DEPOT CREDIT SERVICES	302832	6/3/2016 System Generated Check/Voucher	67.27 OR
HOME DEPOT CREDIT SERVICES	302871	6/15/2016 System Generated Check/Voucher	311.05 BC
HOME DEPOT CREDIT SERVICES	302871	6/15/2016 System Generated Check/Voucher	65.60 HS
HOME DEPOT CREDIT SERVICES	302871	6/15/2016 System Generated Check/Voucher	70.57 OR
HOME DEPOT CREDIT SERVICES	302958	6/30/2016 System Generated Check/Voucher	409.24 BC
IMPACT CANINE SOLUTIONS ING	302872 302814	6/15/2016 System Generated Check/Voucher 6/1/2016 System Generated Check/Voucher	180.00 BC 162.00 BC
ING	302814	6/1/2016 System Generated Check/Voucher	150.00 OR
ING	302873	6/15/2016 System Generated Check/Voucher	412.00 BC
ING	302873	6/15/2016 System Generated Check/Voucher	150.00 OR
ING	302959	6/30/2016 System Generated Check/Voucher	162.00 BC
ING	302959	6/30/2016 System Generated Check/Voucher	150.00 OR
INSTITUTE FOR EXCELLENCE IN WRITING	302833	6/3/2016 System Generated Check/Voucher	3,020.00 OR
ITSAVVY LLC	302874	6/15/2016 System Generated Check/Voucher	2,062.76 BC
	302910	6/23/2016 System Generated Check/Voucher	2,578.45 OR
ITSAVVY LLC ITSAVVY LLC	302960 302960	6/30/2016 System Generated Check/Voucher 6/30/2016 System Generated Check/Voucher	1,518.37 BC 24,424.10 HS
J.A.C.C	302900	6/23/2016 System Generated Check/Voucher	8,500.00 BC
JAQUELINE MORA	302819	6/3/2016 System Generated Check/Voucher	229.00 BC
JENNIFER I. OBANDO-SALGUERO	302877	6/15/2016 System Generated Check/Voucher	800.00 BC
JENNIFER I. OBANDO-SALGUERO	302877	6/15/2016 System Generated Check/Voucher	1,000.00 HS
JENNIFER I. OBANDO-SALGUERO	302877	6/15/2016 System Generated Check/Voucher	1,700.00 OR
JULIAN TREVES	302885	6/15/2016 System Generated Check/Voucher	3,000.00 CA
KELLY PAPER	302834	6/3/2016 System Generated Check/Voucher	714.35 BC
KELLY PAPER	302875 302912	6/15/2016 System Generated Check/Voucher	444.32 OR
KELLY PAPER KEVIN MYERS	302912	6/23/2016 System Generated Check/Voucher 6/30/2016 System Generated Check/Voucher	226.15 BC 41.23 BC
KEVIN MYERS	302963	6/30/2016 System Generated Check/Voucher	36.57 OR
KIRK TAKEYAMA	302883	6/15/2016 System Generated Check/Voucher	56.63 BC
KIRK TAKEYAMA	302929	6/23/2016 System Generated Check/Voucher	115.53 BC
LA DEPT. OF WATER AND POWER	302835	6/3/2016 System Generated Check/Voucher	3,175.98 BC
LA DEPT. OF WATER AND POWER	302836	6/3/2016 System Generated Check/Voucher	1,369.96 BC
LA DEPT. OF WATER AND POWER	302913	6/23/2016 System Generated Check/Voucher	1,022.68 BC
LA DEPT. OF WATER AND POWER	302914	6/23/2016 System Generated Check/Voucher	3,551.64 BC
LAKESHORE LEARNING MATERIALS	302876 302971	6/15/2016 System Generated Check/Voucher 6/30/2016 System Generated Check/Voucher	61.45 BC 302.20 HS
LOS ANGELES BATTLESHIP USS IOWA MUSEUM	302815	6/1/2016 System Generated Check/Voucher	920.00 BC
LOS ANGELES COUNTY OFFICE OF EDUCATION	06/30/16 - STRS	6/30/2016 06/16 - FY15/16 - STRS PAYMENT	14,272.24 BC
LOS ANGELES COUNTY OFFICE OF EDUCATION	06/30/16 - STRS	6/30/2016 06/16 - FY15/16 - STRS PAYMENT	4,938.72 CA
LOS ANGELES COUNTY OFFICE OF EDUCATION	06/30/16 - STRS	6/30/2016 06/16 - FY15/16 - STRS PAYMENT	6,422.14 HS
LOS ANGELES COUNTY OFFICE OF EDUCATION	06/30/16 - STRS	6/30/2016 06/16 - FY15/16 - STRS PAYMENT	20,683.31 OR
LOS ANGELES UNIFIED SCHOOL DISTRICT	302889	6/17/2016 System Generated Check/Voucher	5,006.84 BC
LUIS AYALA	302890	6/20/2016 System Generated Check/Voucher	700.00 BC
MAC TO SCHOOL MAC TO SCHOOL	302961	6/30/2016 System Generated Check/Voucher 6/30/2016 System Generated Check/Voucher	65,269.20 BC
MAC TO SCHOOL MAJOR METROPOLITAN SECURITY	302961 302837	6/3/2016 System Generated Check/Voucher	19,414.08 HS 260.00 BC
MAJOR METROPOLITAN SECURITY	302915	6/23/2016 System Generated Check/Voucher	505.00 BC
MANUEL ZAVALA ALVAREA	302962	6/30/2016 System Generated Check/Voucher	88.60 HS
MASERGY CLOUD COMMUNICATIONS, INC	302897	6/23/2016 System Generated Check/Voucher	284.09 BC
MASERGY CLOUD COMMUNICATIONS, INC	302897	6/23/2016 System Generated Check/Voucher	28.53 HS
MASERGY CLOUD COMMUNICATIONS, INC	302897	6/23/2016 System Generated Check/Voucher	359.07 OR
	302838	6/3/2016 System Generated Check/Voucher	44.25 BC
MEDIEVAL TIMES	302888	6/15/2016 System Generated Check/Voucher	1,131.25 BC 4,816.00 CA
METROENG ELECTRIC SERVICE MIKE CRASE	302891 302857	6/20/2016 System Generated Check/Voucher 6/3/2016 System Generated Check/Voucher	4,816.00 CA 118.60 BC
MIKE CRASE	302858	6/3/2016 System Generated Check/Voucher	5,884.78 BC
MIKE CRASE	302859	6/3/2016 System Generated Check/Voucher	1,382.56 BC
NCCEP	302892	6/21/2016 System Generated Check/Voucher	26,659.00 BC
NEOFUNDS BY NEOPOST	302839	6/3/2016 System Generated Check/Voucher	100.00 BC
NEOFUNDS BY NEOPOST	302839	6/3/2016 System Generated Check/Voucher	208.46 OR
OFFICE 360	302820	6/3/2016 System Generated Check/Voucher	87.18 BC
OFFICE 360	302840	6/3/2016 System Generated Check/Voucher	108.98 BC
OFFICE 360 OFFICE 360	302919 302965	6/23/2016 System Generated Check/Voucher 6/30/2016 System Generated Check/Voucher	11,120.49 BC 7,673.87 BC
OPPENHEIMERFUNDS SERVICES	302905	6/1/2016 System Generated Check/Voucher	50.00 BC
OPPENHEIMERFUNDS SERVICES	302816	6/1/2016 System Generated Check/Voucher	125.00 CA
OPPENHEIMERFUNDS SERVICES	302816	6/1/2016 System Generated Check/Voucher	50.00 OR
OPPENHEIMERFUNDS SERVICES	302878	6/15/2016 System Generated Check/Voucher	50.00 BC
OPPENHEIMERFUNDS SERVICES	302878	6/15/2016 System Generated Check/Voucher	125.00 CA
OPPENHEIMERFUNDS SERVICES	302878	6/15/2016 System Generated Check/Voucher	50.00 OR

YPI Charter Schools Check Register From 6/1/2016 to 6/30/2016

Vendor Name	Check Number	Effective Date Transaction Description	Check Amount MGT Code
OPPENHEIMERFUNDS SERVICES	302966	6/30/2016 System Generated Check/Voucher	50.00 BC
OPPENHEIMERFUNDS SERVICES	302966	6/30/2016 System Generated Check/Voucher	125.00 CA
OPPENHEIMERFUNDS SERVICES	302966	6/30/2016 System Generated Check/Voucher	50.00 OR
PACIFIC CHARTER SCHOOL DEVELOPMENT, INC		6/23/2016 System Generated Check/Voucher	31.93 OR
PDU - PLASTIC DRESS UP	302967	6/30/2016 System Generated Check/Voucher	82.50 BC
PDU - PLASTIC DRESS UP	302967	6/30/2016 System Generated Check/Voucher	82.50 OR
PRN NURSING CONSULTANTS	302879 302879	6/15/2016 System Generated Check/Voucher	280.00 BC 220.00 HS
PRN NURSING CONSULTANTS PRN NURSING CONSULTANTS	302879	6/15/2016 System Generated Check/Voucher 6/15/2016 System Generated Check/Voucher	440.00 OR
PRN NURSING CONSULTANTS	302921	6/23/2016 System Generated Check/Voucher	500.00 BC
PUC NATIONAL	302922	6/23/2016 System Generated Check/Voucher	13,500.00 BC
PURE WATER OF LA	302841	6/3/2016 System Generated Check/Voucher	76.30 BC
PURE WATER OF LA	302923	6/23/2016 System Generated Check/Voucher	76.30 BC
RAPHAEL MUNAVU	302916	6/23/2016 System Generated Check/Voucher	12.00 BC
RELIASTAR LIFE INSURANCE COMPANY	302817	6/1/2016 System Generated Check/Voucher	125.00 CA
RELIASTAR LIFE INSURANCE COMPANY	302880	6/15/2016 System Generated Check/Voucher	125.00 CA
RELIASTAR LIFE INSURANCE COMPANY	302968	6/30/2016 System Generated Check/Voucher	125.00 CA
REPRO-GRAPHIC SUPPLY	302924	6/23/2016 System Generated Check/Voucher	66.44 BC
REPUBLIC SERVICES #902	302893	6/23/2016 System Generated Check/Voucher	1,459.52 BC
NCK BOSHAE	302887	6/15/2016 System Generated Check/Voucher	604.63 BC
RITA FUNK	302907	6/23/2016 System Generated Check/Voucher	143.52 BC
RITA FUNK	302907	6/23/2016 System Generated Check/Voucher	210.94 OR
RUBEN DUENAS	302954	6/30/2016 System Generated Check/Voucher	229.00 BC
RYAN BRADFORD	302861	6/7/2016 System Generated Check/Voucher	500.00 OR
ANTA BARBARA ZOO	302886	6/15/2016 System Generated Check/Voucher	900.00 BC
	302842	6/3/2016 System Generated Check/Voucher	334.98 BC
CHOOL MATE	302842 302842	6/3/2016 System Generated Check/Voucher 6/3/2016 System Generated Check/Voucher	139.16 HS 211.61 OR
CHOOL OUTFITTERS	302970	6/30/2016 System Generated Check/Voucher	1,607.06 HS
CHOOL SPECIALTY, INC.	302821	6/3/2016 System Generated Check/Voucher	9,230.52 BC
CIENTIA GROUP LLC	302926	6/23/2016 System Generated Check/Voucher	1,655.19 BC
OCAL OFFICE TECHNOLOGIES, INC	302843	6/3/2016 System Generated Check/Voucher	6,744.09 BC
OCAL OFFICE TECHNOLOGIES, INC	302843	6/3/2016 System Generated Check/Voucher	404.05 OR
OCAL OFFICE TECHNOLOGIES, INC	302927	6/23/2016 System Generated Check/Voucher	404.05 BC
OCAL OFFICE TECHNOLOGIES, INC	302927	6/23/2016 System Generated Check/Voucher	404.04 OR
OCAL OFFICE TECHNOLOGIES, INC	302972	6/30/2016 System Generated Check/Voucher	788.56 HS
OUTHWINDS TRANSPORTATION	302928	6/23/2016 System Generated Check/Voucher	420.60 BC
parkletts	302882	6/15/2016 System Generated Check/Voucher	191.99 OR
TONEWARE, INC.	302973	6/30/2016 System Generated Check/Voucher	3,196.00 OR
TOVER SEED COMPANY	302844	6/3/2016 System Generated Check/Voucher	1,119.97 BC
SUCCESS FOR ALL FOUNDATION, INC.	302845	6/3/2016 System Generated Check/Voucher	7,350.00 BC
SUSAN C. CASTRELLON	302950	6/30/2016 System Generated Check/Voucher	389.35 HS
MOBILE	302974	6/30/2016 System Generated Check/Voucher	245.99 BC
EACHERS ON RESERVE	302846	6/3/2016 System Generated Check/Voucher	944.09 OR
EACHERS ON RESERVE	302930	6/23/2016 System Generated Check/Voucher	555.18 OR
HE UNUSUAL SUSPECTS THEATRE COMPANY	302931	6/23/2016 System Generated Check/Voucher	20,000.00 BC
IME WARNER CABLE	302847	6/3/2016 System Generated Check/Voucher	942.81 CA
IME WARNER CABLE	302932	6/23/2016 System Generated Check/Voucher	942.81 CA
OTAL EDUCATION SOLUTIONS	302849	6/3/2016 System Generated Check/Voucher	1,822.50 BC
OTAL EDUCATION SOLUTIONS	302975 302975	6/30/2016 System Generated Check/Voucher 6/30/2016 System Generated Check/Voucher	2,026.25 BC 616.25 HS
PR EDUCATION LLC/THE PRINCETON REVIEW	302975	6/30/2016 System Generated Check/Voucher	31,500.00 BC
INUM	302850	6/3/2016 System Generated Check/Voucher	181.80 BC
NUM	302850	6/3/2016 System Generated Check/Voucher	335.60 CA
NUM	302850	6/3/2016 System Generated Check/Voucher	57.10 OR
NUM	302934	6/23/2016 System Generated Check/Voucher	183.80 BC
NUM	302934	6/23/2016 System Generated Check/Voucher	432.10 CA
NUM	302934	6/23/2016 System Generated Check/Voucher	57.40 OR
NUM	302977	6/30/2016 System Generated Check/Voucher	173.14 BC
NUM	302977	6/30/2016 System Generated Check/Voucher	71.79 CA
NUM	302977	6/30/2016 System Generated Check/Voucher	79.01 HS
NUM	302977	6/30/2016 System Generated Check/Voucher	218.42 OR
ICENTI LLOYD STUTZMAN LLP	302851	6/3/2016 System Generated Check/Voucher	3,000.00 CA
AXIE SANITARY SUPPLY	302852	6/3/2016 System Generated Check/Voucher	379.37 BC
EROX CORPORATION	302853	6/3/2016 System Generated Check/Voucher	2,010.89 OR
EROX CORPORATION	302935	6/23/2016 System Generated Check/Voucher	1,133.43 OR
EROX FINANCIAL SERVICES	302854	6/3/2016 System Generated Check/Voucher	1,449.63 BC
EROX FINANCIAL SERVICES	302978	6/30/2016 System Generated Check/Voucher	1,449.63 BC
EROX FINANCIAL SERVICES	302978	6/30/2016 System Generated Check/Voucher	1,307.05 HS
PI	302855	6/3/2016 System Generated Check/Voucher	192,530.58 BC
'PI	302855	6/3/2016 System Generated Check/Voucher	14,436.50 OR
	202027		100 110 55 55
PI PI	302936 302979	6/23/2016 System Generated Check/Voucher 6/30/2016 System Generated Check/Voucher	180,142.03 BC 100,000.00 BC

Notice

The following file is attached to this PDF. You will need to open this packet in an application that supports attachments to pdf files, e.g. <u>Adobe Reader</u>:

2016-06 YPICS FINANCIALS.xlsm

759801	YPI VALLEY PUBLIC CHARTER FI CHARTER SCHOOLS - FUND 62			0.00
	FY15-16 UNAUDITED ACTUALS - DUE DATE: AUGUST 5, 2016 (F			
	NOTE: PLEASE TAKE NOTE OF NEW RESOURCE CODES AND N		FUNCTION	
	CODES ADDED TO COMPLY WITH CDE SACS REPORTING REC	UIREMENTS	1 1	
	BALANCE SHEET - FULL ACCRUAL			
	BALANCE SHEET - FULL ACCRUAL			
				UNAUDITED ACTUALS
		Object	Resource	
	ASSETS	Codes	Codes	AS OF 6/30/16
	Cash			
	a) In County Treasury	9110		-
	1) Fair Value Adjustment to Cash in County Treasury	9111 9120		-
	b) In Banks c) In Revolving Fund	9120		70,646.35
	d) with Fiscal Agent	9135		
	e) collection awaiting deposit	9140		-
	Investments	9150		-
	Accounts Receivable	9200		(0.06
	Due from Grantor Government	9290		317,266.55
	Stores	9320		-
	Prepaid Expenditures Other Current Assets	9330 9340		18,999.51
	Fixed Assets:	9340		-
	a) Land	9410		-
	b) Land Improvements	9420		-
	c) Less - Accumulated Depreciation-Land Improvements	9425		0.00
	d) Buildings	9430		-
	e) Less - Accumulated Depreciation-Buildings	9435		0.00
	f) Equipment	9440 9445		81,741.0
	g) Less - Accumulated Depreciation-Equipment h) Work in Progress	9445		(13,837.47
		0400		
	TOTAL ASSETS			474,815.99
	LIABILITIES			
	Accounts Payable	9500		115,367.37
	Due to Grantor Governments Current Loans	9590 9640		- 50,002.00
	Unearned Revenue	9650		
	Long-Term Liabilities:	0000		
	Other Postemployment Benefits	9664		-
	Compensated Absences	9665		7,440.88
	COPs Payable	9666		-
	Capital Leases Payable	9667		-
	Lease Revenue Bonds Payable Other General Long-Term Debt	9668 9669		- 150,000.00
		9009		150,000.00
	TOTAL LIABILITIES			322,810.2
				022,010.20
	NET POSITION, June 30			152,005.74
	DIFF BET. END NET POSITION & FUND EQTY (this should be z	ero)		0.00

				DOUTION		
					CARRY FORWARD NEX JAL TO ZERO (GREEN SI	
ST	ΔΤΕΜ	IENT OF REVENUES, EXPENSES AND CHANGES IN NE				
					UNAUDITED AC	TUAI
			Object	Function		
Α.	REV	/ENUES (SummarySee details below)	Codes	Codes	AS OF 6/30/	16
7.	1)	LCFF Sources	8010-8099		67	6,74
	2)	Federal Revenue	8100-8299		57	2,34
	3)	Other State Revenue	8300-8599			52,38
	4)	Other Local Revenue	8600-8799		26	60,15
	5)	TOTAL REVENUES			1,56	61,63
В.		ENSES		7 5 4		
	1) 2)	Certificated Salaries Classified Salaries	1000-1999 2000-2999			57,54 6,57
	3)	Employee Benefits	3000-3999			1,88
	4)	Books & Supplies	4000-4999			,644 32,64
	5)	Services and Other Operting Expenses	5000-5999			1,78
	6)	Depreciation	6000-6999		1	3,81
			7100-7299,			
	7)	Other Outgo (excluding Transfers of indirect Costs)	7400-7499			51
	8)	Other Outgo - Transfers of Indirect Costs	7300-7399		8	31,72
	9)	TOTAL EXPENSES			1 30	6,47 ⁻
	3)				1,55	0,47
C.	EXC	ESS (DEFICIENCY) OF REVENUES OVER EXPENSES I	BEFORE OTHER I		SOU 16	5,16 [°]
D.		IER FINANCING SOURCES/USES				
	1)	Interfund Transfers				
		a) Transfers In	8900-8929			
		b) Transfers Out	7600-7629			
	2)	Other Sources/Uses				_
		a) Sources	8930-8979			
		b) Uses	7630-7699			
	0)	Contributions	0000 0000			
	3)	Contributions	8980-8999			
	4)	TOTAL OTHER FINANCING SOURCES/USES				
	<u> </u>					
E.	NET	INCREASE (DECREASE) IN NET POSITION			16	65,16 [°]

67 of 96

F. NE	ET F	POSITION			
1)		Beginning Net Position			
		a) As of June 30,2015 - Unaudited	9791		
		b) Audit Adjustments	9793		(13,161
		d) Other Restatements	9795		(10,101
		e) Adjusted Beginning Net Position	9795		(12.161
		e) Adjusted Beginning Net Position			(13,161
2)		Ending Net Position, June 30			152,005
		Components of Ending Net Position			
		a) Net Investment in Capital Assets	9796		67,903
		b) Restricted Net Position	9797		
		c) Unrestricted Net Position	9790		84,102
			0100		0.1,102
			SACS	Resource	
		(DETAILS)	Object	Codes	AS OF 6/30/16
1)		LCFF Sources			
		Principal Apportionment			
		State Aid	8011	0000	540,027
		State Aid - Prior Years	8019	0000	
		Education Protection Account State Aid (EPA) - CY	8012	1400	12,828
		LCFF Transfers			
		Unrestricted LCFF Transfers - Current Year	8091	0000	
		All Other LCFF Transfer- Current Year	8091	0000	
		Transfers to Charter Schools in lieu of Property Taxes	8096	0000	123,893
		In Lieu of PropTax - Prior Year	8096	0000	
		Property Taxes Transfers	8097	0000	
		LCFF/Revenue Limit Transfers - Prior Years	8099	0000	
		TOTAL LCFF SOURCES			676,748
2)		Federal Revenue			
		Special Ed: IDEA Basic Local Assistance - CY	8181	3310	12,184
		Special Ed: IDEA Basic Local Assistance - Prior Years	8181	3310	
		Special Education Discretionary Grants	8182	3310	
		Child Nutrition Programs	8220	5310	43,136
		NCLB: T1,Part A Basic Grts Low-Inc & Neglected	8290	3010	23,456
		NCLB: T1,Part A Basic School Support	8290	3020	
		NCLB: Title I, Part D, Local Delinquent Programs	8290	3025	
		Carl D. Perkins Career & Technical Education :Secondar	8290	3550	
		NCLB:TII, Part A, Teacher Quality	8290	4035	349
		NCLB:TII, Part A, Administrator Training	8290	4036	040
		NCLB:TII, Part D, Enhancing Education Through Technol	8290	4030	
		NCLB:TII, Part D, Enhancing Education Through Technol	8290	4045	
		NCLB:TIII,Immigrant Education Program	8290	4040	
		NCLB:TIII, Limited English Proficient (LEP) Student Progr	8290	4201	289
		NCLB: Till, Limited English Prolicient (LEP) Student Progr NCLB:TitleV, Part B, Public Charter Schools Grant Progr	8290	4203	
					492,930
		Med-Cal Billing Option (Medical Assistance Program)	8290	5640	
		Other Federal Revenues:	8290	5810	
		Others (please insert description below)			
		Federal Revenues PYA			
					`

					-
					-
					-
		TOTAL FEDERAL REVENUE			572,345.
3	3)	OTHER STATE REVENUE			
		Other State Apportionments			
		Special Education Master Plan			
		Special Education AB602 - CY	8311	6500	35,920.
		Special Education AB602 - Prior Years	8311	6500	-
		All Special Ed Apportionments-Current Year	8311	6500	-
		Year Round School Incentive	8425	0000	-
		Child Nutrition	8520	5310	3,761.
		Mandated Costs Reimbursement	8550	0000	-
		Lottery:Unrestricted (Non Prop 20)	8560	1100	9,551.
		State Lottery- Instructional Materials-Prop 20	8560	6300	3,153.
		After School Education and Safety (ASES)	8590	6010	-
		Charter School Facility Grant	8590	6030	-
		Educator Effectiveness	8590	6264	
		Career Technical Education Incentive Grant Program	8590	6387	
		Quality Education Investment Act	8590	7400	-
		Common Core Standards	8590	7405	
		All other State Revenues:	8590	7810	-
		Others (please insert description below)		1	
		Prior Year			
		<u> </u>			
		——————————————————————————————————————			
					-
		TOTAL OTHER STATE REVENUE			
	4)	TOTAL OTHER STATE REVENUE			
	4)	Other Local Revenues			
	4)	Other Local Revenues Sales	8631	0000	
	4)	Other Local Revenues Sales Sale of Equipment/Supplies	8631	0000	52,387
	4)	Other Local Revenues Sales Sale of Equipment/Supplies Sale of Publications	8632	0000	52,387
	4)	Other Local Revenues Sales Sale of Equipment/Supplies Sale of Publications Food Service Sales	8632 8634	0000 5310	52,387
	4)	Other Local Revenues Sales Sale of Equipment/Supplies Sale of Publications Food Service Sales Other Sales	8632 8634 8639	0000 5310 0000	52,387
	4)	Other Local Revenues Sales Sale of Equipment/Supplies Sale of Publications Food Service Sales Other Sales Leases & Rentals	8632 8634 8639 8650	0000 5310 0000 0000	52,387
	4)	Other Local Revenues Sales Sale of Equipment/Supplies Sale of Publications Food Service Sales Other Sales Leases & Rentals Interest	8632 8634 8639 8650 8660	0000 5310 0000 0000 0000	52,387
	4)	Other Local Revenues Sales Sale of Equipment/Supplies Sale of Publications Food Service Sales Other Sales Leases & Rentals Interest Net Increase (Decrease) in the Fair Value of Investments	8632 8634 8639 8650	0000 5310 0000 0000	52,387
	4)	Other Local Revenues Sales Sale of Equipment/Supplies Sale of Publications Food Service Sales Other Sales Leases & Rentals Interest Net Increase (Decrease) in the Fair Value of Investments Fees and Contracts	8632 8634 8639 8650 8660 8662	0000 5310 0000 0000 0000 0000	52,387
	4)	Other Local Revenues Sales Sale of Equipment/Supplies Sale of Publications Food Service Sales Other Sales Leases & Rentals Interest Net Increase (Decrease) in the Fair Value of Investments Fees and Contracts Child Development Parent Fees	8632 8634 8639 8650 8660 8662 8662	0000 5310 0000 0000 0000 0000	52,387
	4)	Other Local Revenues Sales Sale of Equipment/Supplies Sale of Publications Food Service Sales Other Sales Other Sales Leases & Rentals Interest Net Increase (Decrease) in the Fair Value of Investments Fees and Contracts Child Development Parent Fees Transportation Fees from Indiviuals	8632 8634 8639 8650 8660 8662 8662 8663 8663	0000 5310 0000 0000 0000 0000 0000	52,387
	4)	Other Local Revenues Sales Sale of Equipment/Supplies Sale of Publications Food Service Sales Other Sales Other Sales Leases & Rentals Interest Net Increase (Decrease) in the Fair Value of Investments Fees and Contracts Child Development Parent Fees Transportation Fees from Indiviuals Interagency Services	8632 8634 8639 8650 8660 8662 8673 8689 8677	0000 5310 0000 0000 0000 0000 0000 0000	52,387
	4)	Other Local Revenues Sales Sale of Equipment/Supplies Sale of Publications Food Service Sales Other Sales Other Sales Leases & Rentals Interest Net Increase (Decrease) in the Fair Value of Investments Fees and Contracts Child Development Parent Fees Transportation Fees from Indiviuals Interagency Services All Other Fees & Contracts	8632 8634 8639 8650 8660 8662 8662 8673 8689 8677 8689	0000 5310 0000 0000 0000 0000 0000 0000	
	4)	Other Local Revenues Sales Sale of Equipment/Supplies Sale of Publications Food Service Sales Other Sales Other Sales Leases & Rentals Interest Net Increase (Decrease) in the Fair Value of Investments Fees and Contracts Child Development Parent Fees Transportation Fees from Indiviuals Interagency Services All Other Fees & Contracts Other Local Revenues	8632 8634 8639 8650 8660 8662 8673 8689 8677	0000 5310 0000 0000 0000 0000 0000 0000	52,387
	4)	Other Local Revenues Sales Sale of Equipment/Supplies Sale of Publications Food Service Sales Other Sales Leases & Rentals Interest Net Increase (Decrease) in the Fair Value of Investments Fees and Contracts Child Development Parent Fees Transportation Fees from Indiviuals Interagency Services All Other Fees & Contracts Other Local Revenues Grants/Donations	8632 8634 8639 8650 8660 8662 8662 8673 8689 8677 8689	0000 5310 0000 0000 0000 0000 0000 0000	52,387
	4)	Other Local Revenues Sales Sale of Equipment/Supplies Sale of Publications Food Service Sales Other Sales Leases & Rentals Interest Net Increase (Decrease) in the Fair Value of Investments Fees and Contracts Child Development Parent Fees Transportation Fees from Indiviuals Interagency Services All Other Fees & Contracts Other Local Revenues Grants/Donations Fund Raising/Others	8632 8634 8639 8650 8660 8662 8662 8673 8689 8677 8689	0000 5310 0000 0000 0000 0000 0000 0000	52,387
	4)	Other Local Revenues Sales Sale of Equipment/Supplies Sale of Publications Food Service Sales Other Sales Other Sales Leases & Rentals Interest Net Increase (Decrease) in the Fair Value of Investments Fees and Contracts Child Development Parent Fees Transportation Fees from Indiviuals Interagency Services All Other Fees & Contracts Grants/Donations Fund Raising/Others All Other Local	8632 8634 8639 8650 8660 8662 8662 8673 8689 8677 8689	0000 5310 0000 0000 0000 0000 0000 0000	52,387
	4)	Other Local Revenues Sales Sale of Equipment/Supplies Sale of Publications Food Service Sales Other Sales Leases & Rentals Interest Net Increase (Decrease) in the Fair Value of Investments Fees and Contracts Child Development Parent Fees Transportation Fees from Indiviuals Interagency Services All Other Fees & Contracts Other Local Revenues Grants/Donations Fund Raising/Others	8632 8634 8639 8650 8660 8662 8662 8673 8689 8677 8689	0000 5310 0000 0000 0000 0000 0000 0000	52,387
	4)	Other Local Revenues Sales Sale of Equipment/Supplies Sale of Publications Food Service Sales Other Sales Other Sales Leases & Rentals Interest Net Increase (Decrease) in the Fair Value of Investments Fees and Contracts Child Development Parent Fees Transportation Fees from Indiviuals Interagency Services All Other Fees & Contracts Grants/Donations Fund Raising/Others All Other Local	8632 8634 8639 8650 8660 8662 8662 8673 8689 8677 8689	0000 5310 0000 0000 0000 0000 0000 0000	52,387
	4)	Other Local Revenues Sales Sale of Equipment/Supplies Sale of Publications Food Service Sales Other Sales Other Sales Leases & Rentals Interest Net Increase (Decrease) in the Fair Value of Investments Fees and Contracts Child Development Parent Fees Transportation Fees from Indiviuals Interagency Services All Other Fees & Contracts Grants/Donations Fund Raising/Others All Other Local	8632 8634 8639 8650 8660 8662 8662 8673 8689 8677 8689	0000 5310 0000 0000 0000 0000 0000 0000	52,387
	4)	Other Local Revenues Sales Sale of Equipment/Supplies Sale of Publications Food Service Sales Other Sales Other Sales Leases & Rentals Interest Net Increase (Decrease) in the Fair Value of Investments Fees and Contracts Child Development Parent Fees Transportation Fees from Indiviuals Interagency Services All Other Fees & Contracts Grants/Donations Fund Raising/Others All Other Local	8632 8634 8639 8650 8660 8662 8662 8673 8689 8677 8689	0000 5310 0000 0000 0000 0000 0000 0000	52,387. 52,387.
	4)	Other Local Revenues Sales Sale of Equipment/Supplies Sale of Publications Food Service Sales Other Sales Other Sales Leases & Rentals Interest Net Increase (Decrease) in the Fair Value of Investments Fees and Contracts Child Development Parent Fees Transportation Fees from Indiviuals Interagency Services All Other Fees & Contracts Grants/Donations Fund Raising/Others All Other Local	8632 8634 8639 8650 8660 8662 8662 8673 8689 8677 8689	0000 5310 0000 0000 0000 0000 0000 0000	52,387. 52,387.
	4)	Other Local Revenues Sales Sale of Equipment/Supplies Sale of Publications Food Service Sales Other Sales Other Sales Leases & Rentals Interest Net Increase (Decrease) in the Fair Value of Investments Fees and Contracts Child Development Parent Fees Transportation Fees from Indiviuals Interagency Services All Other Fees & Contracts Grants/Donations Fund Raising/Others All Other Local	8632 8634 8639 8650 8660 8662 8662 8673 8689 8677 8689	0000 5310 0000 0000 0000 0000 0000 0000	52,387. 52,387.

		Tuition	0710	0000	
		All Other Transfers In	8710 8781-8783	0000	-
			0/01-0/03	0000	-
		Transfers of Apportionments			-
		Special Education SELPA Transfers			
		From Districts or Charter Schools	8791	6500	6,411.65
		From County Offices	8792	6500	-
		From JPAs	8793	6500	-
		Other Transfers of Apportionments			
		From Districts or Charter Schools	8791	0000	-
		From County Offices	8792	0000	-
		From JPAs	8793	0000	-
		All Other Transfers in from All Others	8799	0000	-
		TOTAL OTHER LOCAL REVENUE			260,158.31
	тот	L REVENUES			1,561,638.96
	1.2.1				-,,
E	xpeses	by Sub-object			
					UNAUDITED ACTUALS
					CINAGDITED ACTORED
			0400		
			SACS	FUNCTION	
			Object	FUNCTION	AS OF 6/30/16
	1)	Certificated Salaries			
		Teachers' Salaries	1100	1000	259,115.27
		Librarians	1200	2420	-
		Guidance, Welfare, & Counseling Services	1200	3110	-
		Pupil Support Salaries	1200	3140	-
		Supervisors' and Administrators' Salaries	1300	2700	98,430.36
		Other Certificated Salaries	1900	2100	-
		TOTAL CERTIFICATED SALARIES	1000	2.00	357,545.63
	2)	Classified Salaries			
	2)	Classified Instructional Salaries	2100	1000	94,997.81
		Classified Supervisors' and Administrators' Salaries	2300	2100	
					2,378.10
		Clerical, Technical and Office Salaries	2400	2700	56,131.64
		Classified Transportation Salaries	2200	3600	-
		Classified Food Services Salaries	2200	3700	-
		Classified Maintenance & Operations	2200	8100	-
		Other Classified	2900	2100	23,062.56
		TOTAL CLASSIFIED SALARIES			176,570.11
	3)	Employee Benefits			
		EE Ben - STRS - Certificated			38,672.36
		EE Ben - STRS - Certificated - Instruction	3101	1000	28,026.07
		EE Ben - STRS - Certificated - Instructional Library, Medi	3101	2420	-
		EE Ben - STRS - Certificated - School Administration	3101	2700	10,646.29
		EE Ben - STRS - Certificated - Guidance & Counseling S		3110	
		EE Ben - STRS - Certificated - Health Services	3101	3140	-
		EE Ben - STRS - Certificated - Other General Admin	3101	2100	-
			5101		
		EE Ben - STRS - Classified		<u> </u>	
	_		2102	1000	-
		EE Ben - STRS - Classified - Instruction	3102	1000	-
	_	EE Ben - STRS - Classified - Instructional Supv and Adn		2100	-
L	_	EE Ben - STRS - Classified - School Administration	3102	2700	-
ļ		EE Ben - STRS - Classified - Pupil Transportation	3102	3600	-
		EE Ben - STRS - Classified - Food Services	3102	3700	-
		EE Ben - STRS - Classified - Plant Maintenance & Opera		8100	
		EE Ben - STRS - Classified - Other General Admin	3102	2100	-
		EE Ben - PERS - Certificated			-
		EE Ben - PERS - Certificated - Instruction	3201	1000	-
s		Гf.0		ı	0/17/2016 1.22 5

			r	
	EE Ben - PERS - Certificated - Instructional Library, Med	3201	2420	-
	EE Ben - PERS - Certificated - School Administration	3201	2700	-
	EE Ben - PERS - Certificated - Guidance & Counseling \$	3201	3110	-
	EE Ben - PERS - Certificated - Health Services	3201	3140	-
	EE Ben - PERS - Certificated - Other General Admin	3201	2100	-
	EE Ben - PERS - Classified			
	 EE Ben - PERS - Classified - Instruction	3202	1000	
	EE Ben - PERS - Classified - Instructional Supv and Adm	3202	2100	-
				-
	EE Ben - PERS - Classified - School Administration	3202	2700	-
	 EE Ben - PERS - Classified - Pupil Transportation	3202	3600	-
	 EE Ben - PERS - Classified - Food Services	3202	3700	-
	EE Ben - PERS - Classified - Plant Maintenance & Opera	3202	8100	-
	EE Ben - PERS - Classified - Other General Administratio	3202	2100	-
	EE Ben - OASDI Reg - Certificated			-
	EE Ben - OASDI Reg - Certificated - Instruction	3301	1000	-
	EE Ben - OASDI Reg - Certificated - Instructional Library,	3301	2420	-
	EE Ben - OASDI Reg - Certificated - School Administration	3301	2700	-
	EE Ben - OASDI Reg - Certificated - Guidance & Counse	3301	3110	-
	 EE Ben - OASDI Reg - Certificated - Health Services	3301	3140	
	 EE Ben - OASDI Reg - Certificated - Other General Admi	3301	2100	
	EL Berr - OAODI Neg - Certificated - Other General Admi	3301	2100	-
╞────┼──	 EE Pop OASDI Pog Classified		+	10,450,00
	 EE Ben - OASDI Reg - Classified	2200	1000	10,450.68
	 EE Ben - OASDI Reg - Classified - Instruction	3302	1000	5,622.65
	EE Ben - OASDI Reg - Classified - Instructional Supervis	3302	2100	140.75
	 EE Ben - OASDI Reg - Classified - School Administration	3302	2700	3,322.27
	EE Ben - OASDI Reg - Classified - Pupil Transportation	3302	3600	-
	EE Ben - OASDI Reg - Classified - Food Services	3302	3700	-
	EE Ben - OASDI Reg - Classified - Plant Maintenance &	3302	8100	-
	EE Ben - OASDI Reg - Classified - Other General Admini	3302	2100	1,365.01
	EE Ben - OASDI Medicare - Certificated			5,142.97
	EE Ben - OASDI Medicare - Certificated - Instruction	3301	1000	3,727.14
	EE Ben - OASDI Medicare - Certificated - Instructional Lil	3301	2420	-
	EE Ben - OASDI Medicare - Certificated - School Adminis	3301	2700	1,415.83
	EE Ben - OASDI Medicare - Certificated - Guidance & Co	3301	3110	
	EE Ben - OASDI Medicare - Certificated - Health Services	3301	3140	-
	EE Bon - OASDI Medicare - Certificated - Other Ceneral	2201	2100	
	EE Ben - OASDI Medicare - Certificated - Other General	3301	2100	-
		3301	2100	2,520,00
	EE Ben - OASDI Medicare - Classified			2,539.80
	EE Ben - OASDI Medicare - Classified EE Ben - OASDI Medicare - Classified - Instruction	3302	1000	1,366.46
	EE Ben - OASDI Medicare - Classified EE Ben - OASDI Medicare - Classified - Instruction EE Ben - OASDI Medicare - Classified - Instructional Sup	3302 3302	1000 2100	1,366.46 34.21
	EE Ben - OASDI Medicare - Classified EE Ben - OASDI Medicare - Classified - Instruction EE Ben - OASDI Medicare - Classified - Instructional Sup EE Ben - OASDI Medicare - Classified - Instructional Sup EE Ben - OASDI Medicare - Classified - School Administr	3302 3302 3302	1000 2100 2700	1,366.46
	EE Ben - OASDI Medicare - Classified EE Ben - OASDI Medicare - Classified - Instruction EE Ben - OASDI Medicare - Classified - Instructional Sup EE Ben - OASDI Medicare - Classified - School Administ EE Ben - OASDI Medicare - Classified - School Administ EE Ben - OASDI Medicare - Classified - Pupil Transporta	3302 3302 3302 3302	1000 2100 2700 3600	1,366.46 34.21
	EE Ben - OASDI Medicare - Classified EE Ben - OASDI Medicare - Classified - Instruction EE Ben - OASDI Medicare - Classified - Instructional Sup EE Ben - OASDI Medicare - Classified - Instructional Sup EE Ben - OASDI Medicare - Classified - School Administr	3302 3302 3302	1000 2100 2700	1,366.46 34.21
	EE Ben - OASDI Medicare - Classified EE Ben - OASDI Medicare - Classified - Instruction EE Ben - OASDI Medicare - Classified - Instructional Sup EE Ben - OASDI Medicare - Classified - School Administ EE Ben - OASDI Medicare - Classified - School Administ EE Ben - OASDI Medicare - Classified - Pupil Transporta	3302 3302 3302 3302	1000 2100 2700 3600	1,366.46 34.21
	EE Ben - OASDI Medicare - Classified EE Ben - OASDI Medicare - Classified - Instruction EE Ben - OASDI Medicare - Classified - Instructional Sup EE Ben - OASDI Medicare - Classified - School Administed EE Ben - OASDI Medicare - Classified - School Administed EE Ben - OASDI Medicare - Classified - Pupil Transporta EE Ben - OASDI Medicare - Classified - Pupil Transporta EE Ben - OASDI Medicare - Classified - Food Services	3302 3302 3302 3302 3302 3302	1000 2100 2700 3600 3700	1,366.46 34.21
	EE Ben - OASDI Medicare - Classified EE Ben - OASDI Medicare - Classified - Instruction EE Ben - OASDI Medicare - Classified - Instructional Sup EE Ben - OASDI Medicare - Classified - School Administe EE Ben - OASDI Medicare - Classified - School Administe EE Ben - OASDI Medicare - Classified - Pupil Transporta EE Ben - OASDI Medicare - Classified - Pupil Transporta EE Ben - OASDI Medicare - Classified - Food Services EE Ben - OASDI Medicare - Classified - Food Services EE Ben - OASDI Medicare - Classified - Plant Maintenand	3302 3302 3302 3302 3302 3302 3302	1000 2100 2700 3600 3700 8100	1,366.46 34.21 807.40 - -
	EE Ben - OASDI Medicare - Classified EE Ben - OASDI Medicare - Classified - Instruction EE Ben - OASDI Medicare - Classified - Instructional Sup EE Ben - OASDI Medicare - Classified - School Administr EE Ben - OASDI Medicare - Classified - School Administr EE Ben - OASDI Medicare - Classified - Pupil Transporta EE Ben - OASDI Medicare - Classified - Food Services EE Ben - OASDI Medicare - Classified - Plant Maintenand EE Ben - OASDI Medicare - Classified - Other General A	3302 3302 3302 3302 3302 3302 3302	1000 2100 2700 3600 3700 8100	1,366.46 34.21 807.40 - -
	EE Ben - OASDI Medicare - Classified EE Ben - OASDI Medicare - Classified - Instruction EE Ben - OASDI Medicare - Classified - Instructional Sup EE Ben - OASDI Medicare - Classified - Instructional Sup EE Ben - OASDI Medicare - Classified - School Administr EE Ben - OASDI Medicare - Classified - Pupil Transporta EE Ben - OASDI Medicare - Classified - Food Services EE Ben - OASDI Medicare - Classified - Food Services EE Ben - OASDI Medicare - Classified - Plant Maintenand EE Ben - OASDI Medicare - Classified - Other General A EE Ben - Retirement in Lieu of OASDI - Cert	3302 3302 3302 3302 3302 3302 3302 3302	1000 2100 2700 3600 3700 8100 2100	1,366.46 34.21 807.40 - -
	EE Ben - OASDI Medicare - Classified EE Ben - OASDI Medicare - Classified - Instruction EE Ben - OASDI Medicare - Classified - Instructional Sup EE Ben - OASDI Medicare - Classified - Instructional Sup EE Ben - OASDI Medicare - Classified - School Administr EE Ben - OASDI Medicare - Classified - Pupil Transporta EE Ben - OASDI Medicare - Classified - Pupil Transporta EE Ben - OASDI Medicare - Classified - Food Services EE Ben - OASDI Medicare - Classified - Plant Maintenand EE Ben - OASDI Medicare - Classified - Other General Administrice EE Ben - OASDI Medicare - Classified - Other General Administrice EE Ben - Retirement in Lieu of OASDI - Cert EE Ben - Retirement in Lieu of OASDI - Cert - Instruction	3302 3302 3302 3302 3302 3302 3302 3302	1000 2100 2700 3600 3700 8100 2100 1000	1,366.46 34.21 807.40 - -
	EE Ben - OASDI Medicare - Classified EE Ben - OASDI Medicare - Classified - Instruction EE Ben - OASDI Medicare - Classified - Instructional Sup EE Ben - OASDI Medicare - Classified - Instructional Sup EE Ben - OASDI Medicare - Classified - School Administ EE Ben - OASDI Medicare - Classified - Pupil Transporta EE Ben - OASDI Medicare - Classified - Pupil Transporta EE Ben - OASDI Medicare - Classified - Food Services EE Ben - OASDI Medicare - Classified - Plant Maintenand EE Ben - OASDI Medicare - Classified - Other General A EE Ben - Retirement in Lieu of OASDI - Cert EE Ben - Retirement in Lieu of OASDI - Cert - Instruction EE Ben - Retirement in Lieu of OASDI - Cert - Instruction	3302 3302 3302 3302 3302 3302 3302 3302	1000 2100 2700 3600 3700 8100 2100 1000 2420	1,366.46 34.21 807.40 - -
	EE Ben - OASDI Medicare - Classified EE Ben - OASDI Medicare - Classified - Instruction EE Ben - OASDI Medicare - Classified - Instructional Sup EE Ben - OASDI Medicare - Classified - Instructional Sup EE Ben - OASDI Medicare - Classified - School Administ EE Ben - OASDI Medicare - Classified - Pupil Transporta EE Ben - OASDI Medicare - Classified - Pupil Transporta EE Ben - OASDI Medicare - Classified - Food Services EE Ben - OASDI Medicare - Classified - Plant Maintenant EE Ben - OASDI Medicare - Classified - Other General A EE Ben - Retirement in Lieu of OASDI - Cert EE Ben - Retirement in Lieu of OASDI - Cert - Instruction EE Ben - Retirement in Lieu of OASDI - Cert - Instruction EE Ben - Retirement in Lieu of OASDI - Cert - School Ad	3302 3302 3302 3302 3302 3302 3302 3302	1000 2100 2700 3600 3700 8100 2100 1000 2420 2700	1,366.46 34.21 807.40 - -
	EE Ben - OASDI Medicare - Classified EE Ben - OASDI Medicare - Classified - Instruction EE Ben - OASDI Medicare - Classified - Instructional Sup EE Ben - OASDI Medicare - Classified - Instructional Sup EE Ben - OASDI Medicare - Classified - School Administ EE Ben - OASDI Medicare - Classified - Pupil Transporta EE Ben - OASDI Medicare - Classified - Pupil Transporta EE Ben - OASDI Medicare - Classified - Food Services EE Ben - OASDI Medicare - Classified - Plant Maintenant EE Ben - OASDI Medicare - Classified - Other General A EE Ben - Retirement in Lieu of OASDI - Cert EE Ben - Retirement in Lieu of OASDI - Cert - Instruction EE Ben - Retirement in Lieu of OASDI - Cert - Instruction EE Ben - Retirement in Lieu of OASDI - Cert - School Ad EE Ben - Retirement in Lieu of OASDI - Cert - School Ad	3302 3302 3302 3302 3302 3302 3302 3302	1000 2100 2700 3600 3700 8100 2100 1000 2420 2700 3110	1,366.46 34.21 807.40 - -
	EE Ben - OASDI Medicare - Classified EE Ben - OASDI Medicare - Classified - Instruction EE Ben - OASDI Medicare - Classified - Instructional Sup EE Ben - OASDI Medicare - Classified - Instructional Sup EE Ben - OASDI Medicare - Classified - School Administ EE Ben - OASDI Medicare - Classified - Pupil Transporta EE Ben - OASDI Medicare - Classified - Pupil Transporta EE Ben - OASDI Medicare - Classified - Food Services EE Ben - OASDI Medicare - Classified - Plant Maintenant EE Ben - OASDI Medicare - Classified - Other General A EE Ben - OASDI Medicare - Classified - Other General A EE Ben - Retirement in Lieu of OASDI - Cert EE Ben - Retirement in Lieu of OASDI - Cert - Instruction EE Ben - Retirement in Lieu of OASDI - Cert - Instruction EE Ben - Retirement in Lieu of OASDI - Cert - School Ad EE Ben - Retirement in Lieu of OASDI - Cert - School Ad EE Ben - Retirement in Lieu of OASDI - Cert - Health Ser	3302 3302 3302 3302 3302 3302 3302 3302	1000 2100 2700 3600 3700 8100 2100 1000 2420 2700 3110 3140	1,366.46 34.21 807.40 - -
	EE Ben - OASDI Medicare - Classified EE Ben - OASDI Medicare - Classified - Instruction EE Ben - OASDI Medicare - Classified - Instructional Sup EE Ben - OASDI Medicare - Classified - Instructional Sup EE Ben - OASDI Medicare - Classified - School Administ EE Ben - OASDI Medicare - Classified - Pupil Transporta EE Ben - OASDI Medicare - Classified - Pupil Transporta EE Ben - OASDI Medicare - Classified - Food Services EE Ben - OASDI Medicare - Classified - Plant Maintenant EE Ben - OASDI Medicare - Classified - Other General A EE Ben - Retirement in Lieu of OASDI - Cert EE Ben - Retirement in Lieu of OASDI - Cert - Instruction EE Ben - Retirement in Lieu of OASDI - Cert - Instruction EE Ben - Retirement in Lieu of OASDI - Cert - School Ad EE Ben - Retirement in Lieu of OASDI - Cert - School Ad	3302 3302 3302 3302 3302 3302 3302 3302	1000 2100 2700 3600 3700 8100 2100 1000 2420 2700 3110	1,366.46 34.21 807.40 - -
	EE Ben - OASDI Medicare - Classified EE Ben - OASDI Medicare - Classified - Instruction EE Ben - OASDI Medicare - Classified - Instructional Sup EE Ben - OASDI Medicare - Classified - Instructional Sup EE Ben - OASDI Medicare - Classified - School Administr EE Ben - OASDI Medicare - Classified - Pupil Transporta EE Ben - OASDI Medicare - Classified - Pupil Transporta EE Ben - OASDI Medicare - Classified - Food Services EE Ben - OASDI Medicare - Classified - Plant Maintenand EE Ben - OASDI Medicare - Classified - Other General A EE Ben - OASDI Medicare - Classified - Other General A EE Ben - Retirement in Lieu of OASDI - Cert EE Ben - Retirement in Lieu of OASDI - Cert - Instruction EE Ben - Retirement in Lieu of OASDI - Cert - Instruction EE Ben - Retirement in Lieu of OASDI - Cert - School Ad EE Ben - Retirement in Lieu of OASDI - Cert - School Ad EE Ben - Retirement in Lieu of OASDI - Cert - Health Ser EE Ben - Retirement in Lieu of OASDI - Cert - Health Ser EE Ben - Retirement in Lieu of OASDI - Cert - Other Gen	3302 3302 3302 3302 3302 3302 3302 3302	1000 2100 2700 3600 3700 8100 2100 1000 2420 2700 3110 3140	1,366.46 34.21 807.40 - -
	EE Ben - OASDI Medicare - Classified EE Ben - OASDI Medicare - Classified - Instruction EE Ben - OASDI Medicare - Classified - Instructional Sup EE Ben - OASDI Medicare - Classified - Instructional Sup EE Ben - OASDI Medicare - Classified - School Administ EE Ben - OASDI Medicare - Classified - Pupil Transporta EE Ben - OASDI Medicare - Classified - Pupil Transporta EE Ben - OASDI Medicare - Classified - Food Services EE Ben - OASDI Medicare - Classified - Plant Maintenant EE Ben - OASDI Medicare - Classified - Other General A EE Ben - OASDI Medicare - Classified - Other General A EE Ben - Retirement in Lieu of OASDI - Cert EE Ben - Retirement in Lieu of OASDI - Cert - Instruction EE Ben - Retirement in Lieu of OASDI - Cert - Instruction EE Ben - Retirement in Lieu of OASDI - Cert - School Ad EE Ben - Retirement in Lieu of OASDI - Cert - School Ad EE Ben - Retirement in Lieu of OASDI - Cert - Health Ser	3302 3302 3302 3302 3302 3302 3302 3302	1000 2100 2700 3600 3700 8100 2100 1000 2420 2700 3110 3140	1,366.46 34.21 807.40 - -
	EE Ben - OASDI Medicare - Classified EE Ben - OASDI Medicare - Classified - Instruction EE Ben - OASDI Medicare - Classified - Instructional Sup EE Ben - OASDI Medicare - Classified - Instructional Sup EE Ben - OASDI Medicare - Classified - School Administr EE Ben - OASDI Medicare - Classified - Pupil Transporta EE Ben - OASDI Medicare - Classified - Pupil Transporta EE Ben - OASDI Medicare - Classified - Food Services EE Ben - OASDI Medicare - Classified - Plant Maintenand EE Ben - OASDI Medicare - Classified - Other General A EE Ben - OASDI Medicare - Classified - Other General A EE Ben - Retirement in Lieu of OASDI - Cert EE Ben - Retirement in Lieu of OASDI - Cert - Instruction EE Ben - Retirement in Lieu of OASDI - Cert - Instruction EE Ben - Retirement in Lieu of OASDI - Cert - School Ad EE Ben - Retirement in Lieu of OASDI - Cert - School Ad EE Ben - Retirement in Lieu of OASDI - Cert - Health Ser EE Ben - Retirement in Lieu of OASDI - Cert - Health Ser EE Ben - Retirement in Lieu of OASDI - Cert - Other Gen	3302 3302 3302 3302 3302 3302 3302 3302	1000 2100 2700 3600 3700 8100 2100 1000 2420 2700 3110 3140	1,366.46 34.21 807.40 - - - 331.73 - - - - - - - - - - - - - - - - - - -
	EE Ben - OASDI Medicare - Classified EE Ben - OASDI Medicare - Classified - Instruction EE Ben - OASDI Medicare - Classified - Instructional Sup EE Ben - OASDI Medicare - Classified - Instructional Sup EE Ben - OASDI Medicare - Classified - School Administr EE Ben - OASDI Medicare - Classified - Pupil Transporta EE Ben - OASDI Medicare - Classified - Pupil Transporta EE Ben - OASDI Medicare - Classified - Food Services EE Ben - OASDI Medicare - Classified - Plant Maintenand EE Ben - OASDI Medicare - Classified - Other General A EE Ben - OASDI Medicare - Classified - Other General A EE Ben - Retirement in Lieu of OASDI - Cert EE Ben - Retirement in Lieu of OASDI - Cert - Instruction EE Ben - Retirement in Lieu of OASDI - Cert - Instruction EE Ben - Retirement in Lieu of OASDI - Cert - School Ad EE Ben - Retirement in Lieu of OASDI - Cert - Guidance - EE Ben - Retirement in Lieu of OASDI - Cert - Health Ser EE Ben - Retirement in Lieu of OASDI - Cert - Other Gen EE Ben - Retirement in Lieu of OASDI - Cert - Other Gen EE Ben - Retirement in Lieu of OASDI - Cert - Other Gen EE Ben - Retirement in Lieu of OASDI - Cert - Other Gen EE Ben - Retirement in Lieu of OASDI - Cert - Other Gen	3302 3302 3302 3302 3302 3302 3302 3302	1000 2100 2700 3600 3700 8100 2100 1000 2420 2700 3110 3140 2100	1,366.46 34.21 807.40 - - - 331.73 - - - - - - - - - - - - - - - - - - -
	EE Ben - OASDI Medicare - Classified EE Ben - OASDI Medicare - Classified - Instruction EE Ben - OASDI Medicare - Classified - Instructional Sup EE Ben - OASDI Medicare - Classified - School Administi EE Ben - OASDI Medicare - Classified - Pupil Transporta EE Ben - OASDI Medicare - Classified - Pupil Transporta EE Ben - OASDI Medicare - Classified - Pupil Transporta EE Ben - OASDI Medicare - Classified - Food Services EE Ben - OASDI Medicare - Classified - Plant Maintenand EE Ben - OASDI Medicare - Classified - Other General A EE Ben - OASDI Medicare - Classified - Other General A EE Ben - Retirement in Lieu of OASDI - Cert EE Ben - Retirement in Lieu of OASDI - Cert - Instruction EE Ben - Retirement in Lieu of OASDI - Cert - Instruction EE Ben - Retirement in Lieu of OASDI - Cert - School Ad EE Ben - Retirement in Lieu of OASDI - Cert - Guidance EE Ben - Retirement in Lieu of OASDI - Cert - Health Ser EE Ben - Retirement in Lieu of OASDI - Cert - Other Gen EE Ben - Retirement in Lieu of OASDI - Cert - Other Gen EE Ben - Retirement in Lieu of OASDI - Cert - Instruction	3302 3302 3302 3302 3302 3302 3302 3302	1000 2100 2700 3600 3700 8100 2100 1000 2420 2700 3110 3140 2100	1,366.46 34.21 807.40 - - - 331.73 - - - - - - - - - - - - - - - - - - -

71 of 96

	EE Ben - Retirement in Lieu of OASDI - Class - Food Ser	3302	3700	-
	EE Ben - Retirement in Lieu of OASDI - Class - Plant Mai	3302	8100	
	EE Ben - Retirement in Lieu of OASDI - Class - Other Ge	3302	2100	
		0002	2100	
	EE Ben - Health & Welfare Benefits - Certificated			53,208.11
	EE Ben - Health & Welfare Benefits - Cert - Instruction	3401	1000	38,560.21
	EE Ben - Health & Welfare Benefits - Cert - Instructional	3401	2420	-
	EE Ben - Health & Welfare Benefits - Cert - School Admin	3401	2700	14,647.90
	EE Ben - Health & Welfare Benefits - Cert - Guidance &	3401	3110	-
	EE Ben - Health & Welfare Benefits - Cert - Health Servic	3401	3140	-
	EE Ben - Health & Welfare Benefits - Cert - Other Genera	3401	2100	-
		0401	2100	
	EE Ben - Health & Welfare Benefits - Classified			26,276.26
	EE Ben - Health & Welfare Benefits - Class - Instruction	3402	1000	14,137.09
	EE Ben - Health & Welfare Benefits - Class - Instructiona	3402	2100	353.90
	EE Ben - Health & Welfare Benefits - Class - School Adm	3402	2700	8,353.22
	EE Ben - Health & Welfare Benefits - Class - Pupil Trans	3402	3600	
	EE Ben - Health & Welfare Benefits - Class - Food Servic	3402	3700	
	EE Ben - Health & Welfare Benefits - Class - Plant Mainte	3402	8100	
	EE Ben - Health & Welfare Benefits - Class - Other Gene	3402	2100	3,432.05
	EL Dell - Fleattin & Wellate Dellents - Class - Other Gene	3402	2100	5,452.05
	EE Ben - Unemployment Insurance - Certificated			177.05
	EE Ben - Unemployment Insurance - Certificated	3501	1000	128.31
		3501	2420	120.31
	EE Ben - Unemployment Insurance - Cert - Instructional I			-
	EE Ben - Unemployment Insurance - Cert - School Admir	3501	2700	48.74
	EE Ben - Unemployment Insurance - Cert - Guidance & C	3501	3110	-
	EE Ben - Unemployment Insurance - Cert - Health Servic	3501	3140	-
	EE Ben - Unemployment Insurance - Cert - Other Genera	3501	2100	-
	FE Dara da anala marte a constructione de la constitución de			07.40
	EE Ben - Unemployment Insurance - Classified	0500	1000	87.43
	EE Ben - Unemployment Insurance - Class - Instruction	3502	1000	47.04
	EE Ben - Unemployment Insurance - Class - Instructiona	3502	2100	1.18
	EE Ben - Unemployment Insurance - Class - School Adm	3502	2700	27.79
	EE Ben - Unemployment Insurance - Class - Pupil Trans	3502	3600	-
	EE Ben - Unemployment Insurance - Class - Food Servic	3502	3700	-
	EE Ben - Unemployment Insurance - Class - Plant Mainte	3502	8100	-
	EE Ben - Unemployment Insurance - Class - Other Gene	3502	2100	11.42
	EE Ben - Workers' Compensation - Certificated			2,308.40
	EE Ben - Workers' Compensation - Cert - Instruction	3601	1000	1,672.91
	EE Ben - Workers' Compensation - Cert - Instructional Lil	3601	2420	-
	EE Ben - Workers' Compensation - Cert - School Adminis	3601	2700	635.49
	EE Ben - Workers' Compensation - Cert - Guidance & Co	3601	3110	-
	EE Ben - Workers' Compensation - Cert - Health Service	3601	3140	-
	EE Ben - Workers' Compensation - Cert - Other General	3601	2100	-
	EE Ben - Workers' Compensation - Classified			1,139.98
	EE Ben - Workers' Compensation - Class - Instruction	3602	1000	613.33
	EE Ben - Workers' Compensation - Class - Instructional	3602	2100	15.35
	EE Ben - Workers' Compensation - Class - School Admir	3602	2700	362.40
	EE Ben - Workers' Compensation - Class - Pupil Transpo	3602	3600	-
	EE Ben - Workers' Compensation - Class - Food Service	3602	3700	-
	EE Ben - Workers' Compensation - Class - Plant Mainten	3602	8100	-
	EE Ben - Workers' Compensation - Class - Other Genera	3602	2100	148.90
1 1				
				-
	EE Ben - OPEB, Allocated			
	EE Ben - OPEB, Allocated - Instruction	3701	1000	-
	EE Ben - OPEB, Allocated - Instruction EE Ben - OPEB, Allocated - School Administration	3701	2700	-
	EE Ben - OPEB, Allocated - Instruction EE Ben - OPEB, Allocated - School Administration EE Ben - OPEB, Allocated - Pupil Transportation	3701 3701		-
	EE Ben - OPEB, Allocated - Instruction EE Ben - OPEB, Allocated - School Administration EE Ben - OPEB, Allocated - Pupil Transportation EE Ben - OPEB, Allocated - Food Services	3701 3701 3701	2700 3600 3700	- - - -
	EE Ben - OPEB, Allocated - Instruction EE Ben - OPEB, Allocated - School Administration EE Ben - OPEB, Allocated - Pupil Transportation	3701 3701	2700 3600	

	EE Ben - OPEB, Active Employees			-
	EE Ben - OPEB, Active Emp - Instruction	3702	1000	-
	EE Ben - OPEB, Active Emp - Instructional Supervision a	3702	2100	-
	EE Ben - OPEB, Active Emp - School Administration	3702	2700	-
	EE Ben - OPEB, Active Emp - Pupil Transportation	3702	3600	-
	EE Ben - OPEB, Active Emp - Food Services	3702	3700	-
	EE Ben - OPEB, Active Emp - Plant Maintenance & Oper	3702	8100	-
	EE Ben - OPEB, Active Emp - Other General Administrat	3702	2100	-
	EE Ben - Other Employment Benefits - Certificated			-
	EE Ben - Other Emp Benefits - Cert - Instruction	3901	1000	-
	EE Ben - Other Emp Benefits - Cert - Instructional Library	3901	2420	-
	EE Ben - Other Emp Benefits - Cert - School Administrati	3901	2700	-
	EE Ben - Other Emp Benefits - Cert - Guidance & Counse	3901	3110	-
	EE Ben - Other Emp Benefits - Cert - Health Services	3901	3140	-
	EE Ben - Other Emp Benefits - Cert - Other General Adm	3901	2100	-
				4.077.05
	EE Ben - Other Employment Benefits - Classified	2000	1000	1,877.85
	EE Ben - Other Emp Benefits - Class - Instruction	3902	1000	1,010.32
	EE Ben - Other Emp Benefits - Class - Instructional Supe	3902	2100	
	EE Ben - Other Emp Benefits - Class - School Administra EE Ben - Other Emp Benefits - Class - Pupil Transportati	3902 3902	2700 3600	596.97
	EE Ben - Other Emp Benefits - Class - Pupil Transportation	3902	3600	-
	EE Ben - Other Emp Benefits - Class - Plot Services	3902	8100	
	EE Ben - Other Emp Benefits - Class - Other General Ad	3902	2100	245.27
		0002	2100	270.21
	TOTAL EMPLOYEE BENEFITS			141,880.89
4)	Books & Supplies			
+)	Approved Textbooks and Core Curricula Materials	4100	1000	117,394.22
	Books and Other Reference Materials	4200	1000	18,538.34
	Materials and Supplies	4300	1000	50,561.95
	Noncapitalized Equipment	4400	1000	137,624.42
	Other Supplies	4300	2700	39,331.98
	Pupil Transportation	4300	3600	9,187.00
	Food Service Supplies	4700	3700	60,006.16
	TOTAL BOOKS AND SUPPLIES			432,644.07
WIT	TE: PLEASE TAKE NOTE OF EXPENSE FUNCTION CODES A TH CDE SACS REPORTING REQUIREMENTS REGARDING EX THE APPROPRIATE FUNCTION CODES Services and Other Operating Expenses	PENSE AL	LOCATIONS	
	Personal Services- School Administration	5800	2700	21,842.70
	Personal Services- Other Gen Administration	5800	7200	9,361.16
	Travel and Conference - School Administration	5200	2700	9,734.09
	Travel and Conference - Other Gen Administration	5200	7200	4,171.75
	Due and Memberships - School Administration	5300	2700	8,411.20
	Due and Memberships - Other Gen Administratin	5300	7200	3,604.83
	Insurance-School Administration	5400	2700	3,776.37
	Insurance - Other General Administration	5400	7200	1,618.44
	Operation and Housekeeping Services	5500	8100	464.22
	Rentals/Leases/Repairs&Noncapitalized Improvements	5600	8700	60,598.95
	Transfers of Direct Cost - School Administration	5800	2700	-
	Transfers of Direct Cost - Other General Admin	5800	7200	-
	Professional Consulting Services& Operating Exp	5800	1000	34,807.25
	Professional Consulting Services& Operating Exp Communications - School Administration	5800	2100	25,282.8
	Communications - School Administration Communications - Other General Administration	5900 5900	2700 7200	5,675.06
	TOTAL SERVICES AND OTHER OPERATING EXPENSE		1200	2,432.17 191,781.06
	TOTAL SERVICES AND OTHER OPERATING EXPENSE		+ +	191,781.00
6)	Depreciation(please note of new functions due to SACS re	equirement	s)	

		Depreciation Expense - Instruction	6900	1000	13,815.36
		Depreciation Expense - Instructional Superv & Admin	6900	2100	-
		TOTAL DEPRECIATION			13,815.36
7))	Other Outgo (excluding Transfers of Indirect Costs)			
	,				
		Tuition for Intruction Under Interdistrict Attendance Agree	7110	9200	
		Tuition, Excess Costs, and/or Deficit Payments	7110	0200	
		Payments to Districts or Charter School	7141	9200	-
		Payments to County Offices	7142	9200	-
		Payments to JPAs	7143	9200	-
		Other Transfers Out	1110	0200	
		All Other Transfers	7281-7283	9200	-
		All Other Transfers Out to All Others	7299	9200	-
		Debt Service	. 200	0200	
		Debt Service-Interest	7438	9100	512.00
		TOTAL OTHER OUTCO (evoluting Transfere of Indirect			512.00
		TOTAL, OTHER OUTGO (excluding Transfers of Indirect OTHER OUTGO-TRANSFERS OF INDIRECT COSTS	Costs)		512.00
		Transfers of Indirect Cost	7310		74.055.00
		Transfers of Indirect Cost-Interfund	7350		74,955.00
	1	TOTAL, OTHER OUTGO-TRANSFERS OF INDIRECT COS			- 74,955.00
8))	Direct Support/Indirect Costs/All Other Financing Uses(p	lease note of	new function	s due to SACS requirements)
	-	Indirect Cost (oversight fees only)	5800	2700	4,737.24
		Indirect Cost (oversight fees only)	5800	7200	2,030.24
		All Other Financing Uses	7699	9100	-
T	ΟΤΑΙ	_ EXPENSES			1,396,471.60
		K: DETAILS OF REVENUE = TOTAL REVENUE- SUMMAR			-
C	HEC	K: DETAILS OF EXPESES = TOTAL EXPENSES - SUMMA	RY; SHOULD	BE ZERO ; OR	

05401		NA CHARTER SCHOOL			-
		SCHOOLS - FUND 62			
	FY15-16 UNA	UDITED ACTUALS - DUE DATE: AUGUST 5, 2016 (FRIDAY)		
		SE TAKE NOTE OF NEW RESOURCE CODES AND I		FUNCTION	
		ED TO COMPLY WITH CDE SACS REPORTING REC		TUNCTION	
	BALANCE SH	IEET - FULL ACCRUAL			
-					
					UNAUDITED ACTUALS
			Object	Resource	
	ASSETS		Object Codes	Codes	AS OF 6/30/16
	Cash		Codes	Codes	AS OF 6/30/16
		nty Treasury	9110	+	
		ir Value Adjustment to Cash in County Treasury	9110		
	b) In Ban		9110		1,366,956.
	,	blving Fund	9130		1,300,330.
		scal Agent	9130		
		on awaiting deposit	9135		
	Investments		9150		
	Accounts Rec	aivabla	9200		2,773.
		ntor Government	9200		816,915.
	Stores	lior Government	9290		616,915.
	Prepaid Exper	adituraa			42,468.
			9330		42,408.
	Other Current	ASSets	9340		
	Fixed Assets:		0.110		
	a) Land		9410		-
		rovements	9420		118,763.
		cumulated Depreciation-Land Improvements	9425		(49,742.
	d) Buildings		9430		1,146,087.
		cumulated Depreciation-Buildings	9435		(830,403.
	f) Equipmer		9440		656,506.
		cumulated Depreciation-Equipment	9445		(492,191.
	h) Work in F	rogress	9450		185,315.
	TOTAL ASSI	-15			2,963,449.
	LIABILITIES		0500		004.000
	Accounts Pay		9500		201,366.
		r Governments	9590		12,509.
	Current Loans		9640		1,843.
	Unearned Rev		9650		-
	Long-Term Lia		0004		
		stemployment Benefits	9664		
		ated Absences	9665		16,158.
	COPs Pa		9666		
		eases Payable	9667		
		venue Bonds Payable	9668		
	Other Ge	neral Long-Term Debt	9669		
	TOTAL LIAB	ILITIES			231,878.
	NET POSITIO	N, JUNE 30			2,731,570.

					CARRY FORWARD NEXT F
					JAL TO ZERO (GREEN SHAI
SI		IENT OF REVENUES, EXPENSES AND CHANGES IN NE	- I POSITION		
					UNAUDITED ACTUA
			Object	Function	
			Codes	Codes	AS OF 6/30/16
Α.		(ENUES (SummarySee details below)	0040.0000		0.404.0
	1) 2)	LCFF Sources Federal Revenue	8010-8099 8100-8299		3,121,9 3,486,8
	2) 3)	Other State Revenue	8300-8599		1,122,9
	4)	Other Local Revenue	8600-8799		86,7
	- /				
	5)	TOTAL REVENUES			7,818,5
В.		ENSES	4000 4000		1.017.0
	1) 2)	Certificated Salaries Classified Salaries	1000-1999 2000-2999		1,017,6
	3)	Employee Benefits	3000-3999		491,3
	4)	Books & Supplies	4000-4999		1,030,1
	5)	Services and Other Operting Expenses	5000-5999		3,443,4
	6)	Depreciation	6000-6999		159,5
	-	Other Outre (avaluating Transfers of indirect Costs)	7100-7299,		10
	7) 8)	Other Outgo (excluding Transfers of indirect Costs) Other Outgo - Transfers of Indirect Costs	7400-7499 7300-7399		4,0
	0)		7300-7399		490,3
	9)	TOTAL EXPENSES			7,235,3
C.	EXC	ESS (DEFICIENCY) OF REVENUES OVER EXPENSES I	BEFORE OTHER I	FINANCING	SOU 583,1
D.		IER FINANCING SOURCES/USES			
	1)	Interfund Transfers			
		a) Transfers In	8900-8929		
		b) Transfers Out	7600-7629		
	2)	Other Sources/Uses			
	2)		0000 0070		
		a) Sources b) Uses	8930-8979 7630-7699		
			1030-1099		
	3)	Contributions	8980-8999		
	4)	TOTAL OTHER FINANCING SOURCES/USES			
E.	NET	INCREASE (DECREASE) IN NET POSITION			583,1

F.	NET	POS	ITION			
	1)		ginning Net Position			
	.,		As of June 30,2015 - Unaudited	9791		2,148,377.34
			Audit Adjustments	9793		(2.34
			Other Restatements	9795		(0.70
		,	Adjusted Beginning Net Position	5755		2,148,374.30
		e)	Adjusted Deginining Net Position			2,140,574.50
	2)	En	ding Net Position, June 30			2,731,570.52
	-/		Components of Ending Net Position			
		a)	Net Investment in Capital Assets	9796		734,335.9
			Restricted Net Position	9797		17,231.0
			Unrestricted Net Position	9790		1,980,003.5
		0)		5150		1,500,000.5
						UNAUDITED ACTUALS
				SACS	Resource	
Rey	vonuo	e (Di	ETAILS)	Object	Codes	AS OF 6/30/16
Ke	1)		FF Sources	Object	ooues	
	1)		ncipal Apportionment			
			State Aid	8011	0000	1 027 050 0
			State Aid - Prior Years			1,927,950.0
			Education Protection Account State Aid (EPA) - CY	8019 8012	0000	(12,280.0) 493,361.0
			FF Transfers	0012	1400	493,301.0
		LC	Unrestricted LCFF Transfers - Current Year	8091	0000	
						-
			All Other LCFF Transfer- Current Year	8091	0000	-
			Transfers to Charter Schools in lieu of Property Taxes	8096	0000	700,282.0
			In Lieu of PropTax - Prior Year	8096	0000	12,628.0
			Property Taxes Transfers	8097	0000	-
			LCFF/Revenue Limit Transfers - Prior Years	8099	0000	-
		то	TAL LCFF SOURCES			2 424 044 0
		10	TAL LOFF SOURCES			3,121,941.0
	2)	Fo	deral Revenue			
	2)	-	Special Ed: IDEA Basic Local Assistance - CY	8181	3310	68,868.1
			Special Ed: IDEA Basic Local Assistance - OT	8181	3310	(14.3
			Special Education Discretionary Grants	8182	3310	(14.3
			Child Nutrition Programs	8220	5310	274,436.9
			NCLB: T1,Part A Basic Grts Low-Inc & Neglected	8290	3010	128,987.0
			NCLB: T1,Part A Basic School Support	8290	3020	-
			NCLB: Title I, Part D, Local Delinquent Programs	8290	3025	-
	_		Carl D. Perkins Career & Technical Education :Secondar	8290	3550	-
			NCLB:TII, Part A, Teacher Quality	8290	4035	1,961.0
	_		NCLB:TII, Part A, Administrator Training	8290	4036	-
	_		NCLB:TII, Part D, Enhancing Education Through Technol	8290	4045	-
	_		NCLB:TII, Part D, Enhancing Education Through Technol	8290	4046	-
			NCLB:TIII,Immigrant Education Program	8290	4201	349.0
			NCLB:TIII, Limited English Proficient (LEP) Student Prog	8290	4203	6,181.0
			NCLB:TitleV, Part B, Public Charter Schools Grant Progra	8290	4610	-
			Med-Cal Billing Option (Medical Assistance Program)	8290	5640	7,366.7
			Other Federal Revenues:	8290	5810	2,998,689.8
			Others (please insert description below)			
			Federal Revenues PYA			-
			GEAR UP GRANT			2,144,046.0
			SCHOOL CLIMATE GRANT			784,615.6
			FSCS GRANT			70,028.2
						-

	<u> </u>			
 	TOTAL FEDERAL REVENUE			3,486,825
 				C, 100,020
 3)	OTHER STATE REVENUE			
	Other State Apportionments			
	Special Education Master Plan			
	Special Education AB602 - CY	8311	6500	203,036
	Special Education AB602 - Prior Years	8311	6500	4,552.
	All Special Ed Apportionments-Current Year	8311	6500	
	Year Round School Incentive	8425	0000	
	Child Nutrition	8520	5310	24,168
	Mandated Costs Reimbursement	8550	0000	194,979
	Lottery:Unrestricted (Non Prop 20)	8560	1100	52,965
	State Lottery- Instructional Materials-Prop 20	8560	6300	17,487
	After School Education and Safety (ASES)	8590	6010	150,000
	Charter School Facility Grant	8590	6030	393,884
	Educator Effectiveness	859 0	6264	27,131
	Career Technical Education Incentive Grant Program	859 0	6387	
	Quality Education Investment Act	8590	7400	
 	Common Core Standards	8590	7405	
 	All other State Revenues:	8590	7810	54,784
 	Others (please insert description below)		1	
 +	Prior Year			
 +	PROP 39 - CLEAN ENERGY		6230	54,784
 +				
 -				
 -				
 	<u></u>			
 -				
-				
	TOTAL OTHER STATE REVENUE			1,122,989
4)	Other Local Revenues			
 	Sales	8631	0000	
	Sales Sale of Equipment/Supplies	8631 8632	0000	
 <u> </u>	Sales Sale of Equipment/Supplies Sale of Publications	8632	0000	
 	Sales Sale of Equipment/Supplies Sale of Publications Food Service Sales	8632 8634	0000 5310	
	Sales Sale of Equipment/Supplies Sale of Publications Food Service Sales Other Sales	8632 8634 8639	0000 5310 0000	
	Sales Sale of Equipment/Supplies Sale of Publications Food Service Sales Other Sales Leases & Rentals	8632 8634 8639 8650	0000 5310 0000 0000	
	Sales Sale of Equipment/Supplies Sale of Publications Food Service Sales Other Sales Leases & Rentals Interest	8632 8634 8639 8650 8660	0000 5310 0000 0000 0000	
	Sales Sale of Equipment/Supplies Sale of Publications Food Service Sales Other Sales Leases & Rentals Interest Net Increase (Decrease) in the Fair Value of Investments	8632 8634 8639 8650	0000 5310 0000 0000	
	Sales Sale of Equipment/Supplies Sale of Publications Food Service Sales Other Sales Leases & Rentals Interest Net Increase (Decrease) in the Fair Value of Investments Fees and Contracts	8632 8634 8639 8650 8660 8662	0000 5310 0000 0000 0000 0000	
	Sales Sale of Equipment/Supplies Sale of Publications Food Service Sales Other Sales Leases & Rentals Interest Net Increase (Decrease) in the Fair Value of Investments Fees and Contracts Child Development Parent Fees	8632 8634 8639 8650 8660 8662 8662 86673	0000 5310 0000 0000 0000 0000	
	Sales Sale of Equipment/Supplies Sale of Publications Food Service Sales Other Sales Leases & Rentals Interest Net Increase (Decrease) in the Fair Value of Investments Fees and Contracts Child Development Parent Fees Transportation Fees from Indiviuals	8632 8634 8639 8650 8660 8662 8662 8673 8689	0000 5310 0000 0000 0000 0000 0000 0000	
	Sales Sale of Equipment/Supplies Sale of Publications Food Service Sales Other Sales Leases & Rentals Interest Net Increase (Decrease) in the Fair Value of Investments Fees and Contracts Child Development Parent Fees Transportation Fees from Indiviuals Interagency Services	8632 8634 8639 8650 8660 8662 8662 8673 8689 8677	0000 5310 0000 0000 0000 0000 0000 0000	
	Sales Sale of Equipment/Supplies Sale of Publications Food Service Sales Other Sales Leases & Rentals Interest Net Increase (Decrease) in the Fair Value of Investments Fees and Contracts Child Development Parent Fees Transportation Fees from Indiviuals Interagency Services All Other Fees & Contracts	8632 8634 8639 8650 8660 8662 8673 8689 8677 8689	0000 5310 0000 0000 0000 0000 0000 0000	309
	Sales Sale of Equipment/Supplies Sale of Publications Food Service Sales Other Sales Leases & Rentals Interest Net Increase (Decrease) in the Fair Value of Investments Fees and Contracts Child Development Parent Fees Transportation Fees from Indiviuals Interagency Services All Other Fees & Contracts Other Local Revenues	8632 8634 8639 8650 8660 8662 8662 8673 8689 8677	0000 5310 0000 0000 0000 0000 0000 0000	309 309 61,934
	Sales Sale of Equipment/Supplies Sale of Publications Food Service Sales Other Sales Leases & Rentals Interest Net Increase (Decrease) in the Fair Value of Investments Fees and Contracts Child Development Parent Fees Transportation Fees from Indiviuals Interagency Services All Other Fees & Contracts Other Local Revenues Grants/Donations	8632 8634 8639 8650 8660 8662 8673 8689 8677 8689	0000 5310 0000 0000 0000 0000 0000 0000	309 309 61,934 10,000
	Sales Sale of Equipment/Supplies Sale of Publications Food Service Sales Other Sales Leases & Rentals Interest Net Increase (Decrease) in the Fair Value of Investments Fees and Contracts Child Development Parent Fees Transportation Fees from Indiviuals Interagency Services All Other Fees & Contracts Other Local Revenues Grants/Donations Fund Raising/Others	8632 8634 8639 8650 8660 8662 8673 8689 8677 8689	0000 5310 0000 0000 0000 0000 0000 0000	309 309 61,934 10,000 19,828
	Sales Sale of Equipment/Supplies Sale of Publications Food Service Sales Other Sales Leases & Rentals Interest Net Increase (Decrease) in the Fair Value of Investments Fees and Contracts Child Development Parent Fees Transportation Fees from Indiviuals Interagency Services All Other Fees & Contracts Grants/Donations Fund Raising/Others All Other Local	8632 8634 8639 8650 8660 8662 8673 8689 8677 8689	0000 5310 0000 0000 0000 0000 0000 0000	309 309 61,934 10,000 19,828 27,619
	Sales Sale of Equipment/Supplies Sale of Publications Food Service Sales Other Sales Leases & Rentals Interest Net Increase (Decrease) in the Fair Value of Investments Fees and Contracts Child Development Parent Fees Transportation Fees from Indiviuals Interagency Services All Other Fees & Contracts Other Local Revenues Grants/Donations Fund Raising/Others	8632 8634 8639 8650 8660 8662 8673 8689 8677 8689	0000 5310 0000 0000 0000 0000 0000 0000	309 309 61,934 10,000 19,828 27,619
	Sales Sale of Equipment/Supplies Sale of Publications Food Service Sales Other Sales Leases & Rentals Interest Net Increase (Decrease) in the Fair Value of Investments Fees and Contracts Child Development Parent Fees Transportation Fees from Indiviuals Interagency Services All Other Fees & Contracts Grants/Donations Fund Raising/Others All Other Local	8632 8634 8639 8650 8660 8662 8673 8689 8677 8689	0000 5310 0000 0000 0000 0000 0000 0000	309 309 61,934 10,000 19,828 27,619
	Sales Sale of Equipment/Supplies Sale of Publications Food Service Sales Other Sales Leases & Rentals Interest Net Increase (Decrease) in the Fair Value of Investments Fees and Contracts Child Development Parent Fees Transportation Fees from Indiviuals Interagency Services All Other Fees & Contracts Grants/Donations Fund Raising/Others All Other Local	8632 8634 8639 8650 8660 8662 8662 8673 8689 8677 8689	0000 5310 0000 0000 0000 0000 0000 0000	309 309 61,934 10,000 19,828 27,619
	Sales Sale of Equipment/Supplies Sale of Publications Food Service Sales Other Sales Leases & Rentals Interest Net Increase (Decrease) in the Fair Value of Investments Fees and Contracts Child Development Parent Fees Transportation Fees from Indiviuals Interagency Services All Other Fees & Contracts Grants/Donations Fund Raising/Others All Other Local	8632 8634 8639 8650 8660 8662 8662 8673 8689 8677 8689	0000 5310 0000 0000 0000 0000 0000 0000	309 309 61,934 10,000 19,828 27,619 4,487
	Sales Sale of Equipment/Supplies Sale of Publications Food Service Sales Other Sales Leases & Rentals Interest Net Increase (Decrease) in the Fair Value of Investments Fees and Contracts Child Development Parent Fees Transportation Fees from Indiviuals Interagency Services All Other Fees & Contracts Grants/Donations Fund Raising/Others All Other Local	8632 8634 8639 8650 8660 8662 8662 8673 8689 8677 8689	0000 5310 0000 0000 0000 0000 0000 0000	309 309 61,934 10,000 19,828 27,619
	Sales Sale of Equipment/Supplies Sale of Publications Food Service Sales Other Sales Leases & Rentals Interest Net Increase (Decrease) in the Fair Value of Investments Fees and Contracts Child Development Parent Fees Transportation Fees from Indiviuals Interagency Services All Other Fees & Contracts Grants/Donations Fund Raising/Others All Other Local	8632 8634 8639 8650 8660 8662 8662 8673 8689 8677 8689	0000 5310 0000 0000 0000 0000 0000 0000	309 309 61,934 10,000 19,828 27,619

i		Tables	074.0	0000	· · · · · · · · · · · · · · · · · · ·
		Tuition	8710	0000	-
		All Other Transfers In	8781-8783	0000	-
		Transfers of Apportionments			-
		Special Education SELPA Transfers			
		From Districts or Charter Schools	8791	6500	24,510.69
		From County Offices	8792	6500	-
		From JPAs	8793	6500	-
		Other Transfers of Apportionments			
		From Districts or Charter Schools	8791	0000	-
		From County Offices	8792	0000	-
		From JPAs	8793	0000	-
		All Other Transfers in from All Others	8799	0000	
		TOTAL OTHER LOCAL REVENUE	0799	0000	-
		IOTAL OTHER LOCAL REVENUE			86,754.36
	тот				7 040 500 00
	101	AL REVENUES			7,818,509.90
E	xpeses	by Sub-object			
					UNAUDITED ACTUALS
			SACS		
			Object	FUNCTION	AS OF 6/30/16
	4)	Certificated Salaries	,		
	1)		4400	4000	054,000,04
		Teachers' Salaries	1100	1000	851,903.34
		Librarians	1200	2420	-
		Guidance, Welfare, & Counseling Services	1200	3110	-
		Pupil Support Salaries	1200	3140	-
		Supervisors' and Administrators' Salaries	1300	2700	165,776.83
		Other Certificated Salaries	1900	2100	-
		TOTAL CERTIFICATED SALARIES			1,017,680.17
					,. ,
	2)	Classified Salaries			
		Classified Instructional Salaries	2100	1000	260,910.04
		Classified Supervisors' and Administrators' Salaries	2300	2100	83,186.86
		Clerical, Technical and Office Salaries	2400	2700	183,948.15
			2400	3600	103,940.15
		Classified Transportation Salaries			-
		Classified Food Services Salaries	2200	3700	-
		Classified Maintenance & Operations	2200	8100	30,031.80
		Other Classified	2900	2100	40,670.73
		TOTAL CLASSIFIED SALARIES			598,747.58
	3)	Employee Benefits			
		EE Ben - STRS - Certificated			107,426.35
		EE Ben - STRS - Certificated - Instruction	3101	1000	89,926.94
		EE Ben - STRS - Certificated - Instructional Library, Medi	3101	2420	
		EE Ben - STRS - Certificated - School Administration	3101	2700	17,499.41
├ ───┼─		EE Ben - STRS - Certificated - Guidance & Counseling S	3101	3110	
	-	EE Ben - STRS - Certificated - Health Services	3101	3140	
├ ───┼─					-
		EE Ben - STRS - Certificated - Other General Admin	3101	2100	-
		EE Ben - STRS - Classified			-
		EE Ben - STRS - Classified - Instruction	3102	1000	-
		EE Ben - STRS - Classified - Instructional Supv and Adm	3102	2100	-
		EE Ben - STRS - Classified - School Administration	3102	2700	-
		EE Ben - STRS - Classified - Pupil Transportation	3102	3600	-
		EE Ben - STRS - Classified - Food Services	3102	3700	-
 +		EE Ben - STRS - Classified - Plant Maintenance & Opera	3102	8100	-
├ ───└─		EE Ben - STRS - Classified - Plant Maintenance & Opera	3102	2100	-
			3102	2100	-
├ ───┤				+	
		EE Ben - PERS - Certificated			-
		EE Ben - PERS - Certificated - Instruction	3201	1000	-
		E of O			0/17/2010 1.22

EE Ben - PERS - Certificated - Instructional Library, Med	3201	2420	-
EE Ben - PERS - Certificated - School Administration	3201	2700	-
EE Ben - PERS - Certificated - Guidance & Counseling \$	3201	3110	-
EE Ben - PERS - Certificated - Health Services	3201	3140	-
EE Ben - PERS - Certificated - Other General Admin	3201	2100	
	0201	2100	
EE Bon DEDS Closeified			
EE Ben - PERS - Classified		4000	-
EE Ben - PERS - Classified - Instruction	3202	1000	-
EE Ben - PERS - Classified - Instructional Supv and Adm	3202	2100	-
EE Ben - PERS - Classified - School Administration	3202	2700	-
EE Ben - PERS - Classified - Pupil Transportation	3202	3600	-
EE Ben - PERS - Classified - Food Services	3202	3700	-
EE Ben - PERS - Classified - Plant Maintenance & Opera	3202	8100	-
EE Ben - PERS - Classified - Other General Administratio	3202	2100	-
EE Ben - OASDI Reg - Certificated			-
EE Ben - OASDI Reg - Certificated - Instruction	3301	1000	
			-
EE Ben - OASDI Reg - Certificated - Instructional Library,	3301	2420	-
EE Ben - OASDI Reg - Certificated - School Administratio	3301	2700	-
EE Ben - OASDI Reg - Certificated - Guidance & Counse	3301	3110	<u> </u>
EE Ben - OASDI Reg - Certificated - Health Services	3301	3140	-
EE Ben - OASDI Reg - Certificated - Other General Admi	3301	2100	-
EE Ben - OASDI Reg - Classified			37,065.63
EE Ben - OASDI Reg - Classified - Instruction	3302	1000	16,151.71
EE Ben - OASDI Reg - Classified - Instructional Supervis	3302	2100	5,149.70
EE Ben - OASDI Reg - Classified - Instructional Supervis	3302	2700	11,387.36
-			11,307.30
EE Ben - OASDI Reg - Classified - Pupil Transportation	3302	3600	-
EE Ben - OASDI Reg - Classified - Food Services	3302	3700	-
EE Ben - OASDI Reg - Classified - Plant Maintenance &	3302	8100	1,859.13
EE Ben - OASDI Reg - Classified - Other General Admini	3302	2100	2,517.73
EE Ben - OASDI Medicare - Certificated			14,899.03
EE Ben - OASDI Medicare - Certificated - Instruction	3301	1000	12,472.02
EE Ben - OASDI Medicare - Certificated - Instructional Lil	3301	2420	-
EE Ben - OASDI Medicare - Certificated - School Adminis	3301	2700	2,427.00
EE Ben - OASDI Medicare - Certificated - Guidance & Co	3301	3110	
EE Ben - OASDI Medicare - Certificated - Health Services	3301	3140	
EE Ben - OASDI Medicare - Certificated - Other General	3301	2100	
EL Berr - OASDI Medicare - Certificated - Other General	3301	2100	-
FE Day OAODI Madiaana Olaasifiad			0.705.77
EE Ben - OASDI Medicare - Classified	0000	4000	8,765.77
EE Ben - OASDI Medicare - Classified - Instruction	3302	1000	3,819.77
EE Ben - OASDI Medicare - Classified - Instructional Sup	3302	2100	1,217.87
EE Ben - OASDI Medicare - Classified - School Administr	3302	2700	2,693.03
EE Ben - OASDI Medicare - Classified - Pupil Transporta	3302	3600	-
EE Ben - OASDI Medicare - Classified - Food Services	3302	3700	-
EE Ben - OASDI Medicare - Classified - Plant Maintenand	3302	8100	439.67
EE Ben - OASDI Medicare - Classified - Other General A	3302	2100	595.43
EE Ben - Retirement in Lieu of OASDI - Cert			
EE Ben - Retirement in Lieu of OASDI - Cert - Instruction	3301	1000	
EE Ben - Retirement in Lieu of OASDI - Cert - Instruction	3301	2420	-
			-
EE Ben - Retirement in Lieu of OASDI - Cert - School Ad	3301	2700	-
EE Ben - Retirement in Lieu of OASDI - Cert - Guidance	3301	3110	-
EE Ben - Retirement in Lieu of OASDI - Cert - Health Ser	3301	3140	-
EE Ben - Retirement in Lieu of OASDI - Cert - Other Gen	3301	2100	-
EE Ben - Retirement in Lieu of OASDI - Classified			-
EE Ben - Retirement in Lieu of OASDI - Class - Instructio	3302	1000	-
EE Ben - Retirement in Lieu of OASDI - Class - Instructio	3302	2100	-
EE Ben - Retirement in Lieu of OASDI - Class - School A	3302	2700	-
EE Ben - Retirement in Lieu of OASDI - Class - Pupil Tra	3302	3600	
	0002	0000	

	EE Ben - Retirement in Lieu of OASDI - Class - Food Ser	3302	3700	-
	EE Ben - Retirement in Lieu of OASDI - Class - Plant Mai	3302	8100	-
	EE Ben - Retirement in Lieu of OASDI - Class - Other Ge	3302	2100	-
	EE Ben - Health & Welfare Benefits - Certificated			190,617.3
	EE Ben - Health & Welfare Benefits - Cert - Instruction	3401	1000	159,566.3
	EE Ben - Health & Welfare Benefits - Cert - Instructional	3401	2420	-
	EE Ben - Health & Welfare Benefits - Cert - School Admin	3401	2700	31,050.9
	EE Ben - Health & Welfare Benefits - Cert - Guidance & (3401	3110	-
	EE Ben - Health & Welfare Benefits - Cert - Health Servic	3401	3140	-
	EE Ben - Health & Welfare Benefits - Cert - Other Genera	3401	2100	-
	EE Ben - Health & Welfare Benefits - Classified		1000	112,148.8
	EE Ben - Health & Welfare Benefits - Class - Instruction	3402	1000	48,869.9
	EE Ben - Health & Welfare Benefits - Class - Instructiona	3402	2100	15,581.3
	EE Ben - Health & Welfare Benefits - Class - School Adm	3402	2700	34,454.5
	EE Ben - Health & Welfare Benefits - Class - Pupil Trans	3402	3600	-
	EE Ben - Health & Welfare Benefits - Class - Food Servic	3402	3700	-
	EE Ben - Health & Welfare Benefits - Class - Plant Mainte	3402	8100	5,625.1
	EE Ben - Health & Welfare Benefits - Class - Other Gene	3402	2100	7,617.8
	EE Ben - Unemployment Insurance - Certificated	0504	1000	444.0
	EE Ben - Unemployment Insurance - Cert - Instruction	3501	1000	371.6
	EE Ben - Unemployment Insurance - Cert - Instructional I	3501	2420	-
	EE Ben - Unemployment Insurance - Cert - School Admir	3501	2700	72.3
	EE Ben - Unemployment Insurance - Cert - Guidance & C	3501	3110	-
	EE Ben - Unemployment Insurance - Cert - Health Servic	3501	3140	-
	EE Ben - Unemployment Insurance - Cert - Other Genera	3501	2100	-
				004.0
	EE Ben - Unemployment Insurance - Classified	3502	1000	261.2
	EE Ben - Unemployment Insurance - Class - Instruction	3502		36.2
	EE Ben - Unemployment Insurance - Class - Instructiona		2100	
	EE Ben - Unemployment Insurance - Class - School Adm	3502 3502	2700	80.2
	EE Ben - Unemployment Insurance - Class - Pupil Trans		3600	-
	EE Ben - Unemployment Insurance - Class - Food Servic	3502 3502	3700 8100	-
	EE Ben - Unemployment Insurance - Class - Plant Mainte EE Ben - Unemployment Insurance - Class - Other Gene	3502	2100	13.1
	EE Beit - Oriempioyment insurance - Class - Other Gene	3002	2100	17.7
	EE Ben - Workers' Compensation - Certificated			11 640 2
	EE Ben - Workers' Compensation - Certificated	3601	1000	11,649.2
	EE Ben - Workers' Compensation - Cert - Instruction	3601	2420	9,731.0
	EE Ben - Workers' Compensation - Cert - Instructional El	3601	2420	1,897.6
	EE Ben - Workers' Compensation - Cert - School Adminis	3601	3110	1,097.0
	EE Ben - Workers' Compensation - Cert - Guidance & Ce	3601	3140	-
	EE Ben - Workers' Compensation - Cert - Other General	3601	2100	
	EL Ben - Workers Compensation - Cent - Other Ceneral	3001	2100	
	EE Ben - Workers' Compensation - Classified			6,853.8
	EE Ben - Workers' Compensation - Class - Instruction	3602	1000	2,986.6
1 1	EE Ben - Workers' Compensation - Class - Instructional \$	3602	2100	952.2
		0002		
		3602	2700	
	EE Ben - Workers' Compensation - Class - School Admir	3602	2700	2,105.6
	EE Ben - Workers' Compensation - Class - School Admir EE Ben - Workers' Compensation - Class - Pupil Transpo	3602	3600	2,105.6
	EE Ben - Workers' Compensation - Class - School Admir EE Ben - Workers' Compensation - Class - Pupil Transpc EE Ben - Workers' Compensation - Class - Food Service	3602 3602	3600 3700	-
	EE Ben - Workers' Compensation - Class - School Admir EE Ben - Workers' Compensation - Class - Pupil Transpo EE Ben - Workers' Compensation - Class - Food Service EE Ben - Workers' Compensation - Class - Food Service EE Ben - Workers' Compensation - Class - Plant Mainten	3602 3602 3602	3600 3700 8100	- 343.7
	EE Ben - Workers' Compensation - Class - School Admir EE Ben - Workers' Compensation - Class - Pupil Transpc EE Ben - Workers' Compensation - Class - Food Service	3602 3602	3600 3700	343.7
	EE Ben - Workers' Compensation - Class - School Admir EE Ben - Workers' Compensation - Class - Pupil Transpo EE Ben - Workers' Compensation - Class - Food Service EE Ben - Workers' Compensation - Class - Plant Mainten EE Ben - Workers' Compensation - Class - Other Genera	3602 3602 3602	3600 3700 8100	- - 343.7
	EE Ben - Workers' Compensation - Class - School Admir EE Ben - Workers' Compensation - Class - Pupil Transpo EE Ben - Workers' Compensation - Class - Food Service EE Ben - Workers' Compensation - Class - Plant Mainten EE Ben - Workers' Compensation - Class - Other Genera EE Ben - OPEB, Allocated	3602 3602 3602 3602	3600 3700 8100 2100	- - 343.7
	EE Ben - Workers' Compensation - Class - School Admir EE Ben - Workers' Compensation - Class - Pupil Transpo EE Ben - Workers' Compensation - Class - Food Service EE Ben - Workers' Compensation - Class - Plant Mainten EE Ben - Workers' Compensation - Class - Plant Mainten EE Ben - Workers' Compensation - Class - Other Genera EE Ben - OPEB, Allocated EE Ben - OPEB, Allocated - Instruction	3602 3602 3602 3602 3602 3701	3600 3700 8100 2100 1000	343.7
	EE Ben - Workers' Compensation - Class - School Admir EE Ben - Workers' Compensation - Class - Pupil Transpo EE Ben - Workers' Compensation - Class - Food Service EE Ben - Workers' Compensation - Class - Food Service EE Ben - Workers' Compensation - Class - Plant Mainten EE Ben - Workers' Compensation - Class - Other Genera EE Ben - OPEB, Allocated EE Ben - OPEB, Allocated - Instruction EE Ben - OPEB, Allocated - School Administration	3602 3602 3602 3602 3701 3701	3600 3700 8100 2100 	- 343.7
	EE Ben - Workers' Compensation - Class - School Admir EE Ben - Workers' Compensation - Class - Pupil Transpo EE Ben - Workers' Compensation - Class - Food Service EE Ben - Workers' Compensation - Class - Food Service EE Ben - Workers' Compensation - Class - Plant Mainten EE Ben - Workers' Compensation - Class - Other Genera EE Ben - OPEB, Allocated EE Ben - OPEB, Allocated - Instruction EE Ben - OPEB, Allocated - School Administration EE Ben - OPEB, Allocated - Pupil Transportation	3602 3602 3602 3602 3701 3701 3701 3701	3600 3700 8100 2100 1000 2700 3600	- 343.7 465.5
	EE Ben - Workers' Compensation - Class - School Admir EE Ben - Workers' Compensation - Class - Pupil Transpo EE Ben - Workers' Compensation - Class - Food Service EE Ben - Workers' Compensation - Class - Food Service EE Ben - Workers' Compensation - Class - Plant Mainten EE Ben - Workers' Compensation - Class - Other Genera EE Ben - OPEB, Allocated EE Ben - OPEB, Allocated - Instruction EE Ben - OPEB, Allocated - School Administration	3602 3602 3602 3602 3701 3701	3600 3700 8100 2100 	- 343.7

	EE Ben - OPEB, Active Employees			-
	EE Ben - OPEB, Active Emp - Instruction	3702	1000	-
	EE Ben - OPEB, Active Emp - Instructional Supervision a	3702	2100	-
	EE Ben - OPEB, Active Emp - School Administration	3702	2700	-
	EE Ben - OPEB, Active Emp - Pupil Transportation	3702	3600	-
	EE Ben - OPEB, Active Emp - Food Services	3702	3700	-
	EE Ben - OPEB, Active Emp - Plant Maintenance & Oper	3702	8100	-
	EE Ben - OPEB, Active Emp - Other General Administrat	3702	2100	-
	EE Ben - Other Employment Benefits - Certificated			
	EE Ben - Other Employment Benefits - Cert - Instruction	3901	1000	-
	EE Ben - Other Emp Benefits - Cert - Instructional Library	3901	2420	
	EE Ben - Other Emp Benefits - Cert - Middedional Elsfarly	3901	2700	
	EE Ben - Other Emp Benefits - Cert - Guidance & Counse	3901	3110	
	EE Ben - Other Emp Benefits - Cert - Health Services	3901	3140	
	EE Ben - Other Emp Benefits - Cert - Other General Adm	3901	2100	-
	EE Ben - Other Employment Benefits - Classified			1,236.9
	EE Ben - Other Emp Benefits - Class - Instruction	3902	1000	539.0
	EE Ben - Other Emp Benefits - Class - Instructional Supe	3902	2100	171.8
	EE Ben - Other Emp Benefits - Class - School Administra	3902	2700	380.02
	EE Ben - Other Emp Benefits - Class - Pupil Transportation	3902	3600	-
	EE Ben - Other Emp Benefits - Class - Food Services	3902	3700	-
	EE Ben - Other Emp Benefits - Class - Plant Maintenance	3902	8100	62.0
	EE Ben - Other Emp Benefits - Class - Other General Ad	3902	2100	84.0
	TOTAL EMPLOYEE BENEFITS			491,368.2
4)	Books & Supplies			
.,	Approved Textbooks and Core Curricula Materials	4100	1000	846.7
	Books and Other Reference Materials	4200	1000	6,756.6
	Materials and Supplies	4300	1000	170,229.0
	Noncapitalized Equipment	4400	1000	231,955.2
	Other Supplies	4300	2700	215,662.0
	Pupil Transportation	4300	3600	54,099.8
	Food Service Supplies	4700	3700	350,642.5
	TOTAL BOOKS AND SUPPLIES			1,030,192.0
TIW	TE: PLEASE TAKE NOTE OF EXPENSE FUNCTION CODES A TH CDE SACS REPORTING REQUIREMENTS REGARDING EX THE APPROPRIATE FUNCTION CODES Services and Other Operating Expenses			
	Personal Services- School Administration	5800	2700	49,509.0
	Personal Services- Other Gen Administration	5800	7200	21,218.1
	Travel and Conference - School Administration	5200	2700	57,190.7
	Travel and Conference - Other Gen Administration	5200	7200	24,510.3
	Due and Memberships - School Admininstration	5300	2700	23,823.6
	Due and Memberships - Other Gen Administratin	5300	7200	10,210.1
	Insurance-School Administration	5400	2700	16,049.6
	Insurance - Other General Administration	5400	7200	6,878.4
	Operation and Housekeeping Services	5500	8100	123,170.6
	Rentals/Leases/Repairs&Noncapitalized Improvements	5600	8700	275,297.8
	Transfers of Direct Cost - School Administration	5800	2700	-
	Transfers of Direct Cost - Other General Admin	5800	7200	-
	Professional Consulting Services& Operating Exp	5800	1000	309,168.0
	Professional Consulting Services& Operating Exp	5800	2100	2,482,837.3
	Communications - School Administration	5900	2700	30,484.0
	Communications - Other General Administration	5900	7200	13,064.5
	TOTAL SERVICES AND OTHER OPERATING EXPENSE	3	+	3,443,412.6
6)	Depreciation(please note of new functions due to SACS relation)	equirement	s)	

	Depreciation Expense - Instruction	6900	1000	159,594.95
	Depreciation Expense - Instructional Superv & Admin	6900	2100	-
	TOTAL DEPRECIATION			159,594.95
 7)	Other Outgo (excluding Transfers of Indirect Costs)			
.,	Tuition			
	Tuition for Intruction Under Interdistrict Attendance Agree	7110	9200	
	Tuition, Excess Costs, and/or Deficit Payments	7110	0200	
	Payments to Districts or Charter School	7141	9200	-
	Payments to County Offices	7142	9200	-
	Payments to JPAs	7143	9200	-
	Other Transfers Out			
	All Other Transfers	7281-7283	9200	-
	All Other Transfers Out to All Others	7299	9200	-
	Debt Service			
	Debt Service-Interest	7438	9100	4,003.83
 	TOTAL, OTHER OUTGO (excluding Transfers of Indirect	Costs)		4,003.83
	OTHER OUTGO-TRANSFERS OF INDIRECT COSTS	-		
	Transfers of Indirect Cost	7310		459,098.32
	Transfers of Indirect Cost-Interfund	7350		-
	TOTAL, OTHER OUTGO-TRANSFERS OF INDIRECT COS	TS		459,098.32
 8)	Direct Support/Indirect Costs/All Other Financing Uses(p	lease note of	new function	s due to SACS requirements)
0)	Indirect Cost (oversight fees only)	5800	2700	21,851.15
	Indirect Cost (oversight fees only)	5800	7200	9,364.78
	All Other Financing Uses	7699	9100	-
 тот	AL EXPENSES			7,235,313.68
	CK: DETAILS OF REVENUE = TOTAL REVENUE- SUMMAR			-
 CHE	CK: DETAILS OF EXPESES = TOTAL EXPENSES - SUMMAI	RY; SHOULD	BE ZERO ; OR	-

19601	MONSNR OSCAR ROMERO CHTR MS FI CHARTER SCHOOLS - FUND 62			(0.0
	FY15-16 UNAUDITED ACTUALS - DUE DATE: AUGUST 5, 2016 (FRIDAY)		
	NOTE: PLEASE TAKE NOTE OF NEW RESOURCE CODES AND CODES ADDED TO COMPLY WITH CDE SACS REPORTING R		FUNCTION	
	BALANCE SHEET - FULL ACCRUAL			
				UNAUDITED ACTUALS
	ASSETS	Object Codes	Resource Codes	AS OF 6/30/16
	Cash			
	a) In County Treasury	9110		-
	1) Fair Value Adjustment to Cash in County Treasury	9111		•
	b) In Banks	9120		873,809.3
	c) In Revolving Fund d) with Fiscal Agent	9130		-
	e) collection awaiting deposit	9135 9140		
	Investments	9140		-
	Accounts Receivable	9200		16,422.1
	Due from Grantor Government	9290		432,307.
	Stores	9320		
	Prepaid Expenditures	9330		28,610.
	Other Current Assets	9340		-
	Fixed Assets:			
	a) Land	9410		-
	b) Land Improvements	9420		-
	c) Less - Accumulated Depreciation-Land Improvements	9425		0.
	d) Buildings	9430		3,088.
	e) Less - Accumulated Depreciation-Buildings	9435		(3,088.
	f) Equipment	9440		158,459.
	g) Less - Accumulated Depreciation-Equipment	9445		(98,233.
	h) Work in Progress	9450		1,429,241.
	TOTAL ASSETS			2,840,616.
		0500		148.606
	Accounts Payable Due to Grantor Governments	9500 9590		148,606. 6,493.
	Current Loans	9590		0,493.
	Unearned Revenue	9650		60,326.
	Long-Term Liabilities:			
	Other Postemployment Benefits	9664		-
	Compensated Absences	9665		14,421.
	COPs Payable	9666		-
	Capital Leases Payable	9667		-
	Lease Revenue Bonds Payable	9668		-
	Other General Long-Term Debt	9669		712,995.
	TOTAL LIABILITIES			942,843.
	NET POSITION, June 30			1,897,773.0
		zero)		(0.

						ARRY FORWARD NEXT F
				THIS LINE S	HOULD EQUAL	TO ZERO (GREEN SHAI
S	ГАТЕМ	ENT (OF REVENUES, EXPENSES AND CHANGES IN	NET POSITION		
						UNAUDITED ACTU
				Object	Function	
•	DEV			Codes	Codes	AS OF 6/30/16
Α.	1)		S (SummarySee details below) F Sources	8010-8099		2,864,4
	2)		eral Revenue	8100-8299		519,6
	3)		er State Revenue	8300-8599		590,8
	4)		er Local Revenue	8600-8799		49,1
	5)	тот	AL REVENUES			4,024,1
B.	FYP	ENSE	8			
D.	1)		<u>s</u> ificated Salaries	1000-1999		956,9
	2)		sified Salaries	2000-2999		527,4
	3)		oloyee Benefits	3000-3999		440,6
	4)		ks & Supplies	4000-4999		618,2
	5)		vices and Other Operting Expenses	5000-5999		577,2
	6)	Dep	reciation	6000-6999		19,8
				7100-7299,		
	7)	Oth	er Outgo (excluding Transfers of indirect Costs)	7400-7499		
	8)		er Outgo - Transfers of Indirect Costs	7300-7399		431,5
	9)	тот	AL EXPENSES			3,571,9
C.	EXC	ESS (DEFICIENCY) OF REVENUES OVER EXPENSE	S BEFORE OTHER I	FINANCING SC	0U 452,1
D.	отн	ER FI	NANCING SOURCES/USES			
	1)	Inte	rfund Transfers			
			Fransfers In	8900-8929		
		b) ⁻	Transfers Out	7600-7629		
	2)	0+6	er Sources/Uses			
	2)	- I		0000 0070		
			Sources Jses	8930-8979 7630-7699		
			J363	1030-1099		
	3)	Con	tributions	8980-8999		
	1 4 3	TOT	AL OTHER FINANCING SOURCES/USES			
	4)	101				

F.	NET		ITION			
	1)		ginning Net Position			
		a)	As of June 30,2015 - Unaudited	9791		1,445,619.7
			Audit Adjustments	9793		0.29
		,	Other Restatements	9795		(0.30
		e)	Adjusted Beginning Net Position			1,445,619.7
	2)		ding Net Position, June 30			1,897,773.00
			Components of Ending Net Position			
			Net Investment in Capital Assets	9796		1,489,467.5
		,	Restricted Net Position	9797		8,798.0
_		c)	Unrestricted Net Position	9790		399,507.4
	1					UNAUDITED ACTUALS
	<u> </u>					
				SACS	Resource	
Rev		1	ETAILS)	Object	Codes	AS OF 6/30/16
	1)		FF Sources			
			ncipal Apportionment	0044		
			State Aid	8011	0000	1,786,385.0
			State Aid - Prior Years	8019	0000	(10,300.0 445,770.0
		_	Education Protection Account State Aid (EPA) - CY	8012	1400	445,770.0
			FF Transfers Unrestricted LCFF Transfers - Current Year	8001	0000	
				8091	0000	-
			All Other LCFF Transfer- Current Year	8091 8096	0000	-
			Transfers to Charter Schools in lieu of Property Taxes In Lieu of PropTax - Prior Year	8096	0000	631,981.0 10,619.3
			Property Taxes Transfers	8096	0000	10,019.3
			LCFF/Revenue Limit Transfers - Prior Years	8097	0000	-
				0099	0000	-
		то	TAL LCFF SOURCES			2,864,455.3
	2)	For	deral Revenue			
	2)		Special Ed: IDEA Basic Local Assistance - CY	8181	3310	62,151.1
			Special Ed: IDEA Basic Local Assistance - Prior Years	8181	3310	(12.0
		_	Special Education Discretionary Grants	8182	3310	(12:0
			Child Nutrition Programs			200, 220,
		-	NCLB: T1,Part A Basic Grts Low-Inc & Neglected	8220 8290	5310 3010	296,230.1
			NCLB: T1,Part A Basic Gris Low-Inc & Neglected	8290	3020	145,006.0
		_	NCLB: Title I, Part D, Local Delinquent Programs	8290	3020	-
			Carl D. Perkins Career & Technical Education :Secondar	8290	3550	-
		+	NCLB:TII, Part A, Teacher Quality	8290	4035	- 1,812.0
			NCLB:TII, Part A, Administrator Training	8290	4036	1,012.0
			NCLB:TII, Part D, Enhancing Education Through Technol	8290	4045	-
			NCLB:TII, Part D, Enhancing Education Through Technol	8290	4046	
			NCLB:TIII,Immigrant Education Program	8290	4201	611.0
		_	NCLB:TIII, Limited English Proficient (LEP) Student Progr	8290	4203	7,726.2
			NCLB:TitleV, Part B, Public Charter Schools Grant Progra	8290	4610	
			· · · · · · · · · · · · · · · · · · ·	8290	5640	6,149.5
			Med-Cal Billing Option (Medical Assistance Program)			0,110.0
			Med-Cal Billing Option (Medical Assistance Program) Other Federal Revenues:	8290	5810	-
			Other Federal Revenues:	8290	5810	-
			Other Federal Revenues: Others (please insert description below)	8290	5810	-
			Other Federal Revenues:	8290	5810	-
			Other Federal Revenues: Others (please insert description below)	8290	5810	-
			Other Federal Revenues: Others (please insert description below)	8290	5810	- - - - - -
			Other Federal Revenues: Others (please insert description below)	8290	5810	- - - - - -

		<u> </u>			
		TOTAL FEDERAL REVENUE			519,673.9
					010,010.0
3	3)	OTHER STATE REVENUE			
		Other State Apportionments			
		Special Education Master Plan			
		Special Education AB602 - CY	8311	6500	183,233.8
		Special Education AB602 - Prior Years	8311	6500	3,828.3
		All Special Ed Apportionments-Current Year	8311	6500	-
		Year Round School Incentive	8425	0000	-
		Child Nutrition	8520	5310	25,211.0
		Mandated Costs Reimbursement	8550	0000	163,958.0
		Lottery:Unrestricted (Non Prop 20)	8560	1100	47,898.6
		State Lottery- Instructional Materials-Prop 20	8560	6300	15,814.6
		After School Education and Safety (ASES)	8590	6010	120,070.5
		Charter School Facility Grant	8590	6030	-
		Educator Effectiveness	8590	6264	21,998.0
		Career Technical Education Incentive Grant Program	8590	6387	-
		Quality Education Investment Act	8590	7400	-
		Common Core Standards	8590	7405	-
		All other State Revenues:	8590	7810	8,856.3
		Others (please insert description below)			-
		Prior Year			-
		Prop 1D			8,856.3
					-
					-
					-
		<u> </u>			-
		<u> </u>			-
					-
		<u> </u>			-
					-
		TOTAL OTHER STATE REVENUE			
	1)	TOTAL OTHER STATE REVENUE			590,869.4
4	1)	Other Local Revenues			590,869.4
4	4)	Other Local Revenues Sales	8631	0000	590,869.4
4	4)	Other Local Revenues Sales Sale of Equipment/Supplies	8631	0000	590,869.4
4	4)	Other Local Revenues Sales Sale of Equipment/Supplies Sale of Publications	8632	0000	
4	4)	Other Local Revenues Sales Sale of Equipment/Supplies Sale of Publications Food Service Sales	8632 8634	0000 5310	
	1)	Other Local Revenues Sales Sale of Equipment/Supplies Sale of Publications Food Service Sales Other Sales	8632 8634 8639	0000 5310 0000	-
	4)	Other Local Revenues Sales Sale of Equipment/Supplies Sale of Publications Food Service Sales Other Sales Leases & Rentals	8632 8634 8639 8650	0000 5310 0000 0000	
	1)	Other Local Revenues Sales Sale of Equipment/Supplies Sale of Publications Food Service Sales Other Sales Leases & Rentals Interest	8632 8634 8639 8650 8660	0000 5310 0000 0000 0000	
	1)	Other Local Revenues Sales Sale of Equipment/Supplies Sale of Publications Food Service Sales Other Sales Leases & Rentals Interest Net Increase (Decrease) in the Fair Value of Investments	8632 8634 8639 8650	0000 5310 0000 0000	
	4) 	Other Local Revenues Sales Sale of Equipment/Supplies Sale of Publications Food Service Sales Other Sales Leases & Rentals Interest Net Increase (Decrease) in the Fair Value of Investments Fees and Contracts	8632 8634 8639 8650 8660 8662	0000 5310 0000 0000 0000 0000	
	4) 	Other Local Revenues Sale of Equipment/Supplies Sale of Publications Food Service Sales Other Sales Other Sales Leases & Rentals Interest Net Increase (Decrease) in the Fair Value of Investments Fees and Contracts Child Development Parent Fees	8632 8634 8639 8650 8660 8662 8662	0000 5310 0000 0000 0000 0000	
	t)	Other Local Revenues Sale of Equipment/Supplies Sale of Publications Sale of Publications Food Service Sales Other Sales Other Sales Leases & Rentals Interest Net Increase (Decrease) in the Fair Value of Investments Fees and Contracts Child Development Parent Fees Transportation Fees from Indiviuals	8632 8634 8639 8650 8660 8662 8662 8673 8689	0000 5310 0000 0000 0000 0000 0000 0000	
	4)	Other Local Revenues Sale of Equipment/Supplies Sale of Publications Food Service Sales Other Sales Other Sales Leases & Rentals Interest Net Increase (Decrease) in the Fair Value of Investments Fees and Contracts Child Development Parent Fees Transportation Fees from Indiviuals Interagency Services	8632 8634 8639 8650 8660 8662 8662 8673 8689 8677	0000 5310 0000 0000 0000 0000 0000 0000	
	4)	Other Local Revenues Sales Sale of Equipment/Supplies Sale of Publications Food Service Sales Other Sales Other Sales Leases & Rentals Interest Net Increase (Decrease) in the Fair Value of Investments Fees and Contracts Child Development Parent Fees Transportation Fees from Indiviuals Interagency Services All Other Fees & Contracts	8632 8634 8639 8650 8660 8662 8673 8689 8677 8689	0000 5310 0000 0000 0000 0000 0000 0000	
	4)	Other Local Revenues Sales Sale of Equipment/Supplies Sale of Publications Food Service Sales Other Sales Uther Sales Leases & Rentals Interest Net Increase (Decrease) in the Fair Value of Investments Fees and Contracts Child Development Parent Fees Transportation Fees from Indiviuals Interagency Services All Other Fees & Contracts Other Local Revenues	8632 8634 8639 8650 8660 8662 8662 8673 8689 8677	0000 5310 0000 0000 0000 0000 0000 0000	
	4)	Other Local Revenues Sale of Equipment/Supplies Sale of Publications Food Service Sales Other Sales Other Sales Leases & Rentals Interest Net Increase (Decrease) in the Fair Value of Investments Fees and Contracts Child Development Parent Fees Transportation Fees from Indiviuals Interagency Services All Other Fees & Contracts Other Local Revenues Grants/Donations	8632 8634 8639 8650 8660 8662 8673 8689 8677 8689	0000 5310 0000 0000 0000 0000 0000 0000	
	4) 	Other Local Revenues Sales Sale of Equipment/Supplies Sale of Publications Food Service Sales Other Sales Other Sales Leases & Rentals Interest Net Increase (Decrease) in the Fair Value of Investments Fees and Contracts Child Development Parent Fees Transportation Fees from Indiviuals Interagency Services All Other Fees & Contracts Other Local Revenues Grants/Donations Fund Raising/Others	8632 8634 8639 8650 8660 8662 8673 8689 8677 8689	0000 5310 0000 0000 0000 0000 0000 0000	
	4) 	Other Local Revenues Sales Sale of Equipment/Supplies Sale of Publications Food Service Sales Other Sales Other Sales Leases & Rentals Interest Net Increase (Decrease) in the Fair Value of Investments Fees and Contracts Child Development Parent Fees Transportation Fees from Indiviuals Interagency Services All Other Fees & Contracts Grants/Donations Fund Raising/Others All Other Local	8632 8634 8639 8650 8660 8662 8673 8689 8677 8689	0000 5310 0000 0000 0000 0000 0000 0000	
	4) 	Other Local Revenues Sales Sale of Equipment/Supplies Sale of Publications Food Service Sales Other Sales Other Sales Leases & Rentals Interest Net Increase (Decrease) in the Fair Value of Investments Fees and Contracts Child Development Parent Fees Transportation Fees from Indiviuals Interagency Services All Other Fees & Contracts Other Local Revenues Grants/Donations Fund Raising/Others	8632 8634 8639 8650 8660 8662 8673 8689 8677 8689	0000 5310 0000 0000 0000 0000 0000 0000	
	4)	Other Local Revenues Sales Sale of Equipment/Supplies Sale of Publications Food Service Sales Other Sales Other Sales Leases & Rentals Interest Net Increase (Decrease) in the Fair Value of Investments Fees and Contracts Child Development Parent Fees Transportation Fees from Indiviuals Interagency Services All Other Fees & Contracts Grants/Donations Fund Raising/Others All Other Local	8632 8634 8639 8650 8660 8662 8673 8689 8677 8689	0000 5310 0000 0000 0000 0000 0000 0000	
	4) 	Other Local Revenues Sales Sale of Equipment/Supplies Sale of Publications Food Service Sales Other Sales Other Sales Leases & Rentals Interest Net Increase (Decrease) in the Fair Value of Investments Fees and Contracts Child Development Parent Fees Transportation Fees from Indiviuals Interagency Services All Other Fees & Contracts Grants/Donations Fund Raising/Others All Other Local	8632 8634 8639 8650 8660 8662 8673 8689 8677 8689	0000 5310 0000 0000 0000 0000 0000 0000	
	4) 	Other Local Revenues Sales Sale of Equipment/Supplies Sale of Publications Food Service Sales Other Sales Other Sales Leases & Rentals Interest Net Increase (Decrease) in the Fair Value of Investments Fees and Contracts Child Development Parent Fees Transportation Fees from Indiviuals Interagency Services All Other Fees & Contracts Grants/Donations Fund Raising/Others All Other Local	8632 8634 8639 8650 8660 8662 8673 8689 8677 8689	0000 5310 0000 0000 0000 0000 0000 0000	
	4) 	Other Local Revenues Sales Sale of Equipment/Supplies Sale of Publications Food Service Sales Other Sales Other Sales Leases & Rentals Interest Net Increase (Decrease) in the Fair Value of Investments Fees and Contracts Child Development Parent Fees Transportation Fees from Indiviuals Interagency Services All Other Fees & Contracts Grants/Donations Fund Raising/Others All Other Local	8632 8634 8639 8650 8660 8662 8673 8689 8677 8689	0000 5310 0000 0000 0000 0000 0000 0000	
	<pre>4)</pre>	Other Local Revenues Sales Sale of Equipment/Supplies Sale of Publications Food Service Sales Other Sales Other Sales Leases & Rentals Interest Net Increase (Decrease) in the Fair Value of Investments Fees and Contracts Child Development Parent Fees Transportation Fees from Indiviuals Interagency Services All Other Fees & Contracts Grants/Donations Fund Raising/Others All Other Local	8632 8634 8639 8650 8660 8662 8673 8689 8677 8689	0000 5310 0000 0000 0000 0000 0000 0000	

		Tuition	8710	0000	
		All Other Transfers In	8781-8783	0000	-
			0/01-0/03	0000	-
		Transfers of Apportionments			-
		Special Education SELPA Transfers	0704	0500	44 704 05
		From Districts or Charter Schools	8791	6500	11,764.65
		From County Offices	8792	6500	-
		From JPAs	8793	6500	-
		Other Transfers of Apportionments			
		From Districts or Charter Schools	8791	0000	-
		From County Offices	8792	0000	-
		From JPAs	8793	0000	-
		All Other Transfers in from All Others	8799	0000	-
		TOTAL OTHER LOCAL REVENUE			49,140.76
	TOTA	L REVENUES			4,024,139.51
			l		
Ex	peses	by Sub-object			
					UNAUDITED ACTUALS
			SACS		
			Object	FUNCTION	AS OF 6/30/16
	1)	Certificated Salaries			
	.,	Teachers' Salaries	1100	1000	908,952.00
		Librarians	1200	2420	
		Guidance, Welfare, & Counseling Services	1200	3110	_
		Pupil Support Salaries	1200	3140	
		Supervisors' and Administrators' Salaries	1300	2700	47,966.95
		Other Certificated Salaries	1900	2100	47,900.95
		TOTAL CERTIFICATED SALARIES	1900	2100	056.018.05
					956,918.95
	0)				
	2)	Classified Salaries	0400	4000	454,400,00
		Classified Instructional Salaries	2100	1000	154,186.62
		Classified Supervisors' and Administrators' Salaries	2300	2100	124,793.74
		Clerical, Technical and Office Salaries	2400	2700	168,211.40
		Classified Transportation Salaries	2200	3600	-
		Classified Food Services Salaries	2200	3700	6,588.85
		Classified Maintenance & Operations	2200	8100	-
		Other Classified	2900	2100	73,645.51
		TOTAL CLASSIFIED SALARIES			527,426.12
	3)	Employee Benefits			
		EE Ben - STRS - Certificated			103,376.53
		EE Ben - STRS - Certificated - Instruction	3101	1000	98,194.63
		EE Ben - STRS - Certificated - Instructional Library, Medi		2420	-
		EE Ben - STRS - Certificated - School Administration	3101	2700	5,181.90
		EE Ben - STRS - Certificated - Guidance & Counseling S		3110	-
		EE Ben - STRS - Certificated - Health Services	3101	3140	-
		EE Ben - STRS - Certificated - Other General Admin	3101	2100	-
	\perp $-$				
		EE Ben - STRS - Classified			-
		EE Ben - STRS - Classified - Instruction	3102	1000	-
		EE Ben - STRS - Classified - Instructional Supv and Adn	3102	2100	-
		EE Ben - STRS - Classified - School Administration	3102	2700	-
		EE Ben - STRS - Classified - Pupil Transportation	3102	3600	-
		EE Ben - STRS - Classified - Food Services	3102	3700	-
		EE Ben - STRS - Classified - Plant Maintenance & Opera		8100	-
		EE Ben - STRS - Classified - Other General Admin	3102	2100	
			0102	2100	
		EE Ben - PERS - Certificated		+	
1				1	-
		EE Ben - PERS - Certificated - Instruction	3201	1000	

EE Ben - PERS - Certificated - Instructional Library, Med	3201	2420	-
EE Ben - PERS - Certificated - School Administration	3201	2700	-
EE Ben - PERS - Certificated - Guidance & Counseling \$	3201	3110	-
EE Ben - PERS - Certificated - Health Services	3201	3140	-
EE Ben - PERS - Certificated - Other General Admin	3201	2100	
	0201	2100	
EE Ben - PERS - Classified			-
EE Ben - PERS - Classified - Instruction	3202	1000	-
EE Ben - PERS - Classified - Instructional Supv and Adm	3202	2100	-
EE Ben - PERS - Classified - School Administration	3202	2700	-
EE Ben - PERS - Classified - Pupil Transportation	3202	3600	-
EE Ben - PERS - Classified - Food Services	3202	3700	-
EE Ben - PERS - Classified - Plant Maintenance & Opera	3202	8100	-
EE Ben - PERS - Classified - Other General Administration	3202	2100	-
	0202	2.00	
EE Bon OASDI Bog Cortificated			
EE Ben - OASDI Reg - Certificated	0004	1000	-
EE Ben - OASDI Reg - Certificated - Instruction	3301	1000	-
EE Ben - OASDI Reg - Certificated - Instructional Library,	3301	2420	-
EE Ben - OASDI Reg - Certificated - School Administratic	3301	2700	
EE Ben - OASDI Reg - Certificated - Guidance & Counse	3301	3110	-
EE Ben - OASDI Reg - Certificated - Health Services	3301	3140	-
EE Ben - OASDI Reg - Certificated - Other General Admi	3301	2100	<u> </u>
	2001		
EE Ben - OASDI Reg - Classified		+	32,128.98
	2202	1000	
EE Ben - OASDI Reg - Classified - Instruction	3302	1000	9,392.52
EE Ben - OASDI Reg - Classified - Instructional Supervis	3302	2100	7,602.00
EE Ben - OASDI Reg - Classified - School Administration	3302	2700	10,246.86
EE Ben - OASDI Reg - Classified - Pupil Transportation	3302	3600	-
EE Ben - OASDI Reg - Classified - Food Services	3302	3700	401.37
EE Ben - OASDI Reg - Classified - Plant Maintenance &	3302	8100	-
EE Ben - OASDI Reg - Classified - Other General Admini	3302	2100	4,486.23
EE Ben - OASDI Medicare - Certificated			13,963.89
EE Ben - OASDI Medicare - Certificated - Instruction	3301	1000	13,263.93
			13,203.95
EE Ben - OASDI Medicare - Certificated - Instructional Lil	3301	2420	-
EE Ben - OASDI Medicare - Certificated - School Adminis	3301	2700	699.96
EE Ben - OASDI Medicare - Certificated - Guidance & Co	3301	3110	-
EE Ben - OASDI Medicare - Certificated - Health Services	3301	3140	-
EE Ben - OASDI Medicare - Certificated - Other General	3301	2100	-
EE Ben - OASDI Medicare - Classified			7,696.49
EE Ben - OASDI Medicare - Classified - Instruction	3302	1000	2,249.98
EE Ben - OASDI Medicare - Classified - Instructional Sup	3302	2100	1,821.06
EE Ben - OASDI Medicare - Classified - Instructional Sup EE Ben - OASDI Medicare - Classified - School Administr			
	3302	2700	2,454.63
EE Ben - OASDI Medicare - Classified - Pupil Transporta	3302	3600	-
EE Ben - OASDI Medicare - Classified - Food Services	3302	3700	96.15
EE Ben - OASDI Medicare - Classified - Plant Maintenand	3302	8100	
EE Ben - OASDI Medicare - Classified - Other General A	3302	2100	1,074.68
EE Ben - Retirement in Lieu of OASDI - Cert			
EE Ben - Retirement in Lieu of OASDI - Cert - Instruction	3301	1000	
EE Ben - Retirement in Lieu of OASDI - Cert - Instruction	3301	2420	
EE Ben - Retirement in Lieu of OASDI - Cert - Instruction	3301	2420	
			-
EE Ben - Retirement in Lieu of OASDI - Cert - Guidance	3301	3110	-
EE Ben - Retirement in Lieu of OASDI - Cert - Health Ser	3301	3140	-
EE Ben - Retirement in Lieu of OASDI - Cert - Other Gen	3301	2100	-
EE Ben - Retirement in Lieu of OASDI - Classified			-
EE Ben - Retirement in Lieu of OASDI - Class - Instructio	3302	1000	-
EE Ben - Retirement in Lieu of OASDI - Class - Instructio	3302	2100	<u> </u>
EE Ben - Retirement in Lieu of OASDI - Class - School A	3302	2700	
EE Ben - Retirement in Lieu of OASDI - Class - Pupil Tra	3302	3600	
	0002	0000	-

EE Ben - Retirement in Lieu of OASDI - Class - Food Ser	3302	3700	-
EE Ben - Retirement in Lieu of OASDI - Class - Plant Mai	3302	8100	-
EE Ben - Retirement in Lieu of OASDI - Class - Other Ge	3302	2100	-
	0001		
EE Ben - Health & Welfare Benefits - Certificated			172,309.15
EE Ben - Health & Welfare Benefits - Cert - Instruction	3401	1000	163,671.91
EE Ben - Health & Welfare Benefits - Cert - Instructional	3401	2420	-
EE Ben - Health & Welfare Benefits - Cert - School Admin	3401	2700	8,637.25
EE Ben - Health & Welfare Benefits - Cert - Guidance & (3401	3110	-
EE Ben - Health & Welfare Benefits - Cert - Health Servio	3401	3140	-
EE Ben - Health & Welfare Benefits - Cert - Other Genera	3401	2100	-
EE Ben - Health & Welfare Benefits - Classified			94,971.84
EE Ben - Health & Welfare Benefits - Class - Instruction	3402	1000	27,763.86
EE Ben - Health & Welfare Benefits - Class - Instructiona	3402	2100	22,471.19
EE Ben - Health & Welfare Benefits - Class - School Adm	3402	2700	30,289.26
EE Ben - Health & Welfare Benefits - Class - Pupil Trans	3402	3600	-
EE Ben - Health & Welfare Benefits - Class - Food Servic	3402	3700	1,186.43
EE Ben - Health & Welfare Benefits - Class - Plant Mainte	3402	8100	-
EE Ben - Health & Welfare Benefits - Class - Other Gene	3402	2100	13,261.10
EE Ben - Unemployment Insurance - Certificated			481.60
EE Ben - Unemployment Insurance - Cert - Instruction	3501	1000	457.46
EE Ben - Unemployment Insurance - Cert - Instructional I	3501	2420	-
EE Ben - Unemployment Insurance - Cert - School Admir	3501	2700	24.14
EE Ben - Unemployment Insurance - Cert - Guidance & C	3501	3110	-
EE Ben - Unemployment Insurance - Cert - Health Servic	3501	3140	-
EE Ben - Unemployment Insurance - Cert - Other Genera	3501	2100	-
EE Ben - Unemployment Insurance - Classified			265.45
EE Ben - Unemployment Insurance - Class - Instruction	3502	1000	77.60
EE Ben - Unemployment Insurance - Class - Instructional	3502	2100	62.81
EE Ben - Unemployment Insurance - Class - School Adm	3502	2700	84.66
EE Ben - Unemployment Insurance - Class - Pupil Trans	3502	3600	-
EE Ben - Unemployment Insurance - Class - Food Servic	3502	3700	3.32
EE Ben - Unemployment Insurance - Class - Plant Mainte	3502	8100	-
 EE Ben - Unemployment Insurance - Class - Other Gene	3502	2100	37.06
EE Ben - Workers' Compensation - Certificated			10,781.17
EE Ben - Workers' Compensation - Cert - Instruction	3601	1000	10,240.75
EE Ben - Workers' Compensation - Cert - Instructional Li	3601	2420	-
EE Ben - Workers' Compensation - Cert - School Adminis	3601	2700	540.42
EE Ben - Workers' Compensation - Cert - Guidance & Co	3601	3110	-
EE Ben - Workers' Compensation - Cert - Health Service	3601	3140	-
 EE Ben - Workers' Compensation - Cert - Other General	3601	2100	-
		<u> </u>	
 EE Ben - Workers' Compensation - Classified	0000		5,942.27
 EE Ben - Workers' Compensation - Class - Instruction	3602	1000	1,737.15
 EE Ben - Workers' Compensation - Class - Instructional \$	3602	2100	1,405.99
 EE Ben - Workers' Compensation - Class - School Admir	3602	2700	1,895.16
 EE Ben - Workers' Compensation - Class - Pupil Transpo	3602	3600	-
 EE Ben - Workers' Compensation - Class - Food Service	3602	3700	74.23
 EE Ben - Workers' Compensation - Class - Plant Mainten	3602	8100	-
 EE Ben - Workers' Compensation - Class - Other Genera	3602	2100	829.73
 EE Ben - OPEB, Allocated			-
 EE Ben - OPEB, Allocated - Instruction	3701	1000	-
 EE Ben - OPEB, Allocated - School Administration	3701	2700	-
EE Ben - OPEB, Allocated - Pupil Transportation	3701	3600	-
 EE Ben - OPEB, Allocated - Food Services	3701	3700	-
EE Ben - OPEB, Allocated - Plant Maintenance & Operat	3701	8100	-
EE Ben - OPEB, Allocated - Other General Administration	3701	2100	_

	EE Ben - OPEB, Active Employees			-
	EE Ben - OPEB, Active Emp - Instruction	3702	1000	-
	EE Ben - OPEB, Active Emp - Instructional Supervision a	3702	2100	-
	EE Ben - OPEB, Active Emp - School Administration	3702	2700	-
	EE Ben - OPEB, Active Emp - Pupil Transportation	3702	3600	-
	EE Ben - OPEB, Active Emp - Food Services	3702	3700	-
	EE Ben - OPEB, Active Emp - Plant Maintenance & Oper	3702	8100	-
	EE Ben - OPEB, Active Emp - Other General Administrat	3702	2100	-
	EE Ben - Other Employment Benefits - Certificated			
	EE Ben - Other Employment Benefits - Certificated	3901	1000	-
	EE Ben - Other Emp Benefits - Cert - Instruction	3901	2420	
	EE Ben - Other Emp Benefits - Cert - School Administrati	3901	2700	
	EE Ben - Other Emp Benefits - Cert - Guidance & Counse	3901	3110	
	EE Ben - Other Emp Benefits - Cert - Health Services	3901	3140	-
	EE Ben - Other Emp Benefits - Cert - Other General Adm	3901	2100	-
	EE Ben - Other Employment Benefits - Classified			(1,222.4
	EE Ben - Other Emp Benefits - Class - Instruction	3902	1000	(357.3)
	EE Ben - Other Emp Benefits - Class - Instructional Supe	3902	2100	(289.2
	EE Ben - Other Emp Benefits - Class - School Administra	3902	2700	(389.8
	EE Ben - Other Emp Benefits - Class - Pupil Transportation	3902	3600	-
	EE Ben - Other Emp Benefits - Class - Food Services	3902	3700	(15.2)
	EE Ben - Other Emp Benefits - Class - Plant Maintenance EE Ben - Other Emp Benefits - Class - Other General Adu	3902 3902	8100	- (170.6
	EE Ben - Other Emp Benefits - Class - Other General Ad	3902	2100	(170.0
	TOTAL EMPLOYEE BENEFITS			440,694.9
4)	Books & Supplies			
	Approved Textbooks and Core Curricula Materials	4100	1000	1,069.6
	Books and Other Reference Materials	4200	1000	4,757.7
	Materials and Supplies	4300	1000	41,840.02
	Noncapitalized Equipment	4400	1000	97,703.3
	Other Supplies	4300	2700	27,699.3
	Pupil Transportation	4300	3600	156,223.3
		4700	3700	288,972.0
	TOTAL BOOKS AND SUPPLIES			618,265.5
WIT	TE: PLEASE TAKE NOTE OF EXPENSE FUNCTION CODES A H CDE SACS REPORTING REQUIREMENTS REGARDING EX HE APPROPRIATE FUNCTION CODES Services and Other Operating Expenses			
-/	Personal Services- School Administration	5800	2700	41,058.6
	Personal Services- Other Gen Administration	5800	7200	17,596.5
	Travel and Conference - School Administration	5200	2700	12,678.4
	Travel and Conference - Other Gen Administration	5200	7200	5,433.6
	Due and Memberships - School Admininstration	5300	2700	15,023.2
	Due and Memberships - Other Gen Administratin	5300	7200	6,438.5
	Insurance-School Administration	5400	2700	14,504.7
	Insurance - Other General Administration	5400	7200	6,216.3
	Operation and Housekeeping Services	5500	8100	32,111.0
	Rentals/Leases/Repairs&Noncapitalized Improvements	5600	8700	135,141.0
	Transfers of Direct Cost - School Administration	5800	2700	-
	Transfers of Direct Cost - Other General Admin	5800	7200	-
	Professional Consulting Services& Operating Exp	5800	1000	167,074.4
	Professional Consulting Services& Operating Exp Communications - School Administration	5800	2100	83,445.9
	Communications - School Administration Communications - Other General Administration	5900 5900	2700 7200	28,390.5 12,167.3
	TOTAL SERVICES AND OTHER OPERATING EXPENSE		1200	12,167.3 577,280.5
				511,200.5
6)	Depreciation(please note of new functions due to SACS r	equirement	s)	

	Depreciation Expense - Instruction	6900	1000	19,876.55
	Depreciation Expense - Instructional Superv & Admin	6900	2100	-
	TOTAL DEPRECIATION			19,876.55
7)	Other Outgo (excluding Transfers of Indirect Costs)			
	Tuition			
	Tuition for Intruction Under Interdistrict Attendance Agree	7110	9200	-
	Tuition, Excess Costs, and/or Deficit Payments			
	Payments to Districts or Charter School	7141	9200	-
	Payments to County Offices	7142	9200	-
	Payments to JPAs	7143	9200	-
	Other Transfers Out			
	All Other Transfers	7281-7283	9200	-
	All Other Transfers Out to All Others	7299	9200	-
	Debt Service			
	Debt Service-Interest	7438	9100	-
	TOTAL, OTHER OUTGO (excluding Transfers of Indirect	Costs)		-
	OTHER OUTGO-TRANSFERS OF INDIRECT COSTS			
	Transfers of Indirect Cost	7310		402,882.21
	Transfers of Indirect Cost-Interfund	7350		-
	TOTAL, OTHER OUTGO-TRANSFERS OF INDIRECT COS	TS		402,882.21
8)	Direct Support/Indirect Costs/All Other Financing Uses(p	lease note of	f new functio	ons due to SACS requirements)
	Indirect Cost (oversight fees only)	5800	2700	20,048.95
	Indirect Cost (oversight fees only)	5800	7200	8,592.41
	All Other Financing Uses	7699	9100	-
 тот	AL EXPENSES			3,571,986.21
	CK: DETAILS OF REVENUE = TOTAL REVENUE- SUMMAR			-
 CHE	CK: DETAILS OF EXPESES = TOTAL EXPENSES - SUMMA	RY; SHOULD	BE ZERO ; C	DR \$ -

Coversheet

Recommendation to Approve Education Protection Act Spending Plan for 2016-2017 School Year

Section:V. ITEMS SCHEDULED FOR ACTIONItem:C. Recommendation to Approve Education Protection Act Spending Planfor 2016-2017 School YearVotePurpose:VoteSubmitted by:YPICS Board Resolution EPA 2016no4.pdf

Board Resolution # 2016-4



RESOLUTION REGARDING THE EDUCATION PROTECTION ACCOUNT

WHEREAS, the voters approved Proposition 30 on November 6, 2012;

WHEREAS, Proposition 30 added Article XIII, Section 36 to the California Constitution effectiveNovember 7,2012;

WHEREAS, the provisions of Article XIII, Section 36(e) create in the state General Fund an Education Protection Account to receive and disburse the revenues derived from the incremental increases in taxes imposed by Article XIII, Section 36(f);

WHEREAS, before June 30th of each year, the Director of Finance shall estimate the total amount of additional revenues, less refunds that will be derived from the incremental increases in tax rates made pursuant to Article XIII, Section 36(I) that will be available for transfer into the Education Protection Account during the next fiscal year;

WHEREAS, if the sum determined by the State Controller is positive, the State Controller shall transfer the amount calculated into the Education Protection Account within ten days preceding the end of the fiscal year;

WHEREAS, all monies in the Education Protection Account are hereby continuously appropriated for the support of school districts, county offices of education, charter schools and community college districts;

WHEREAS, monies deposited in the Education Protection Account shall not be used to pay any costs incurred by the Legislature, the Governor or any agency of state government;

WHEREAS, a community college district, county office of education, school district, or charter school shall have the sole authority to determine how the monies received from the Education Protection Account are spent in the school or schools within its jurisdiction;

WHEREAS, the governing board of the district shall make the spending determinations with respect to monies received from the Education Protection Account in open session of a public meeting of the governing board;

WHEREAS, the monies received from the Education Protection Account shall not be used for salaries or benefits for administrators or any other administrative cost;

WHEREAS, each community college district, county office of education, school district and charter school shall annually publish on its Internet website an accounting of how much money was received from the Education Protection Account and how that money was spent;

WHEREAS, the annual independent financial and compliance audit required of community college districts, county offices of education, school districts and charter schools shall ascertain and verify whether the funds provided from the Education Protection Account have been properly disbursed and expended as required by Article XIII, Section 36 of the California Constitution;

WHEREAS, expenses incurred by community college districts, county offices of education, school districts and charter schools to comply with the additional audit requirements of Article XIII, Section 36 may be paid with funding from the Education Protection Act and shall not be considered administrative costs for purposes of Article XIII, Section 36.

NOW, THEREFORE, IT IS BEREBY RESOLVED:

1. The monies received from the Education Protection Account shall be spent as required by Article XIII, Section 36 and the spending determinations on how the money will be spent shall be made in open session of a public meeting of the governing board of the YPI Charter Schools;

DATED: June 29, 2016

Board President- Eugene Straub

Board Secretary- Sandra Mendoza