





OCTOBER Agenda



01. Enrollment 02.
Instructional
Materials

03.Academic Programs & Educational Services

04.Community

05.CSO Updates

06.
Uniform
Complaint Process

ENROLLMENT





Enrollment Update from Principal Lake View Charter School

Current Enrollment County by County/Gradelevel as of 10/11/21

Grade	Butte	Colusa	Glenn	Lake	Mendocino	Tehama	Totals
TK	14	0	0	2	2	1	19
KN	37	1	1	4	9	10	62
1	42	0	1	6	20	8	77
2	35	1	3	3	17	12	71
3	39	0	3	3	12	5	62
4	34	1	2	0	15	12	64
5	39	0	1	2	12	4	58
6	34	1	1	2	8	3	49
7	26	0	3	4	8	4	45
8	21	1	1	3	9	4	39
9	15	0	0	4	3	1	23
10	13	0	0	4	4	3	24
11	9	2	0	1	2	2	16
12	7	0	0	0	1	1	9
Curent Total	365	7	16	38	122	70	618






ADVENTURE ACADEMY Updates

Session 1 included five classes.

All classes were offered virtually and held twice a week. Classes featured during the first session included:

- Your Delightful Decimals (5th/6th)
- Write Your World (5th/6th)
- Eat Your History (5th/6th)
- Explore Your Constitution (7th/8th)
- Think About It (3rd/4th)

Session 1	Number of Students
Clarksville	29
Feather River	46
Lakeview	7
Winship	5
Total	87



ADVENTURE ACADEMY Updates

Session 2 includes 19 classes

Classes were offered both virtually and in person as we introduced our new Field Academy

Increased grade level spans and had classes for students in TK - 8th grades.

Session 2	Number of Students
Clarksville	60
Feather River	114
Lakeview	43
Winship	14
Total	231





ADVENTURE ACADEMY

Session 2 started Monday!

Wonderful Classes Offered by our HSTs!

Batty About Bats

Write Your World

Intro to German

Eat Your History

Fun with Fractions

Creepy Creatures

What's the Point?

Fun & Fabulous Fall

Balancing Your Budget

Bridge to Middle

School Writing

Pet Zoology

Think About It

Sight Words (F)





JHVA Updates

Courses for the fall session of Junior High Virtual Academy (JHVA) include 7th & 8th Grade Language Arts and Math, Physical Science, Life Science, and Study Skills.

	Number of Students
Clarksville	56
Feather River	80
Lakeview	27
Winship	9
Total	172



HSVA Enrollment

Total Number of Classes Ordered

Clarksville Charter School

Feather River Charter School

Lake View Charter School

Monarch River Academy

Winship Community School

Yosemite Valley Charter School

241

502

39

272

633



Honor Society News!

SEQUOIA GROVE SCHOOLS Induction Ceremony 10/11



National Jr. Honor Society

- 10 returning members
- Inducted 11 new members



National Honor Society

- 4 returning members
- Inducted 9 new members

Thank you, Advisors!

Danielle Baumunk & Sara Infante
ALSO REPRESENTING
CLARKSVILLE CHARTER SCHOOL

April Winn LAKE VIEW CHARTER SCHOOL

Audra Koopmans FEATHER RIVER
CHARTER SCHOOL



SPECIAL EDUCATION

The special education department has been supporting a record number of special education students as well as special education assessments this school year. Everyone is doing an incredible job supporting our students and keeping all of our charter schools within compliance

SPED Students

432
330
50
29
344
19

Current Special Education Assessments 80
Current 504 Assessments 19
Total Completed Assessments 13

STUDENT SUPPORT

- Our academic intervention team offers live Tier 1 interventions to support Mathematics, an area of need identified by the charter wide 2020-2021 STAR assessments.
- The intervention team also offers Tier 2 interventions for more focused and intensive support. During our first cycle the team focused on Mathematics. For cycle 2 and beyond our team is supporting: Reading, Writing, and Mathematics in response to student need and schoolwide data.

Tier 1 Cycle 1	Tier 2 Cycle 1	Tier 1 Cycle 2 Sign Ups	Tier 2 Cycle 2 Sign-Ups
36 students	19 Students	28 Students	39 Students





- Our School Counselor is offering a tiered approach to Social Emotional Learning.
- Students have signed up for Tier 1 SEL programming through Ever-Fi and Centervention.
- There are also offerings for Tier 2 (small group counseling/SEL courses) and Tier 3 (1:1 counseling).

Tier 1 SEL Programs	Group Counseling	1:1 Counseling	
9 Students	16 Students	3 Students	

SST Process	504 Meetings Held		
27 Students	12 Students		





CLUBS Here is a sampling of the clubs currently available to our students:



Sequoia Grove Clubs Session 2

Click Here to review our Club Guidelines

CHOK HOLD					
Monday	Tuesday	Wednesday	Thursday	Friday	
Oct 18 Soccer Club 10:00 - 10:45 - Elk Grove Marvel Fan Club 1:30 - 2:15 - Virtual Board Game Club 2:00 - 2:45 - El Dorado Hills	Oct 19 ♦ Go With the Floga 10:00 - 10:45 am - Lincoln ♠ Art Club 11:30 - 12:15 pm -Virtual ▶ Tag Club 2:00 - 2:45 pm - El Dorado Hills	Oct 20 Fall Drawing Club 10:00 - 10:45 am - Virtual Life Science Club 2:00 - 3:00 - Orangevale	Oct 21 Auburn Hiking Club 9:30 - 10:30 am - Auburn Let's Make Paper Airplanes 9:30 - 10:15 am - Virtual	Oct 22 Butte County Hiking Club 9:00 - 10:00 am - Chico Harry Potter Club 1:00 - 1:45 pm - Virtual Dungeons & Dragons 1:30 - 2:15pm - Virtual	
Oct 25 Soccer Club 10:00 - 10:45 - Elk Grove Marvel Fan Club 1:30 - 2:15 - Virtual Board Game Club 2:00 - 2:45 - El Dorado Hills	Oct 26 ♦ Go With the Floga 10:00 - 10:45 am - Lincoln ♠ Art Club 11:30 - 12:15 pm -Virtual ★ Tag Club 2:00 - 2:45 pm - El Dorado Hills	Oct 27 Fall Drawing Club 10:00 - 10:45 am - Virtual Life Science Club 2:00 - 3:00 - Orangevale	Oct 28 Auburn Hiking Club 9:30 - 10:30 am - Auburn Let's Make Paper Airplanes 9:30 - 10:15 am - Virtual	Oct 29 Butte County Hiking Club 9:00 - 10:00 am - Chico Harry Potter Club 1:00 - 1:45 pm - Virtual Dungeons & Dragons 1:30 - 2:15pm - Virtual	





Getting out and about....



We have park days happening every week in all areas!

FIELD TRIPS - watch for our new field trip ordering system coming soon!

Sequoia Grove Charter Alliance Fall Update 2021



Hopes and dreams...

2018 - Conversations about independence from a CMO

"Family of schools" "Choice" "Independence"

2020 - The CSO concept

An independent service organization directed by the schools through a membership driven Board.



Off to the Races... Spring 2021

Accomplishments...

Formation of the legal entity

Board formation

Staff hiring

Systems development

Develop tech services and begin roll out of platforms, services, hardware

Securing facilities

... before actually existing!

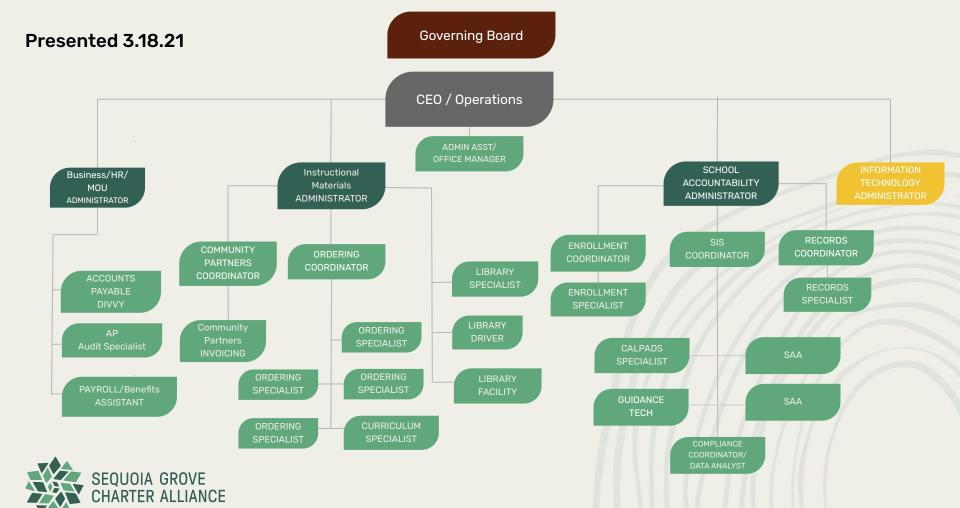
Our theme for Spring 2021... building relationships.



What we provide...

- Enrollment
- Records
- Accountability & Compliance
- Tech Services
- Procurement (ordering)
- Mobile Lending Library
- Field Trips/Events support
- Community Partners (vendors)
- Business Services
- HR
- Insurance
- Facilities





This Fall...key accomplishments!

Enrollment

- Getting families to the door....
- A fair and open process

MA Review

- All 4000 MA's in a 30 day window... kinda.
- ...and it all came down to September 16

Records

- Inbound / Outbound = 20-30 minutes
- Out: ~400 In: ~1400

Facilities Open and available for Teachers!

Sequoia North, Sequoia South, Clarksville Lending Library

3 conference rooms

Several Collaborative working spaces

2 Lg Training rooms/spaces Audio and video studios

12 "Hoteling" spaces



Finances

Budget vs. Actuals Analysis

	Actual	Budget	\$ Remaining	% Remaining
Revenue				
Shared Services Agreement	\$ 932,008	\$ 3,655,590	\$ 2,723,582	74.5 %
Miscellaneous Revenue	\$ 1,004	\$ 1,004	\$ O	0 %
Total Revenue	\$ 933,012	\$ 3,656,594	\$ 2,723,582	74.5 %
Expenditures				
Employee Salaries	\$ 411,502	\$ 2,109,912	\$ 1,698,410	80 %
Taxes & Benefits	\$ 144,970	\$ 571,182	\$ 426,212	75 %
General Office Expenses	\$ 187,615	\$ 232,870	\$ 45,255	20 %
Conferences & PD	\$ 581	\$ 20,000	\$ 19,419	97 %
Vehicles & Fleet	\$ 74	\$ 15,260	\$ 15,186	99 %
Facility Costs	\$ 70,189	\$ 258,966	\$ 188,777	73%
Consulting Services	\$ 37,056	\$ 135,900	\$ 98,844	73 %
IT Support	\$ 95,500	\$ 293,500	\$ 198,000	67%
Community Engagement	\$1,000	\$ 17,000	\$ 16,000	95%
Total Expenses	\$ 949,072	\$ 3,654,590	\$ 2,705,518	74%
Net Revenue	\$ -16,060	\$ 2,004		



Sequoia Grove Charter Alliance - Budget Comparison

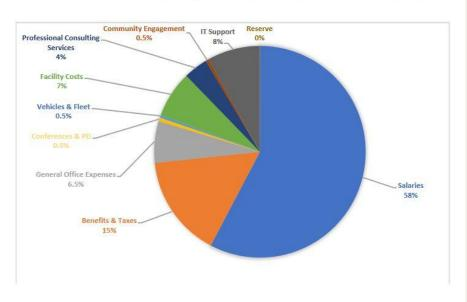
7-1-2021 Projection

<u>Total Revenues:</u> \$3,728,038 <u>Total Expenditures:</u> \$3,611,360

Community Engagement 2% Professional Consulting Services 4% Facility Costs 7% Vehicles & Fleet 0.5% Conferences & PD 0.5% General Office Expenses 4% Benefits & Taxes 19%

10-1-2021 Projection

<u>Total Revenues:</u> \$3,656,590 <u>Total Expenditures:</u> \$3,654,590



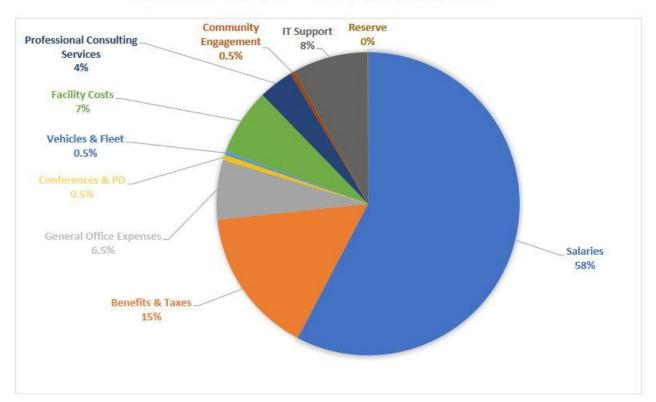
Delta

- Increased Tech costs: 2800 students increased to 4300 = +\$7,000/ mo
- Decreased income due to slower enrollment: \$6,000/mo
- Startup tech costs: Additional staff and increased equipment costs = +\$35,000
- Liability Insurance: +\$10,000



Sequoia Grove Charter Alliance - Budget Breakdown 10-1-2021

Total Revenues: \$3,656,594 Total Expenditures: \$3,654,590





What's next?

- Evaluating our current support levels for year 1
- Professional Development / Cross-training of CSO staff
- Exploring efficiencies for future years
- Expanding technology capacity automation
- Ensuring appropriate staffing to meet the school's needs in future years



Thank you for your support!





FOLLOW UP ON COMPLAINT PROCESS

Two types of complaints....

1.Charter School Complaint form on School's Websites

California Education Code (EC) Section 47605(d)(4) allows a parent or guardian to submit a complaint to the charter school authorizer when a charter school discourages a pupil's enrollment, requires records before enrollment, or encourages a pupil to disenroll.

Please identify the basis for this complaint below, with specific facts, which support your complaint Basis of complaint (check all that apply):

- Pupil was discouraged from enrolling or seeking to enroll in the charter school.
- Records were requested to be submitted to the charter school before enrollment.
- Pupil was encouraged to disenroll from the charter school or transfer to another school.

Complaint is filed with the authorizer of the charter school listed on the preceding page electronically or in hard copy.



UNIFORM COMPLAINT PROCESS

2. Uniform Complaint Procedure found under Community Relations on School Website covers specific categories as the charter school complies with applicable federal and state laws and regulations.

Examples under the UCP include, but are **not limited to**:

- Complaints alleging unlawful discrimination, harassment, intimidation or bullying against any
 protected group on the basis of the actual or perceived characteristics of age, ancestry, color, mental
 disability, physical disability, ethnic group identification
- Complaints alleging a violation of state or federal law or regulation governing the following programs: •
 Accommodations for Pregnant, Parenting or Lactating Students; Adult Education; Career Technical
 and Technical Education; Career Technical and Technical Training; Child Care and Development
 Programs;
- Complaints alleging that a student enrolled in a public school was required to pay a pupil fee for participation in an educational activity
- Complaints alleging noncompliance with the requirements governing the Local Control Funding Formula ("LCFF") or LCAP under Education Code sections 47606.5 and 47607.3, as applicable

The complaint shall be presented to the compliance officer or designee who shall maintain a log of complaints received. UCP Process will be followed, including an investigation.



We truly appreciate your support of our schools!